VERIFICATION UNDER OATH REGARDING ACCURACY OF REPORT

(NOTE: THIS VERIFICATION SHALL BE COMPLETED BY EITHER THE CHIEF EXECUTIVE OFFICER, A SENIOR LEVEL FINANCIAL OFFICER, OR THE RESPONSIBLE ACCOUNTING OFFICER.)

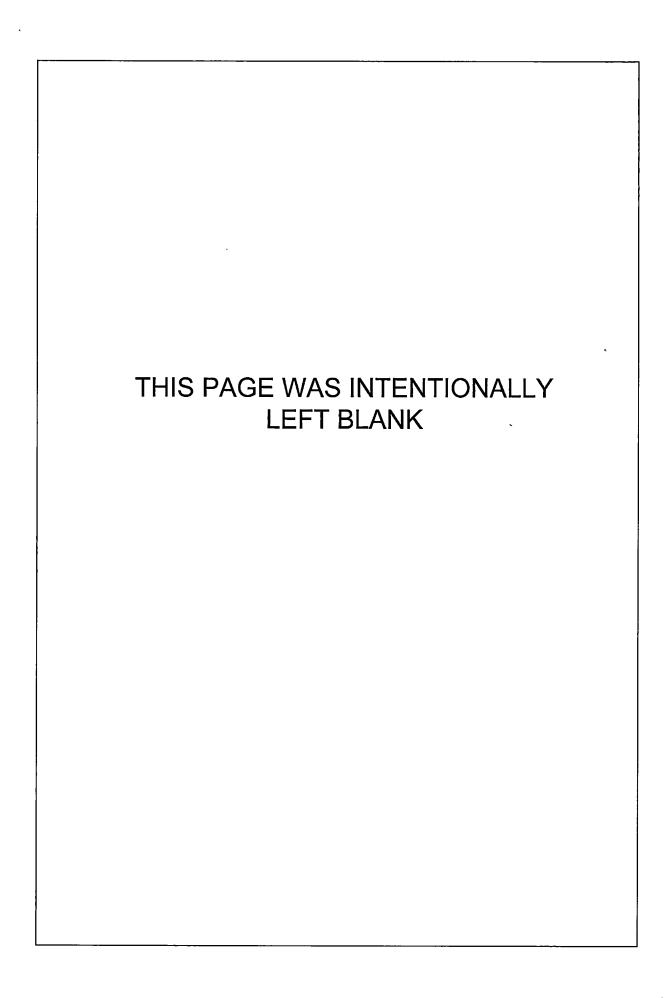
I, <u>Cynthia S. Lee</u>, state and attest that the attached <u>FERC Form 1 for the year 2023</u> Report is filed on behalf of <u>Duke Energy Carolinas</u>, <u>LLC</u>. as required by the North Carolina Utilities Commission; that I have reviewed said Report and, in the exercise of due diligence, have made reasonable inquiry into the accuracy of the information provided therein; and that, to the best of my knowledge, information, and belief, all of the information contained therein is accurate and true, no material information or fact has been knowingly omitted or misstated therein, and all of the information contained in said Report has been prepared and presented in accordance with all applicable North Carolina General Statutes, Commission Rules, and Commission Orders.

Signature of Person Making Verification

Vice President, Chief Accounting Officer, and Controller

Job Title

Date



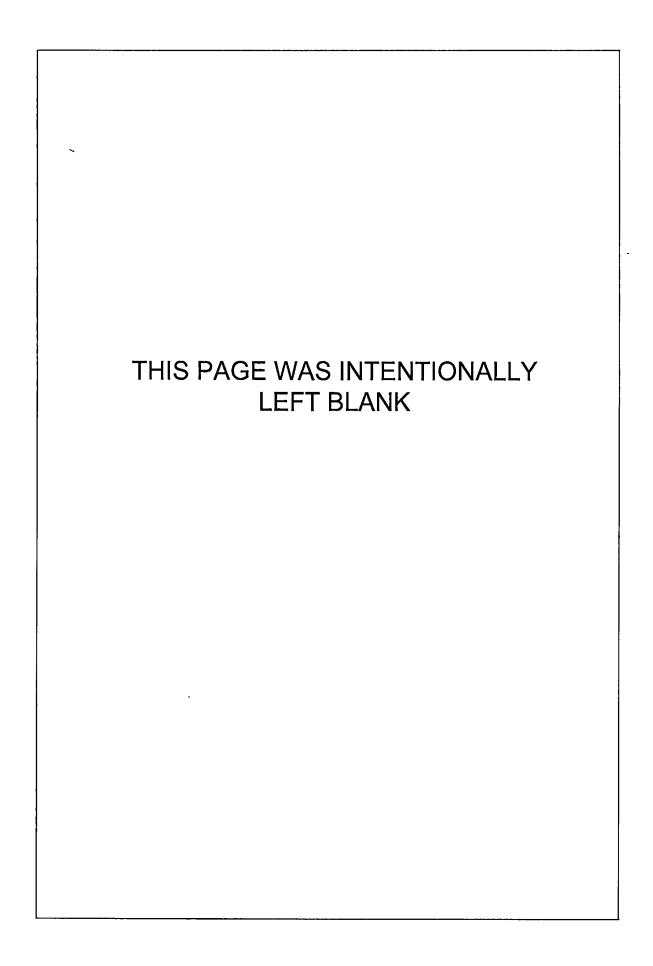


DUKE ENERGY CAROLINAS, LLC

Supplemental Pages

(SEPA, NC & SC Allocation Pages, CIAC, and NCUC Pages)

For the year ended December 31, 2023



DUKE ENERGY CAROLINAS, LLC POWER WHEELED TO SOUTHEASTERN POWER ADMINISTRATION PREFERENCE CUSTOMERS 2023 SUMMARY

NORTH CAROLINA

Total Municipalities Total Cooperatives	4,460,000 0
Total Power Wheeled to SEPA Preference Customers in North Carolina	4,460,000
SOUTH CAROLINA	
Total Municipalities Total Cooperatives	526,000 0
Total Power Wheeled to SEPA Preference Customers in South Carolina	526,000
TOTAL COMPANY	
Total System Power Wheeled to SEPA Preference Customers SEPA Received - Not Yet Declared	4,986,000 0
Total SEPA Energy Received (Delivered to Duke)	4,986,000

DUKE ENERGY CAROLINAS, LLC POWER WHEELED TO SOUTHEASTERN POWER ADMINISTRATION PREFERENCE CUSTOMERS NORTH CAROLINA

	DEL.	•	
MUNICIPALITIES	NO.	LOCATION	KWH
Town of Bostic	1	Bostic, NC	0
City of Gastonia	2	Gastonia, NC	0
City of Gastonia	5	Gastonia, NC	0
City of Gastonia	6	Gastonia, NC	0
City of Gastonia	7	Gastonia, NC	0
City of Gastonia City of Gastonia	9 10	Gastonia, NC	0 0
City of Gastonia	11	 Gastonia, NC Gastonia, NC 	0
Gastonia City Del 14	14	Gastonia, NC	0
Gastonia City Del 16 Rankin Lake	16	Gastonia, NC	Ö
City of Gastonia	12	Gastonia, NC	0
Gastonia City Del 15 Redbud	15	Gastonia, NC	0
City of Cherryville	1	Cherryville, NC	0
City of Shelby	8	Shelby, NC	0
City of Shelby	9	Shelby, NC	0
City of Shelby Shelby City Del 11	10 11	Shelby, NC	0
Town of Granite Falls	2	Shelby, NC Granite Falls, NC	0
City of Newton	2	Newton, NC	0
Newton City Del 3 Jacobs Fork	3	Newton, NC	Ö
City of Statesville	1	Statesville, NC	. 0
City of Statesville	2	Statesville, NC	0
City of Statesville	3	Statesville, NC	0
Statesville City Del 4A	4	Statesville, NC	0
Statesville City Del 4B	5	Statesville, NC	0
City of Lincolnton	1	Lincolnton, NC	0
Town of Maiden Maiden City Del 3A	2 3	Maiden, NC	0
Maiden City Del 3B	4	Maiden, NC Maiden, NC	0
Statesville City Del 5	6	Maiden, NC	0
City of Drexel	i	Drexel, NC	ŏ
City of Morganton	1	Morganton, NC	Ō
City of Morganton	3	Morganton, NC	0
City of Morganton	4	Morganton, NC	0
City of Morganton	5	Morganton, NC	0
Morganton City Del 6 Huntersville City Del 2A	6 7	Morganton, NC	0
Huntersville City Del 2B	8	Huntersville, NC Huntersville, NC	0
Albemarle City Del 1	1	Albemarie, NC	0
Albemarie City Del 2	i	Albemarle, NC	0
Town of Pineville	i	Pineville, NC	0
Pineville City Del 2A	2	Pineville, NC	ō
Pineville City Del 2B	3	Pineville, NC	0
City of Monroe	3	Monroe, NC	0
ASHCRAFT AVE RET BK 2	4	Monroe, NC	0
Monroe City Del 4	5	Monroe, NC	0
Cornelius City Del 1A Cornelius City Del 1B Retail	1 2	Cornelius, NC	0
Town of Huntersville	1	Cornelius, NC Huntersville, NC	0
Town of Landis	i	Landis, NC	0
Town of Landis	ż	Landis, NC	Ö
High Point City Del 1	1	High Point, NC	0
High Point City Del 3A	2	High Point, NC	0
High Point City Del 3B	3	High Point, NC	0
High Point City Del 4	4	High Point, NC	0
Lexington City Del 2	2 1	Lexington, NC	0
Lexington City Del 1 High Point City Del 5	5	Lexington, NC High Point, NC	0
City of Concord	1	Concord, NC	1,125,688
City of Concord	2	Concord, NC	1,267,669
Town of Dallas	2	Dallas, NC	387,943
Town of Forest City	1	Forest City, NC	0
Town of Forest City	2	Forest City, NC	268,153
Town of Forest City	3	Forest City, NC	545,274
City of Kings Mountain City of Kings Mountain	2 3	Kings Mountain, NC Kings Mountain, NC	0 865,375
-	J	rangs wouttain, NO	
Total NC Municipalities			4,460,102

POWER WHEELED TO SEPA PREFERENCE CUSTOMERS NORTH CAROLINA - MUNICIPALITIES 2023

Delivery			Delivery point	Del. point ratio					Adjusted
Point code (Catawba)	Delivery point city	Del.	description (leastion)	(Allocation factor	City ratio (Allocation	Allocation per	1/1 1/1 1/1 - 1/1 1/1	Rounding	KWH
(Catawba)	Delivery Doint City	<u>No.</u>	(location)	per delivery point)	factor per customer)	del, point per city	KHW allocation	adjustments	allocation
330200100	Town of Bostic	1	Bostic, NC	1.0000000000	0.00000000000	0.000000000	0.000		0
400800900	City of Gastonia	2	Gastonia, NC	0.0517897900	0.000000000000	0.000000000	0.000		0
400804400 400804900	City of Gastonia	5	Gastonia, NC	0.0387471400	0.00000000000	0.000000000	0.000		0
400805300	City of Gastonia City of Gastonia	6 7	Gastonia, NC Gastonia, NC	0.1746953500 0.1141469900	0.00000000000	0.000000000	0.000		0
400806600	City of Gastonia	9	Gastonia, NC	0.1475628300	0.0000000000000	0.000000000	0.000 0.000		0
400806800	City of Gastonia	10	Gastonia, NC	0.1654607800	0.00000000000	0.000000000	0.000		0
400808000	City of Gastonia	11	Gastonia, NC	0.1573686200	0.000000000000	0.000000000	0.000		ŏ
400808010	Gastonia City Del 14	14	Gastonia, NC	0.0000000000	0.000000000000	0.000000000	0.000		0
400808020	Gastonia City Del 16 Rankin Lake	16	Gastonia, NC	0.0000000000	0.000000000000	0.000000000	0.000		0
400808300 400809210	City of Gastonia	12 15	Gastonia, NC	0.1502285000	0.000000000000	0.000000000	0.000		0
420400410	Gastonia City Del 15 Redbud City of Cherryville	15	Gastonia, NC Cherryville, NC	0.000000000	0.00000000000	0.000000000	0.000 0.000		0
421603200	City of Shelby	8	Shelby, NC	0.1442580600	0.000000000000	0.000000000	0.000		Ö
421603800	City of Shelby	9	Shelby, NC	0.1138064500	0.000000000000	0,000000000	0.000		ŏ
421603810	City of Shelby	10	Shelby, NC	0.7419354900	0.000000000000	0.000000000	0.000		Ö
422900310	Shelby City Del 11	11	Shelby, NC	0.0000000000	0.000000000000	0.000000000	0.000		0
500400420	Town of Granite Falls	2	Granite Falls, NC	1.0000000000	0.000000000000	0,000000000	0.000		0
501400810 501400820	City of Newton Newton City Del 3 Jacobs Fork	2	Newton, NC Newton, NC	1.0000000000	0.00000000000	0.000000000	0.000		0
510201010	City of Statesville	1	Statesville, NC	1.0000000000 0.3197055100	0.00000000000	0.000000000	0.000 0.000		0
510201400	City of Statesville	ż	Statesville, NC	0.3853383500	0.000000000000	0.000000000	0.000		0
510201900	City of Statesville	3	Statesville, NC	0.2949561400	0.00000000000	0.000000000	0.000		Ö
510201930	Statesville City Del 4A	4	Statesville, NC	0.000000000	0.00000000000	0.000000000	0.000		ŏ
510201940	Statesville City Del 4B	5	Statesville, NC	0.0000000000	0.000000000000	0.000000000	0.000		0
511100610	City of Lincolnton	1	Lincolnton, NC	1.0000000000	0.000000000000	0.000000000	0.000		0
511300510	Town of Maiden	2	Maiden, NC	1.0000000000	0.00000000000	0.000000000	0.000		0
511301940 511301950	Maiden City Del 3A Maiden City Del 3B	3 4	Maiden, NC Maiden, NC	0.000000000	0.00000000000	0.000000000	0.000 0.000		0
511301960	Statesville City Del 5	6	Maiden, NC	0.0000000000	0.000000000000	0.000000000	0.000		0
520101100	City of Drexel	1	Drexel, NC	1.0000000000	0.000000000000	0.000000000	0.000		ŏ
520401200	City of Morganton	1	Morganton, NC	0.3317978600	0.00000000000	0.000000000	0.000		Ö
520401220	City of Morganton	3	Morganton, NC	0.3196043900	0.000000000000	0.000000000	0.000		0
520401310	City of Morganton	4	Morganton, NC	0.1933342400	0.000000000000	0.000000000	0.000		0
520401320	City of Morganton	5	Morganton, NC	0.1552635100	0.000000000000	0.000000000	0.000		0
520401330 601000180	Morganton City Del 6 Huntersville City Del 2A	6 7	Morganton, NC Huntersville, NC	0.000000000	0.00000000000	0,000000000	0.000 0.000		0
601000190	Huntersville City Del 2B	8	Huntersville, NC	0.0000000000	0.000000000000	0.000000000	0.000		0
610100700	Albemarle City Del 1	1	Albemarle, NC	0.0000000000	0.000000000000	0.000000000	0.000		Ö
610100710	Albemarie City Del 2	1	Albemarle, NC	0.000000000	0.000000000000	0,000000000	0.000		Ō
620900220	Town of Pineville	1	Pineville, NC	1.0000000000	0.000000000000	0.000000000	0.000		0
620900240	Pineville City Del 2A	2	Pineville, NC	0.0000000000	0.00000000000	0.000000000	0.000		0
620900270 622000200	Pineville City Del 2B City of Monroe	3 3	Pineville, NC Monroe, NC	0.0000000000	0.000000000000	0.000000000	0.000		0
622000200	ASHCRAFT AVE RET BK 2	3	Monroe, NC	0.000000000	0.00000000000	0.000000000	0,000 0,000		0
622000300	Monroe City Del 4	5	Monroe, NC	0.000000000	0.000000000000	0.000000000	0.000		0
630300150	Cornelius City Del 1A	1	Cornelius, NC	0.0000000000	0.00000000000	0.000000000	0.000		ŏ
630300160	Cornelius City Del 1B Retail	2	Cornelius, NC	0.0000000000	0.000000000000	0.000000000	0.000		Ō
630400100	Town of Huntersville	1	Huntersville, NC	1.0000000000	0.000000000000	0.000000000	0.000		0
640300100	Town of Landis	1	Landis, NC	0.7520775600	0.000000000000	0.000000000	0.000		0
640300110 810401100	Town of Landis High Point City Del 1	2 1	Landis, NC High Point, NC	0.2479224400 0.0000000000	0.00000000000	0.000000000	0.000 0.000		0
810401150	High Point City Del 3A	2	High Point, NC	0.000000000	0.000000000000	0.000000000	0.000		0
810401160	High Point City Del 3B	3	High Point, NC	0.0000000000	0.00000000000	0.000000000	0.000		ő
810401180	High Point City Del 4	4	High Point, NC	0.000000000	0.000000000000	0.000000000	0.000		ō
810700510	Lexington City Del 2	2	Lexington, NC	0.0000000000	0.000000000000	0.000000000	0.000		0
810700520	Lexington City Del 1	1	Lexington, NC	0.0000000000	0.000000000000	0 000000000	0.000		0
811500920	High Point City Del 5	5	High Point, NC	0.0000000000	0.000000000000	0.000000000	0.000		0
SCH 10A	City of Concord	1	Concord, NC	0.4703384539	0.480015369000	0.225769686	1,125,687,657		1,125,688
1	City of Concord Town of Dalias	2 2	Concord, NC Dallas, NC	0.5296615462 1.00000000000	0.077806464000	0.254245683 0.077806464	1,267,668.973 387,943,030		1,267,669
	Town of Forest City	1	Forest City, NC	0.000000000	0.077000404000	0.077806464	387,943,030 0.000		387,943
	Town of Forest City	2	Forest City, NC	0.3296582139	0.163142103000	0.053781134	268,152.736		268,153
	Town of Forest City	3	Forest City, NC	0.6703417861	0.100172100000	0.109360969	545,273.790		545,274
	City of Kings Mountain	2	Kings Mountain, NC			0.00000000	0.000		0.5,2,4
4	City of Kings Mountain	3	Kings Mountain, NO		0.173560957000	0.173560957	865,374.932		865,375
	Total NC Municipalities				0.894524893	0.894524893	4,460,101,116		4,460,102

DUKE ENERGY CAROLINAS, LLC POWER WHEELED TO SOUTHEASTERN POWER ADMINISTRATION PREFERENCE CUSTOMERS NORTH CAROLINA

COOPERATIVES	DEL. NO.	LOCATION	KWH
EnergyUnited EMC Del 42 Gilead	42	Gilead, NC	0
Rutherford EMC	16	Columbus, NC	Ō
Haywood EMC	1	Quebec, NC	0
Haywood EMC	2	Rosman, NC	0
Haywood EMC Haywood EMC Del 9 Cherryfield	3 9	Connestee, NC Cherryfield, NC	0 0
Rutherford EMC	7	Mills Springs, NC	0
Rutherford EMC	13	Gastonia, NC	ŏ
Rutherford EMC	15	Gastonia, NC	0
Rutherford EMC	22	Gastonia, NC	0
Rutherford EMC Rutherford EMC	17 5	Stanley, NC	0
Rutherford EMC	1	Hardins, NC Cherryville, NC	0
Rutherford EMC	14	Cherryville, NC	ŏ
Rutherford EMC	18	Waco, NC	0
Rutherford EMC	3	Fallston, NC	0
Rutherford EMC	8	Kings Mountain, NC	0
Rutherford EMC Blue Ridge EMC	12 5	Toluca, NC	0
Blue Ridge EMC	2	Dudley Shoals, NC Granite Falls, NC	0
EnergyUnited EMC	12	Hickory, NC	Ö
Blue Ridge EMC	3	Lenoir, NC	Ō
Blue Ridge EMC Del 8 Saw Mills	8	Saw Mills, NC	0
EnergyUnited EMC	4	Statesville, NC	0
EnergyUnited EMC Del 13 Charles EnergyUnited EMC	13 23	Charles, NC	0
EnergyUnited EMC	11	Belmont, NC Vashti, NC	0
EnergyUnited EMC	10	Taylorsville, NC	ŏ
EnergyUnited EMC	5	Sherrills Ford, NC	0
EnergyUnited EMC Del 24 East Denver	24	Denver, NC	0
EnergyUnited EMC	3	Mooresville, NC	0
Rutherford EMC Del 19 South Lincolnton Rutherford EMC Del 20 Startown Rd	19 20	Lincolnton Maiden, NC	0
Rutherford EMC Del 25 Timken	25	Maiden, NC	0
EnergyUnited EMC	18	Hinkle, NC	ŏ
UNION GROVE 12KV	1	Union Grove, NC	Ō
EnergyUnited EMC Del 43A Millersville	43	Millersville, NC	0
EnergyUnited EMC Del 44 Bethesda	44	Bethesda, NC	0
Rutherford EMC Rutherford EMC Del 23 Thermal City	9 23	Marion, NC Thermal City, NC	0
Rutherford EMC	11	Sevier, NC	0
Rutherford EMC	10	Morganton, NC	Ö
Rutherford EMC Del 21 Marion	21	Marion, NC	0
Rutherford EMC Del 24 Morganton 100 kV	21	Morganton, NC	0
EnergyUnited EMC Del 19 Stanley Pee Dee EMC Del 3 Norwood	19 3	Stanley, NC Norwood, NC	0 0
Union EMC Del 10 Richfield	10	Richfield, NC	ŏ
Union EMC Del 4 Misenheimer	4	Misenheimer, NC	0
Union EMC	7	Stanfield, NC	0
Union EMC Union EMC	11 5	Mint Hill, NC Matthews, NC	0
Union EMC Del 15 Matthews	15	Matthews, NC	0
Union EMC Del 13 Monroe Main 100 kV	13	Monroe, NC	ŏ
Union EMC Delivery 14 - Locust	14	Locust, NC	0
Pee Dee EMC	1 2	Marshville, NC	0
Pee Dee EMC Union EMC	1	Marshville, NC Monroe, NC	0 0
Union EMC Del 12 New Salem	12	New Salem, NC	ŏ
Union EMC	8	Monroe, NC	0
Pee Dee EMC	5	Olive Branch, NC	0
Union EMC Del 9 Weddington EnergyUnited EMC	9 7	Weddington, NC Davidson, NC	0 0
EnergyUnited EMC Del 20A Bethel	20	Bethel, NC	Ö
EnergyUnited EMC	26	Northcross, NC	Ö
EnergyUnited EMC Del 20B Bethel	21	Bethel, NC	0
EnergyUnited EMC Del 1 Huntersville	1	Huntersville, NC	0
EnergyUnited EMC Del 6A Hambrights EnergyUnited EMC	6 6B	Hambrights, NC Huntersville, NC	0
EnergyUnited EMC	2	Lowesville, NC	ő
EnergyUnited EMC Del 25 Concord	25	Concord, NC	0
Union EMC Del 2 Mt Pleasant	2	Mt Pleasant, NC	0
EnergyUnited EMC Del 14 Mocksville 44 kV	14	Mocksville, NC	0

DUKE ENERGY CAROLINAS, LLC POWER WHEELED TO SOUTHEASTERN POWER ADMINISTRATION PREFERENCE CUSTOMERS NORTH CAROLINA

COOPERATIVES	DEL. NO.	LOCATION	кwн
EnergyUnited EMC Del 17 Davie	17	Davie, NC	0
EnergyUnited EMC Del 21 Mocksville 100 kV	21	Mocksville, NC	0
EnergyUnited EMC Del 22 Barber Junction	22	Barber Junction, NC	0
EnergyUnited EMC Del 34 South Wainut Cove	34	Walnut Cove, NC	0
EnergyUnited EMC Del 38 Triad	38	Triad, NC	0
EnergyUnited EMC Del 39 Walkertown	39	Walkertown, NC	0
EnergyUnited EMC Del 40 Huffman Creek	40	Huffman Creek, NC	0
Energy United BTM	40	numan Creek, NC	0
EnergyUnited EMC Del 33 Belews Creek	33	Belews Creek, NC	0
Surry-Yadkin EMC Del 1 Dobson	1	Dobson, NC	0
Surry-Yadkin EMC Del 2 Elkin	2	Elkin, NC	0
Blue Ridge EMC Del 6A North Wilkesboro	6	N Wilksboro, NC	0
Blue Ridge EMC Del 6B North Wilkesboro	7	N Wilksboro, NC	-
Surry-Yadkin EMC Del 3 Rockford	3	•	0
Surry-Yadkin EMC Del 4 Ronda	4	Rockford, NC Ronda, NC	0
Surry-Yadkin EMC Del 5 Pilot Mtn	5	Pilot Mtn. NC	0
EnergyUnited EMC	16	• • • • • • • • • • • • • • • • • • • •	
EnergyUnited EMC Del 15 Call	15	Boomer Delivery, NC Call, NC	0
Surry-Yadkin EMC Del 6 Collinstown	6	Collinstown, NC	0
Surry-Yadkin EMC Del 7 Fairview	8	Fairview, NC	0
Surry-Yadkin EMC Del 8 North Elkin	9	Elkin, NC	0
Surry-Yadkin EMC Del 8B Ret	9	EIRIN, NO	0
EnergyUnited EMC Del 36 Hartman	36	Hartman, NC	. 0
EnergyUnited EMC Del 37 Meadows	37	Meadows, NC	0
EnergyUnited EMC Del 30 Pine Hall	30	Pine Hall, NC	0
EnergyUnited EMC Del 29 Madison	29	Madison, NC	0
EnergyUnited EMC Del 31 Stoneville	31	Stoneville, NC	0
EnergyUnited EMC Del 27 Healing Springs	27	Healing Springs, NC	0
EnergyUnited EMC Del 41 Badin	41	Badin, NC	0
EnergyUnited EMC Del 28 Lexington	28	Lexington, NC	0
EnergyUnited EMC Del 35 Tyro	35	Tyro, NC	ő
EnergyUnited EMC Del 32 Thomasville	32	Thomasville, NC	0
Piedmont EMC Del 4 Buckhorn	4	Buckhorn, NC	ŏ
Piedmont EMC Del 6 Camp Springs	6	Camp Springs, NC	0
Pledmont EMC Del 7 Eno	7	Eno. NC	Ö
Piedmont EMC Del 8 East Williardsville	8	Williardsville, NC	Ö
Wake EMC Del 1 Rogers Store	1	Wake Forest, NC	Ö
Haywood EMC Del 6 Otto 66 kV	6	Haywood, NC	ő
Haywood EMC Del 5 Otto 12 kV	5	Haywood, NC	ō
Haywood EMC Del 4 Cashiers	4	Haywood, NC	Ö
Haywood EMC Del 7 Sapphire	7	Haywood, NC	ő
Piedmont EMC Del 9 West Hillsborough	9	Hilsborough, NC	Ö
Wake EMC Del 2 Butner	2	Butner, NC	ŏ
Haywood EMC Del 8 Bear Lake	8	Bear Lake, NC	Ö
,	Ū	Down Land, 110	
Total NC Cooperatives			0

POWER WHEELED TO SEPA PREFERENCE CUSTOMERS NORTH CAROLINA - COOPERATIVES 2023

Delivery				Del. point ratio				
Point code	D-H	Del.	Delivery point	(Allocation factor	City ratio (Allocation		IZI BAZ -U	Rounding Adjusted KWH
(Catawba)	Delivery point city	<u>No.</u>	description (location)	per delivery point)	factor per customer)	point per city	KHW allocation	adjustments allocation
020400450	EnergyUnited EMC Del 42 Gilead	42	Gilead, NC	0.0000000000	0.000000000000	0.000000000	0.000	0
210300200	Rutherford EMC	16	Columbus, NC	0.0222633500	0.00000000000	0.000000000	0.000	ō
210800120	Haywood EMC	1	Quebec, NC	0.7033639100	0.000000000000	0.000000000	0.000	0
210800300	Haywood EMC	2	Rosman, NC	0.2278287500	0.000000000000	0.000000000	0.000	0
211700100	Haywood EMC	3	Connestee, NC	0.0688073400	0.000000000000	0.000000000	0.000	0
211700500	Haywood EMC Del 9 Cherryfield	9 7	Cherryfield, NC	0.0000000000	0.00000000000	0.000000000	0.000	0
330600100 400807800	Rutherford EMC Rutherford EMC	13	Mills Springs, NC Gastonia, NC	0.1357110800 0.0316846100	0.00000000000	0.000000000	0.000	0
400808110	Rutherford EMC	15	Gastonia, NC	0.0213660800	0.000000000000	0.000000000	0.000	0
400808120	Rutherford EMC	22	Gastonia, NC	0.0411619600	0.00000000000	0.000000000	0.000	ŏ
400808400	Rutherford EMC	17	Stanley, NC	0.0299461600	0.000000000000	0.00000000	0.000	ō
401000200	Rutherford EMC	5	Hardins, NC	0.2044638900	0.00000000000	0.000000000	0.000	0
420400900	Rutherford EMC	1	Cherryville, NC	0.0182817400	0.000000000000	0.000000000	0.000	_ 0
420401300	Rutherford EMC	14	Cherryville, NC	0.0460408300	0.00000000000	0.000000000	0.000	" 0
420401500 420700100	Rutherford EMC Rutherford EMC	18 3	Waco, NC Fallston, NC	0.0234410000 0.0234970800	0.00000000000	0.000000000	0.000	0
421102700	Rutherford EMC	8	Kings Mountain, NC	0.0352736700	0.00000000000	0.00000000	0.000	0
421401300	Rutherford EMC	12	Toluca, NC	0.0749775700	0.000000000000	0.000000000	0.000	ő
500300300	Blue Ridge EMC	5	Dudley Shoals, NC	0.1575354800	0.00000000000	0.000000000	0.000	ŏ
500400200	Blue Ridge EMC	2	Granite Falls, NC	0.4199748500	0.00000000000	0.000000000	0.000	0
500501400	EnergyUnited EMC	12	Hickory, NC	0.0503924600	0.000000000000	0.000000000	0.000	0
501000100	Blue Ridge EMC	3	Lenoir, NC	0.4224896700	0.000000000000	0.000000000	0.000	0
501000210 510200300	Blue Ridge EMC Del 8 Saw Mills	8	Saw Mills, NC	0.0000000000	0.00000000000	0.000000000	0.000	0
510200300	EnergyUnited EMC Del 13 Charles	4 13	Statesville, NC Charles, NC	0.0624803800 0.00000000000	0.00000000000	0.000000000	0.000	0
510202100	EnergyUnited EMC	23	Belmont, NC	0.1789638900	0.00000000000	0.000000000	0.000 0.000	0
510400100	EnergyUnited EMC	11	Vashti, NC	0.0569858700	0.00000000000	0.000000000	0.000	ŏ
510400200	EnergyUnited EMC	10	Taylorsville, NC	0.0855573000	0,00000000000	0.000000000	0.000	ō
511100100	EnergyUnited EMC	5	Sherrills Ford, NC	0.0459968600	0.00000000000	0.000000000	0.000	Ō
511101820	EnergyUnited EMC Del 24 East Denver	24	Denver, NC	0.0000000000	0.000000000000	0.000000000	0.000	0
511300100	EnergyUnited EMC	3	Mooresville, NC	0.0365777100	0.000000000000	0.000000000	0.000	0
511300810 511300820	Rutherford EMC Del 19 South Lincolnton Rutherford EMC Del 20 Startown Rd	19	Lincolnton	0.0000000000	0.000000000000	0.000000000	0.000	0
511300830	Rutherford EMC Del 25 Timken	20 25	Maiden, NC Maiden, NC	0.0000000000	0.00000000000	0.000000000	0.000	0
511301920	EnergyUnited EMC	18	Hinkle, NC	0.1416797600	0.00000000000	0.000000000	0.000	0
511301930	UNION GROVE 12KV	1	Union Grove, NC	0.000000000	0.00000000000	0.00000000	0.000	ŏ
511302100	EnergyUnited EMC Del 43A Millersville	43	Millersville, NC	0.000000000	0.000000000000	0.000000000	0.000	ō
511302140	EnergyUnited EMC Del 44 Bethesda	44	Bethesda, NC	0.0000000000	0.000000000000	0.000000000	0.000	0
520100300	Rutherford EMC	9	Marion, NC	0.0208613700	0.00000000000	0.000000000	0.000	0
520100320	Rutherford EMC Del 23 Thermal City	23	Thermal City, NC	0.0000000000	0.00000000000	0.000000000	0.000	0
520200200 520400200	Rutherford EMC Rutherford EMC	11 10	Sevier, NC	0.0912965500	0.000000000000	0.00000000	0.000	0
520400300	Rutherford EMC Del 21 Marion	21	Morganton, NC Marion, NC	0.1797330600	0.00000000000	0.000000000	0.000	0
520402140	Rutherford EMC Del 24 Morganton 100 kV	21	Morganton, NC	0.0000000000	0.000000000000	0.000000000	0.000	0
601200210	EnergyUnited EMC Del 19 Stanley	19	Stanley, NC	0.0000000000	0.00000000000	0.000000000	0.000	ŏ
610300210	Pee Dee EMC Del 3 Norwood	3	Norwood, NC	0.000000000	0.000000000000	0.000000000	0.000	0
610700200	Union EMC Del 10 Richfield	10	Richfield, NC	0.000000000	0.000000000000	0.000000000	0.000	ō
610900100	Union EMC Del 4 Misenheimer	4	Misenheimer, NC	0.0000000000	0.000000000000	0.00000000	0.000	0
610900200	Union EMC	7	Stanfield, NC	0.1724624100	0.000000000000	0.00000000	0.000	0
620107120 621200200	Union EMC	11	Mint Hill, NC	0.0822368400	0.00000000000	0.000000000	0.000	0
621200200	Union EMC Union EMC Del 15 Matthews	5 15	Matthews, NC Matthews, NC	0.3144971800	0.000000000000	0.00000000	0.000	0
622000090	Union EMC Del 13 Monroe Main 100 kV	13	Monroe, NC	0.0000000000	0.00000000000	0.00000000	0.000	0
622000110	Union EMC Delivery 14 - Locust	14	Locust, NC	0.0000000000	0.00000000000	0.000000000	0.000	ő
622000500	Pee Dee EMC	1	Marshville, NC	0.2352941100	0.00000000000	0,000000000	0.000	ō
622000510	Pee Dee EMC	2	Marshville, NC	0.3986928100	0.00000000000	0.000000000	0.000	0
622000900	Union EMC	1	Monroe, NC	0.2175751900	0.00000000000	0.000000000	0.000	0
622001020	Union EMC Del 12 New Salem	12	New Salem, NC	0.0000000000	0,000000000000	0,000000000	0.000	0
622001200 622001600	Union EMC Pee Dee EMC	8 5	Monroe, NC Olive Branch, NC	0.2132283800 0.3660130800	0.00000000000	0.000000000	0.000	0 0
623100210	Union EMC Del 9 Weddington	9	Weddington, NC	0.0000000000	0.00000000000	0.000000000	0.000	0
630100900	EnergyUnited EMC	7	Davidson, NC	0.0697802200	0.000000000000	0.000000000	0.000	o o
630300110	EnergyUnited EMC Del 20A Bethel	20	Bethel, NC	0.0000000000	0.000000000000	0.000000000	0.000	Ō
630300120	EnergyUnited EMC	26	Northcross, NC	0.1031397200	0.000000000000	0.000000000	0.000	0
630300130	EnergyUnited EMC Del 20B Bethel	21	Bethel, NC	0.0000000000	0.000000000000	0.000000000	0.000	0
630300700	EnergyUnited EMC Del 1 Huntersville	1	Huntersville, NC	0.0000000000	0.000000000000	0.000000000	0.000	0
630400410 630400420	EnergyUnited EMC Del 6A Hambrights EnergyUnited EMC	6 6B	Hambrights, NC Huntersville, NC	0.0000000000 0.0477237000	0.00000000000	0.00000000	0.000	0 0
631100100	EnergyUnited EMC	2	Lowesville, NC	0.1102825700	0.0000000000000	0.000000000	0.000	Ö
640102150	EnergyUnited EMC Del 25 Concord	25	Concord, NC	0.000000000	0.000000000000	0.000000000	0.000	Õ
640400300	Union EMC Del 2 Mt Pleasant	2	Mt Pleasant, NC	0.0000000000	0.000000000000	0.000000000	0.000	Ö
650200400	EnergyUnited EMC Del 14 Mocksville 44 kV	14	Mocksville, NC	0.0000000000	0.000000000000	0.000000000	0.000	0
650200500	EnergyUnited EMC Del 17 Davie	17	Davie, NC	0.000000000	0.00000000000	0.000000000	0.000	0
650200510 650600110	EnergyUnited EMC Del 21 Mocksville 100 kV EnergyUnited EMC Del 22 Barber Junction	21 22	Mocksville, NC Barber Junction, NC	0.0000000000	0.00000000000	0.000000000	0.000	0
700500110	EnergyUnited EMC Del 34 South Walnut Cove	34	Walnut Cove, NC	0.000000000	0.00000000000000	0.00000000	0.000	0 0
700601000	EnergyUnited EMC Del 38 Triad	38	Triad, NC	0.0000000000	0.000000000000	0.00000000	0.000	o o
700601120	EnergyUnited EMC Del 39 Walkertown	39	Walkertown, NC	0.0000000000	0.000000000000	0.00000000	0.000	ŏ
700601130	EnergyUnited EMC Del 40 Huffman Creek	40	Huffman Creek, NC	0.000000000	0.000000000000	0.000000000	0.000	0
700603240	Energy United BTM		Delever 6 1 115	0.0000000000	0.000000000000	0.000000000	0.000	0
700900100 710100100	EnergyUnited EMC Del 33 Belews Creek Surry-Yadkin EMC Del 1 Dobson	33	Belews Creek, NC	0.0000000000	0.00000000000	0.000000000	0.000	0
710200200	Surry-Yadkin EMC Del 1 Dobson Surry-Yadkin EMC Del 2 Elkin	1 2	Dobson, NC Elkin, NC	0.0000000000	0.00000000000	0.00000000	0.000 0.000	0
710400110	Blue Ridge EMC Del 6A North Wilkesboro	6	N Wilksboro, NC	0.0000000000	0.00000000000	0.00000000	0.000	0
710400620	Blue Ridge EMC Del 6B North Wilkesboro	7	N Wilksboro, NC	0.000000000	0.00000000000	0.00000000	0.000	ŏ
710600100	Surry-Yadkin EMC Del 3 Rockford	3	Rockford, NC	0.0000000000	0.000000000000	0.000000000	0.000	0
710700100	Surry-Yadkin EMC Del 4 Ronda	4	Ronda, NC	0.000000000	0.00000000000	0.000000000	0.000	0

POWER WHEELED TO SEPA PREFERENCE CUSTOMERS NORTH CAROLINA - COOPERATIVES 2023

Delivery				Del. point ratio					
Point code		Del.	Delivery point	(Allocation factor	City ratio (Allocation	Allocation per del.		Rounding A	djusted KWH
(Catawba)	Delivery point city	No.	description (location)	per delivery point)	factor per customer)	point per city	KHW allocation	adjustments	allocation
710800200	Come Vadida FAIO Dal F Dilat Atta	_	D2-144-140						
711300100	Surry-Yadkin EMC Del 5 Pilot Mtn	5	Pilot Mtn, NC	0.0000000000	0.00000000000	0.000000000	0.000		0
	EnergyUnited EMC	16	Boomer Delivery, NC	0.0104395600	0.000000000000	0.000000000	0.000		0
711400100	EnergyUnited EMC Del 15 Call	15	Call, NC	0.0000000000	0.000000000000	0.000000000	0.000		0
711500440	Surry-Yadkin EMC Del 6 Collinstown	6	Collinstown, NC	0.0000000000	0.000000000000	0.000000000	0.000		0
711500450	Surry-Yadkin EMC Del 7 Fairview	8	Fairview, NC	0.0000000000	0.000000000000	0.000000000	0.000		0
711500460	Surry-Yadkin EMC Del 8 North Elkin	9	Elkin, NC	0.0000000000	0.000000000000	0.000000000	0.000		0
711500470	Surry-Yadkin EMC Del 8B Ret	9		0.0000000000	0.000000000000	0.000000000	0.000		0
720000200	EnergyUnited EMC Del 36 Hartman	36	Hartman, NC	0.0000000000	0.000000000000	0.000000000	0.000		0
720000300	EnergyUnited EMC Del 37 Meadows	37	Meadows, NC	0.0000000000	0.000000000000	0.000000000	0.000		0
720000700	EnergyUnited EMC Del 30 Pine Hall	30	Pine Hall, NC	0.0000000000	0.000000000000	0.000000000	0.000		0
720000900	EnergyUnited EMC Del 29 Madison	29	Madison, NC	0.0000000000	0.000000000000	0.000000000	0.000		Ō
720002500	EnergyUnited EMC Del 31 Stoneville	31	Stoneville, NC	0.0000000000	0.000000000000	0.000000000	0.000		0
810300100	EnergyUnited EMC Del 27 Healing Springs	27	Healing Springs, NC	0.0000000000	0.000000000000	0,000000000	0.000		. 0
810300110	EnergyUnited EMC Del 41 Badin	41	Badin, NC	0.0000000000	0.000000000000	0,000000000	0.000		ō
810701200	EnergyUnited EMC Del 28 Lexington	28	Lexington, NC	0.0000000000	0.000000000000	0.000000000	0.000		ō
810701610	EnergyUnited EMC Del 35 Tyro	35	Tyro, NC	0.0000000000	0.000000000000	0.000000000	0.000		ň
811501100	EnergyUnited EMC Del 32 Thomasville	32	Thomasville, NC	0.0000000000	0.000000000000	0.000000000	0.000		ň
821500100	Piedmont EMC Del 4 Buckhorn	4	Buckhorn, NC	0.0000000000	0.000000000000	0.000000000	0.000		ň
822300100	Pledmont EMC Del 6 Camp Springs	6	Camp Springs, NC	0.0000000000	0.000000000000	0.000000000	0.000		ň
830401210	Piedmont EMC Del 7 Eno	7	Eno, NC	0.0000000000	0.00000000000	0.000000000	0.000		ŏ
830401220	Piedmont EMC Del 8 East Williardsville	8	Williardsville, NC	0.0000000000	0.00000000000	0.000000000	0.000		ň
830402500	Wake EMC Del 1 Rogers Store	1	Wake Forest, NC	0.000000000	0.000000000000	0.000000000	0.000		ŏ
900000100	Havwood EMC Del 6 Otto 66 kV	6	Haywood, NC	0.0000000000	0.00000000000	0.000000000	0.000		ň
900000110	Haywood EMC Del 5 Otto 12 kV	5	Haywood, NC	0.0000000000	0.00000000000	0.000000000	0.000		ŏ
900000120	Haywood EMC Del 4 Cashiers	4	Haywood, NC	0.0000000000	0.00000000000	0.000000000	0.000		ŏ
900000130	Haywood EMC Del 7 Sapphire	7	Haywood, NC	0.0000000000	0.00000000000	0.000000000	0.000		ŏ
910401230	Pledmont EMC Del 9 West Hillsborough	9	Hilsborough, NC	0.0000000000	0.00000000000	0.000000000	0.000		ŏ
910402510	Wake EMC Del 2 Butner	2	Butner, NC	0.0000000000	0.00000000000	0.000000000	0.000		0
990100900	Haywood EMC Del 8 Bear Lake	8	Bear Lake, NC	0.0000000000	0.000000000000	0.000000000	0.000		ŏ
	,	•	200. 20, 110	2.233300000	0.000000000	5.55555555	0.000		U
Total North Care	olina Cooperatives				0.000000000	0.000000000	0.000	-	0
					3.30000000	4.20000000	0.000		

DUKE ENERGY CAROLINAS, LLC POWER WHEELED TO SOUTHEASTERN POWER ADMINISTRATION PREFERENCE CUSTOMERS **SOUTH CAROLINA**

MUNICIPALITIES	DEL. NO.	LOCATION	KWH
City of Abbeville	1	Abbeville, SC	_
City of Westminster	1	Westminster, SC	_
City of Easley	i	Easley, SC	
City of Easley	3	Easley, SC	-
City of Easley	4	Easley, SC	-
Easley City Del 5	5	Easley, SC Easley, SC	-
Easley City Del 3	4		-
City of Greer 2A	2A	Easley, SC	-
Greer City Del 3A	2A 3	Greer, SC	-
		Greer, SC	-
Greer City Del 3B	4 2D	Greer, SC	-
City of Greer 2B	2B	Greer, SC	-
Greer City Del 4A	4	Greer, SC	=
Greer City Del 4B	5	Greer, SC	-
Greer City Del 6	6	Greer, SC	-
Greer City Del 5A	7	Greer, SC	
Greer City Del 5B	8	Greer, SC	
Gaffney City Del 1A	1	Gaffney, SC	-
Gaffney City Del 1B	3	Gaffney, SC	-
City of Gaffney #2	2	Gaffney, SC	-
City of Newberry	3	Newberry, SC	-
City of Newberry	4	Newberry, SC	-
City of Clinton	1	Clinton, SC	-
Clinton City Del 2	2	Clinton, SC	-
City of Newberry	2	Newberry, SC	-
Newberry (new)	2	Newberry, SC	-
City of Laurens	1	Laurens, SC	_
Laurens City Del 4A	4	Laurens, SC	-
Laurens City Del 4B	5	Laurens, SC	-
Union City DEL 01	1	Laurens, SC	-
Union City DEL 04	4	Laurens, SC	-
Union City DEL 06	6	Laurens, SC	-
City of Rock Hill	1	Rock Hill, SC	-
City of Rock Hill	3	Rock Hill, SC	-
City of Rock Hill	4	Rock Hill, SC	-
Rock Hill City Del 5	5	Rock Hill, SC	-
Rock Hill City Del 6	6	Rock Hill, SC	-
Rock Hill City 7	7	Rock Hill, SC	-
Town of Prosperity	1	Prosperity, SC	440,767
Town of Due West	1	Due West, SC	85,131
City of Union	1	Duke-Union-PMPA	
Total SC Municipalities			525,898

POWER WHEELED TO SEPA PREFERENCE CUSTOMERS SOUTH CAROLINA - MUNICIPALITIES 2023

Delivery Point code (Catawba)	Delivery point city	Del. <u>No.</u>	Delivery point description (location)	Del. point ratio (Allocation factor per delivery point)	City ratio (Allocation factor per customer)	Allocation per del.	KHW allocation	Rounding adjustments	Adjusted KWH allocation
-		_				gentler out	Tarry amounting	<u>adjustinents</u>	<u>anocatori</u>
110700600	City of Abbeville	1	Abbeville, SC	1.00000000000	0.000000000000	0.000000000000	0.000		0
122700300	City of Westminster	1	Westminster, SC	1.00000000000	0.00000000000	0.000000000000	0.000		ō
200600500	City of Easley	1	Easley, SC	0.28970850684	0.000000000000	0.000000000000	0.000		ō
200600520	City of Easley	3	Easley, SC	0.41035098156	0.000000000000	0.000000000000	0.000		Ō
200600530	City of Easley	4	Easley, SC	0.29994051160	0.000000000000	0.000000000000	0.000		Ō
200600540	Easley City Del 5	5	Easley, SC	0.0000000000	0.000000000000	0.000000000000	0.000		Ö
200600550	Easley City Del 4B	4	Easley, SC	0.00000000000	0.000000000000	0.00000000000	0.000		0
220900410	City of Greer 2A	2A	Greer, SC	0.60814306602	0.000000000000	0.000000000000	0.000		0
220900420	Greer City Del 3A	3	Greer, SC	0.00000000000	0.000000000000	0.000000000000	0.000		0
220900430	Greer City Del 3B	4	Greer, SC	0.00000000000	0.000000000000	0.000000000000	0.000		0
220900470	City of Greer 2B	2B	Greer, SC	0.39185693398	0.000000000000	0.000000000000	0.000		0
220900480	Greer City Del 4A	4	Greer, SC	0.00000000000	0.000000000000	0.000000000000	0.000		0
220900490	Greer City Del 4B	5	Greer, SC	0.00000000000	0.00000000000	0.000000000000	0.000		0
220900515	Greer City Del 6	6	Greer, SC	0.0000000000	0.00000000000	0.000000000000	0.000		0
220900520	Greer City Del 5A	7	Greer, SC	0.00000000000	0.000000000000	0.000000000000	0.000		0
220900570	Greer City Del 5B	8	Greer, SC	0.00000000000	0.000000000000	0.000000000000	0.000		0
311200110	Gaffney City Del 1A	1	Gaffney, SC	0.00000000000	0.000000000000	0.000000000000	0.000		0
311200120	Gaffney City Del 1B	3	Gaffney, SC	0.00000000000	0.000000000000	0.000000000000	0.000		0
311200130	City of Gaffney #2	2	Gaffney, SC	1.00000000000	0.000000000000	0.000000000000	0.000		0
320100750	City of Newberry	3	Newberry, SC	0.33930254477	0.00000000000	0.000000000000	0.000		0
320100800	City of Newberry	4	Newberry, SC	0.47219604147	0.000000000000	0.000000000000	0.000		0
320500300	City of Clinton	1	Clinton, SC	1.00000000000	0.000000000000	0.000000000000	0.000		0
320500350	Clinton City Del 2	2	Clinton, SC	0.00000000000	0.000000000000	0.000000000000	0.000		0
321100710	City of Newberry	2	Newberry, SC	0.00000000000	0.00000000000	0.000000000000	0.000		Ō
321100710	Newberry (new)	2	Newberry, SC	0.18850141376	0.000000000000	0.000000000000	0.000		0
321602900	City of Laurens	1	Laurens, SC	1.00000000000	0.000000000000	0.000000000000	0,000		0
321602950	Laurens City Del 4A	4	Laurens, SC	0.00000000000	0.000000000000	0.000000000000	0.000		Ō
321602960	Laurens City Del 4B	5	Laurens, SC	0.00000000000	0.000000000000	0.000000000000	0.000		Ö
322700910	Union City DEL 01	1	Laurens, SC	0.00000000000	0.000000000000	0.0000000000000	0.000		Ö
322700940	Union City DEL 04	4	Laurens, SC	0.0000000000	0.000000000000	0.000000000000	0.000		Ō
322700960	Union City DEL 06	6	Laurens, SC	0.00000000000	0.000000000000	0.0000000000000	0.000		ō
411800500	City of Rock Hill	1	Rock Hill, SC	0.33331537260	0.000000000000	0.000000000000	0.000		Ō
411800550	City of Rock Hill	3	Rock Hill, SC	0.33331537260	0.000000000000	0.0000000000000	0.000		Ō
411800560	City of Rock Hill	4	Rock Hill, SC	0.33336925480	0.0000000000000	0.000000000000	0.000		0
411800570	Rock Hill City Del 5	5	Rock Hill, SC	0.00000000000	0.000000000000	0.000000000000	0.000		Ō
411800580	Rock Hill City Del 6	6	Rock Hill, SC	0.00000000000	0.000000000000	0.000000000000	0.000		Ö
411800590	Rock Hill City 7	7	Rock Hill, SC	0.0000000000	0.000000000000	0.000000000000	0.000		0
SCH 10A	Town of Prosperity	1	Prosperity, SC	1.00000000000	0.088401000000	0.088401000000	440,767,386		440,767
1	Town of Due West	1	Due West, SC	1.00000000000	0.017074106000	0.017074106000	85,131,493		85,131
\downarrow	City of Union	1	Duke-Union-PMPA	1.00000000000	0.000000000000	0.000000000000	0.000		0
Total South Card	lina Municipalities				0.105475106	0.105475106	525,898,879		525,898

DUKE ENERGY CAROLINAS, LLC POWER WHEELED TO SOUTHEASTERN POWER ADMINISTRATION PREFERENCE CUSTOMERS SOUTH CAROLINA 2023

COOPERATIVES	DEL. NO.	LOCATION	кwн
Blue Ridge Electric Coop.	2	_	0
Blue Ridge Electric Coop.	4	Central, SC Marietta, SC	0
Blue Ridge Electric Coop.	5	Newry, SC	ŏ
Blue Ridge Electric Coop.	6	Pickens, SC	ō
Blue Ridge Electric Coop.	13	Bounty Land, SC	0
Blue Ridge Electric Coop.	9	Walhalla, SC	0
Blue Ridge Electric Coop.	10	Cateechee, SC	0
Blue Ridge Electric Coop.	11	Easley, SC	0
Blue Ridge Electric Coop.	12	Holly Springs, SC	0
Blue Ridge Electric Coop. Blue Ridge Electric Coop.	26 14	Seneca, SC North of Pickens, SC	0
Blue Ridge Electric Coop.	15	Roberts Church , SC	0
Blue Ridge Electric Coop.	16	Tigersville, SC	ŏ
Blue Ridge Electric Coop.	17	Liberty, SC	ō
Blue Ridge Electric Coop.	18	Westminster, SC	0
Blue Ridge Electric Coop.	19	Piercetown, SC	0
Blue Ridge Electric Coop.	20	Enon, SC	0
Blue Ridge Electric Coop.	24B	Gap Hill, SC	0
Broad River Electric Coop.	4	Inman, SC	0
Broad River Electric Coop. Broad River Electric Coop.	5 8	Little Mountain, SC	0
Broad River Electric Coop.	9	Cowpens, SC Jonesville, SC	0
Broad River Electric Coop.	11	Union, SC	0
Broad River Electric Coop.	13	Webb, SC	ő
Broad River Electric Coop.	14	North Blacksburg, SC	0
Broad River Electric Coop.	16	Fingerville, SC	0
Laurens Electric Coop.	2	Enoree, SC	0
Laurens Electric Coop.	3	Laurens , SC	0
Laurens Electric Coop.	4	Fountain Inn, SC	0
Laurens Electric Coop. Laurens Electric Coop.	5 7	Martins Crossroads, SC Moore, SC	0 0
Laurens Electric Coop.	8	Princeton, SC	0
Laurens Electric Coop.	10	Laurens , SC	ő
Laurens Electric Coop.	12	Clinton, SC	0
Laurens Electric Coop.	13	Cold Point, SC	0
Laurens Electric Coop.	14	Waterloo, SC	0
Laurens Electric Coop.	15	Joanna, SC	0
Laurens Electric Coop.	16	Belfast, SC	0
Laurens Electric Coop. Laurens Electric Coop.	21 23	Crestview, SC	0
Laurens Electric Coop.	25A	Pike, SC Morrow, SC	0
Laurens Electric Coop.	25B	North of Mauldin, SC	0
Little River Electric Coop.	1	Donalds, SC	Ö
Little River Electric Coop.	2	Little River, SC	Ö
Little River Electric Coop.	3	Crescent, SC	0
Little River Electric Coop.	4	Rocky River, SC	0
Little River Electric Coop.	5	Abbeville, SC	0
Little River Electric Coop.	7	Cyprus, SC	0
Little River Electric Coop. Little River Electric Coop.	8 9	Due West, SC South of Anderson, SC	0 0
York Electric Coop.	1	Bethany, SC	Ö
York Electric Coop.	ż	Catawba, SC	ŏ
York Electric Coop.	4	York, SC	0
York Electric Coop.	5	Filbert, SC	0
York Electric Coop.	<u>6</u>	Tirzah, SC	0
York Electric Coop.	7	Ogden, SC	0
York Electric Coop. York Electric Coop.	8 9	Hickory Grove, SC Hancock, SC	0
York Electric Coop.	10	Fort Mill, SC	0
York Electric Coop.	11	Newport, SC	0
York Electric Coop.	12	York, SC	Ö
York Electric Coop.	13	Harmony, SC	0
York Electric Coop.	14	Kings Creek, SC	0
York Electric Coop.	16	Fort Mill, SC	0
York Electric Coop.	21	Ogden, SC	0
Total SC Cooperatives			0
 			

POWER WHEELED TO SEPA PREFERENCE CUSTOMERS SOUTH CAROLINA - COOPERATIVES 2023

Delivery Point code (Catawba)	Defivery point city	Del. <u>No.</u>	Delivery point description (location)	Del. point ratio (Allocation factor per delivery point)	City ratio (Allocation factor per customer)	Aflocation per del.	KHW allocation	Rounding adjustments	Adjusted KWH allocation
100203100	Blue Ridge Electric Coop.	15	Roberts Church , SC	0.03865943000	0.000000000000	0.000000000000	0.000		
100203500	Blue Ridge Electric Coop.	19	Piercetown, SC	0.04030299000	0.000000000000	0.000000000000	0.000		0
100700800	Little River Electric Coop.	4	Rocky River, SC	0.16503535000	0.00000000000	0.0000000000000	0.000		Ö
100900300	Little River Electric Coop.	3	Crescent, SC	0.16557912000	0.000000000000	0.000000000000	0.000		ŏ
101400400	Little River Electric Coop.	9	South of Anderson, SC	0.15769440000	0.00000000000	0.000000000000	0.000		ō
110100200	Laurens Electric Coop.	16	Belfast, SC	0.02581015000	0.000000000000	0.000000000000	0.000		0
110100300	Laurens Electric Coop.	15	Joanna, SC	0.05353217000	0.00000000000	0.000000000000	0.000		0
110300100	Laurens Electric Coop.	14	Waterloo, SC	0.05448810000	0.000000000000	0.00000000000	0.000		0
110600100	Laurens Electric Coop.	13	Cold Point, SC	0.03536947000	0.000000000000	0.000000000000	0.000		0
110700700 110702100	Little River Electric Coop.	5	Abbeville, SC	0.16748233000	0.000000000000	0.000000000000	0.000		Ō
110800100	Little River Electric Coop. Little River Electric Coop.	7 1	Cyprus, SC Donalds, SC	0.06878738000 0.12697118000	0.00000000000	0.000000000000	0.000		0
110900200	Little River Electric Coop.	8	Due West, SC	0.10331702000	0.00000000000	0.000000000000	0.000 0.000		0
111200210	Little River Electric Coop.	2	Little River, SC	0.04513322000	0.000000000000	0.000000000000	0.000		ő
120200200	Blue Ridge Electric Coop.	10	Cateechee, SC	0.03237102000	0.000000000000	0.000000000000	0.000		ŏ
120300100	Blue Ridge Electric Coop.	2	Central, SC	0.03965985000	0.000000000000	0.00000000000	0.000		ő
121000800	Blue Ridge Electric Coop.	17	Liberty, SC	0.04444762000	0.000000000000	0.000000000000	0.000		Ō
121400200	Blue Ridge Electric Coop.	5	Newry, SC	0.09939974000	0.000000000000	0.000000000000	0.000		0
121400840	Blue Ridge Electric Coop.		Gap Hill, SC	0.01893670000	0.00000000000	0.000000000000	0.000		0
122001000	Blue Ridge Electric Coop.	13	Bounty Land, SC	0.03608689000	0.000000000000	0.000000000000	0.000		0
122001330 122600100	Blue Ridge Electric Coop.	26	Seneca, SC	0.14127483000	0.000000000000	0.000000000000	0.000		0
122700600	Blue Ridge Electric Coop. Blue Ridge Electric Coop.	9 12	Walhalia, SC Holly Springs, SC	0.10833214000	0.00000000000	0.000000000000	0.000		0
122700700	Blue Ridge Electric Coop.	18	Westminster, SC	0.02758325000 0.04601972000	0.00000000000	0.00000000000	0.000 0.000		0
200602000	Blue Ridge Electric Coop.	11	Easley, SC	0.08768043000	0.000000000000	0.000000000000	0.000		0
200602300	Blue Ridge Electric Coop.	20	Enon, SC	0.04894955000	0.00000000000	0.000000000000	0.000		Ö
201100100	Blue Ridge Electric Coop.	4	Marietta, SC	0.04308990000	0.000000000000	0.000000000000	0.000		ŏ
201800100	Blue Ridge Electric Coop.	6	Pickens, SC	0.06895812000	0.000000000000	0.000000000000	0.000		ŏ
201800110	Blue Ridge Electric Coop.	14	North of Pickens, SC	. 0.04344719000	0.000000000000	0.0000000000000	0.000		Ō
220700500	Laurens Electric Coop.	4	Fountain Inn, SC	0.08029825000	0.00000000000	0.000000000000	0.000		0
221200600	Laurens Electric Coop.	25A	Morrow, SC	0.20648122000	0.00000000000	0.000000000000	0.000		0
221200610	Laurens Electric Coop.	25B	North of Mauldin, SC	0.11767517000	0.00000000000	0.000000000000	0.000		0
222400400	Blue Ridge Electric Coop.	16	Tigersville, SC	0.03480063000	0.000000000000	0.000000000000	0.000		0
223000110 301100600	Laurens Electric Coop. Broad River Electric Coop	. 16	Laurens , SC Fingerville, SC	0.06691521000 0.06000303000	0.000000000000	0.000000000000	0,000		0
301400100	Broad River Electric Coop		Inman, SC	0.15635098000	0.00000000000	0.000000000000	0.000 0.000		0
301400700	Broad River Electric Coop		Little Mountain, SC	0.09967686000	0.000000000000	0.000000000000	0.000		0
301900100	Laurens Electric Coop.	7	Moore, SC	0.04397285000	0.00000000000	0.000000000000	0.000		ŏ
302600100	Broad River Electric Coop	. 9	Jonesville, SC	0.13099677000	0.000000000000	0.000000000000	0.000		0
302700650	Laurens Electric Coop.	21	Crestview, SC	0.06213555000	0.000000000000	0.000000000000	0.000		0
310200280	Broad River Electric Coop		North Blacksburg, SC	0.07183694000	0.00000000000	0.000000000000	0.000		0
310700500	Broad River Electric Coop		Cowpens, SC	0.14889386000	0.000000000000	0.000000000000	0.000		0
320200260	Broad River Electric Coop		Webb, SC	0.14615957000	0.000000000000	0.00000000000	0.000		0
320300500	Broad River Electric Coop		Union, SC	0.08501119000	0.00000000000	0.000000000000	0.000		0
320500700 320900400	Laurens Electric Coop. Laurens Electric Coop.	12 2	Clinton, SC Enoree, SC	0.07265080000 0.01911863000	0.00000000000	0.00000000000	0.000 0.000		0 0
321300100	Laurens Electric Coop.	8	Princeton, SC	0.00860338000	0.000000000000	0.00000000000	0.000		0
321500100	Laurens Electric Coop.	5	Martins Crossroads, SC	0.04875251000	0.000000000000	0.000000000000	0.000		ő
321601400	Laurens Electric Coop.	10	Laurens , SC	0.06117962000	0.00000000000	0.00000000000	0.000		ŏ
322700660	Laurens Electric Coop.	23	Pike, SC	0.04301692000	0.000000000000	0.000000000000000	0.000		Ō
400300110	York Electric Coop.	1	Bethany, SC	0.04595389000	0.00000000000	0.000000000000	0.000		0
400300200	York Electric Coop.	14	Kings Creek, SC	0.02289957000	0.000000000000	0.000000000000	0.000		0
410500200	York Electric Coop.	2	Catawba, SC	0.11078447000	0.000000000000	0.000000000000	0.000		O .
410500400 410600500	York Electric Coop. York Electric Coop.	11 5	Newport, SC	0.09515705000	0.000000000000	0.000000000000	0.000		0
410700500	York Electric Coop.	16	Filbert, SC Fort Mill, SC	0.08757543000 0.09716850000	0.00000000000	0.00000000000	0.000 0.000		0
410800300	York Electric Coop.	10	Fort Mill, SC	0.08865852000	0.00000000000	0.00000000000	0.000		0
411400110	York Electric Coop.	4	York, SC	0.13662386000	0.00000000000	0.000000000000	0.000		0
411900200	York Electric Coop.	7	Ogden, SC	0.04904843000	0.000000000000	0.000000000000	0.000		Ö
411900210	York Electric Coop.	21	Ogden, SC	0.04904843000	0.000000000000	0.000000000000	0.000		ŏ
412100600	York Electric Coop.	12	York, SC	0.02228067000	0.000000000000	0.000000000000	0.000		0
412500100	York Electric Coop.	6	Tirzah, SC	0.14575275000	0.000000000000	0.000000000000	0.000		0
413100100	York Electric Coop.	9	Hancock, SC	0.03899118000	0.000000000000	0.000000000000	0.000		0
413100200	York Electric Coop.	13	Harmony, SC	0.03048120000	0.00000000000	0.000000000000	0.000		0
422900100	York Electric Coop.	8	Hickory Grove, SC	0.02862448000	0.00000000000	0.00000000000	0.000		0
Total South Carli	na Cooperatives				0.000000000	0.000000000		. <u>-</u>	0
	Suntam Tate!					0.00000000	4000000	-	
	System Total					0.999999999	4,985,999.995		4,986,000

2023 WHEELED DECLARATION

	KWH wheeled declaration per Calendar Year Declared		4,986,000	
	SEPA Allocation Factors:			
NC				
	Total power wheeled to NC SEPA preference customers	=_	4,460,000 =	0.894505
	Total system power wheeled to SEPA preference customers		4,986,000	
SC				
-	Total power wheeled to SC SEPA preference customers	=	526,000 =	0.105495
	Total system power wheeled to SEPA preference customers		4,986,000	0.700700
	Check totals		4,986,000	1.000000

<u>2023</u>	<u>SEPA</u>	BILI	<u>LING</u>
	KWH	1	

Month		KWH				
	Declared to Duke	Wheeled for		Delivered	Wheeled	
	Declared to Duke	Pref. Csts	Loss	To Duke	Energy Val	Loss
Jan	1,622,000	1,590,371	(31,629)	1,622,000	1,590,371	31,629
Feb	422,000	413,771	(8,229) ·	422,000	413,771	8,229
Mar	206,000	201,983	(4,017)	206,000	201,983	4,017
Apr	456,000	447,108	(8,892)	456,000	447,108	8,892
May	422,000	413,771	(8,229)	422,000	413,771	8,229
Jun	312,000	305,916	(6,084)	312,000	305,916	6,084
Jul	307,000	301,014	(5,986)	307,000	301,014	5,986
Aug	275,000	269,638	(5,362)	275,000	269,638	5,362
Sep	275,000	269,638	(5,362)	275,000	269,638	5,362
Oct	233,000	228,317	(4,683)	233,000	228,317	4,683
Nov	228,000	223,417	(4,583)	228,000	223,417	4,583
Dec	228,000	223,417	(4,583)	228,000	223,417	4,583
12 ME	4,986,000	4,888,361	(97,639)	4,986,000	4,888,361	97,639

Loss Compensation checks **Declared vs Delivered Difference** 97,628 0 97,628

SEPA data above comes monthly from Energy Accounting.

SEPA Tie Points

YTD GENERATION SUMMARY

		otal wheeled eclared		Loss compensation	Wheeled
Unadjusted calendar year Adjusted billing cycle	_	4,986,000 4,986,000	(a)	97,639 97,639	4,888,361 4,888,361
Difference	(b)	0		0	0

- (a) Ties to "Loss Compensation" YTD 2023 (E1)(b) Ties to "Declared v. Received" YTD 2023 (E1)

Note: There may be reasonable rounding discrepancies in tie points.

Note 2: Normally the difference is zero.

ELECTRIC OPERATING REVENUES (Account 400)

Allocated to North Carolina Electric
(Sales to Ultimate Consumers - Direct Assigned, Sales for Resale - allocated at Energy, Other Oper Revenue - allocated at Misc Revenue)

		OPERATING (In Thou		MEGAWATT HOURS SOLD (In Thousands)		AVG. # CUSTOMERS PER MONTH		
	Ī	Amount	Amount for	Amount	Amount for	Number	Number for	
Line		for	Previous	for	Previous	for	Previous	
No.	Title of Account	Year	Year	Year	Year	Year	Year	
1	Sales of Electricity	ì		Ī				
2	(440) Residential Sales	2,403,237	2,278,595	23,018,060	22,251,978	1,837,991	1,819,801	
3	(442) Commercial and Industrial Sales			. ,	` '	, ,	.,,	
4	Small (or Comm.) (1)	1,823,662	1,582,014	24,302,295	22,134,147	295,889	292,714	
5	Large (or Ind.) (2)	732,728	696,068	12,449,648	12,290,513	4,545	4,500	
6	(444) Public Street and Highway Lighting	37,202	34,855	238,470	240,226	8,696	12,355	
7	(445) Other Sales to Public Authorities	` -}	´ -				,	
8	(446) Sales to Railroads and Railways	-	-1		-1	_	_	
9	(448) Interdepartmental Sales		-	-	_	-	_	
10	Total Sales to Ultimate Consumers	4,996,829	4,591,532	60,008,473	56,916,864	2,147,120	2,129,370	
11	(447) Sales for Resale	375,801	300,622	4,849,355	4,984,959		14	
12	Total Sales of Electricity	5,372,630	4,814,724	64,857,829	61,901,823	2,147,120	2,129,384	
13	(Less) (449.1) Prov. for Rate Refunds	(51,828)	(47,417)		<u>-</u>			
14	Total Revenue Net of Provision for Refunds	5,424,458	4,862,141				-	
15				··				
16	Other Operating Revenues			٠ [
17	(450) Forfeited Discounts	4,720	3,256		ł			
18	(451) Miscellaneous Service Revenues	5,107	3,321	i	1			
19	(453) Sales of Water and Water Power		-,					
20	(454) Rent from Electric Property	83,702	81,181			l		
21	(455) Interdepartmental Rents		,			1		
22	(456) Other Electric Revenues	(22,291)	(48,279)		ĺ	•		
	(456.1) Revenues from Transmission of Electricity of Others	87,190	81,611					
24	(457.1) Regional Control Service Revenues	31,133	0.,0					
25	(457.2) Miscellaneous Revenues				1			
26	Total Other Operating Revenues	158,427	121,090					
27		200,121	,					
28	Total Electric Operating Revenues	5,582,885	4,983,231			i		
29	Notes:	-,,	-,,1					

(1) Small-includes non-residential, non-industrial customers.

⁽²⁾ Large-includes manufacturing locations which use more than one-half of their electrical consumption in their manufacturing processes.

SALES OF ELECTRICITY BY RATE SCHEDULE Allocated to North Carolina Electric (Sales to Ultimate Consumers - Direct Assigned)

Line		, ,	Devise.	Augman Number	WMh of Cal	Dougnes actives
No.	Number and Title of Rate Schedule	MWh Sold	Revenue (In Thousands)	Average Number of Customers	KWh of Sales per Customer	Revenue per KWh Sold
1	Residential Sales					
2	RS-Residential Service RS-CPP-Residential Service, Critical Peak Pricing (Pilot)	12,067,731	1,452,715 (4)	1,055,112 2	11,437	0.1204
4	RS-TC-Residential Service, Time of Use with	4,491	528	345	13,014	0.1176
5	RE-Residential Service, Electric Water Heating and	9,252,118	1,038,933	789,764	11,715	0.1123
6 7	RE-TC-Residential Service for All-Electric Customers, ES-Residential Service, Energy Star	4,910 174,907	537 19,977	358 14,041	13,712 12,457	0.1093 0.1142
8	RT-Residential Service, Time-of-Use	40,283	4,087	1,897	21,233	0.1015
9	OL-General Service, Outdoor Lighting Service	66,885	29,042	155,620	430	0.4342
10	Duplicate Customers Residential Sales Billed	24 644 225	2,545,815	148,013	-	- 0.4478
12	Residential Sales Unbilled	21,611,325 (248,482)	2,545,615 (18,238)	1,874,207	11,531	0.1178
13	Residential Sales Total	21,362,843	2,527,577	1,874,207	11,398	0.1183
14	Commercial Sales	i l				
16	SGS-Small General Service	4,402,954	547,980	249,807	17,625	0,1245
17	SGS-TC-Small General Service, Time of Use with Critical Peak Pricing	1,503	199	79	19,066	0.1325
18 19	BC-General Service, Building Construction Service LGS-Large General Service	25,635	4,131	7,351	3,488	0,1611
20	TS-Traffic Signal Service	5,026,872 371	442,195 88	8,729 187	575,862 1,985	0.0880 0.2385
21	I-Industrial Service	18,068	1,521	17	1,084,080	0.0842
22	OPT-E-Optional Power Service, Time of Use, Energy-Only (Pilot)	11,999	652	17	695,594	0.0543
24	OPT-V-Optional Power Service, Time of Use with Voltage Differential PG-Parallel Generation	14,331,045 228	964,469 136	16,093 5	890,500 45,600	0.0673 0.5943
25	S-Unmetered Sign (Nantahala)	28	3	4	6,720	0.0929
26	OL-General Service, Outdoor Lighting Service	261,253	75,590	53,005	4,929	0.2893
27 28	Duplicate customers Commercial Sales Billed	24,079,956	2,036,965	(36,137) 299,157	- 3,345,449	0.0846
29	Commercial Sales Unbilled	(79,395)	2,030,963 (4,455)	255,157	3,345,449	0.0040
30	Commercial Sales Total	24,000,561	2,032,511	299,157	80,227	0.0847
31 32	Industrial Sales	ļ				
33	SGS-Small General Service	774	90	23	34,400	0.1161
34	LGS-Large General Service	14,386	1,141	10	1,403,415	0.0793
35 36	I-Industrial Service	2,129,154	176,408	3,630	586,490	0.0829
37	OPT-V-Optional Power Service, Time of Use with Voltage Differential OL-General Service, Outdoor Lighting Service	9,453,851 5,526	595,525 1,213	1,005 1,057	9,404,477 5,227	0.0630 0.2194
38	Duplicate customers	- 0,020	1,210	(1,196)		0.2134
39	Industrial Sales Billed	11,603,691	774,376	4,529	11,434,009	0.0667
40	Industrial Sales Unbilled Industrial Sales Total	(61,022) 11,542,669	(981) 773,394	4,529	2,548,425	0.0670
42	industrial Oxics Total	11,542,005	113,334	4,529	2,540,425	0.0670
43	Public Street and Highway Lighting Sales					
44 45	OL-General Service, Outdoor Lighting Service PL-General Service, Street and Public Lighting Service	905 233,807	251 43,877	156 10,950	5,798	0.2773 0.1877
46	NL-Nonstandard Lighting Service	233,007	43,677	10,950	21,353 5,000	0.7936
47	Duplicate Customers	-	•	(2,431)	-	-
48 49	Public Street and Highway Lighting Sales Billed Public Street and Highway Lighting Sales Unbilled	234,717 (1,523)	44,132 76	· 8,676	27,053	0.1880
50	Public Street and Highway Lighting Sales Total	233,194	44,207	8,676	26,877	0.1896
51						
52 53						
54			•			
55						
56 57						
58						
59						
60						
61 62						
63						
64						
65 66						
67						
68						
69 70						
71						
72						
73						
74 75						1
76				, ,		
77						
78 79						ı
80						
81						
82 83	·					
84	Total Billed Sales	57,529,689	5,401,288	2,186,569	26,310	0.0939
85	Total Unbilled Sales	(390,421)	(23,598)		_	0.0604
86	Total Sales	57,139,268	5,377,689	2,186,569	26,310	0.0941

ELECTRIC COMPANIES

CLASS A

STATISTICAL DATA - FOR THE YEAR 2023

Name of Company: Duke Energy Carolinas, LLC

NORTH CAROLINA RESIDENTIAL CUSTOMER DATA			AMOUNT or NUMBER
1. Number of all electric homes (year-end)			811,040
2. Average annual KWH used per all electric home			11,718
NORTH CAROLINA EMPLOYEE DATA (Regular, Full-Tim	e Employees Only)		
3. Number of full-time North Carolina Employees:			
Duke Energy Carolinas, LLC	(Yearly Average)	1)	9,776
	(Year End)	1)	9,648
4. Total wages and salaries paid North Carolina Employee	es		
Duke Energy Carolinas, LLC			1,342,598,427
9. Average annual salaries and wages per employee			
Duke Energy Carolinas, LLC			137,340

1) Employee counts include active full time employees and exclude Duke Energy Business Services employees who provide shared services.

Required under NCUC Rule R1-32, paragraph (g).

North Carolina Only

Nuclear Electric Insurance Limited (NEIL)

Transactions for the Year 2023

Premiums

Station: Premium

Oconee Nuclear Station 5,189,980

McGuire Nuclear Station 4,004,941

Catawba Nuclear Station (Note 2) 5,070,149

Total 14,265,070

Refunds

Received during the year to develop the reserve to cover participating liability under the Insurance Agreement (Note 2)

5,611,735

Settlements

None

Note 1: NML was merged into NEIL effective 1-1-98.

Note 2: Reflects 100% of the Catawba Nuclear Station.

ELECTRIC OPERATING REVENUES (Account 400)

Allocated to South Carolina Electric

(Sales to Ultimate Consumers - Direct Assigned, Sales for Resale - allocated at Energy, Other Oper Revenue - allocated at Misc Revenue)

		OPERATING (In Thou		MEGAWATT HOURS SOLD (in Thousands)		AVG. # CUSTOMERS PER MONTH		
		Amount	Amount for	Amount	Amount for	Number	Number for	
Line		for	Previous	for	Previous	for	Previous	
No.	Title of Account	Year	Year	Year	Year	Year	Year	
1	Sales of Electricity							
2	(440) Residential Sales	823,825	751,443	7,135,430	6,701,213	540,420	530,414	
3	(442) Commercial and Industrial Sales	-		-		- 1	,	
4	Small (or Comm.) (1)	496,537	568,739	5,541,343	6,353,114	100,108	99,726	
5	Large (or Ind.) (2)	504,533	439,231	8,543,696	8,372,887	1,521	1,463	
6	(444) Public Street and Highway Lighting	9,051	8,356	48,076	46,836	2,542	3,847	
7	(445) Other Sales to Public Authorities	-	-	-	· -		` •	
8	(446) Sales to Railroads and Railways	-	-	-	-	- 1	-	
9	(448) Interdepartmental Sales	-	-	-	-	- 1	-	
10	Total Sales to Ultimate Consumers	1,833,946	1,767,769	21,268,546	21,474,050	644,591	635,450	
11	(447) Sales for Resale	1,833,946	1,767,769	21,268,546	21,474,050	644,591	635,450	
12	Total Sales of Electricity	(18,314)						
13	(Less) (449.1) Prov. for Rate Refunds							
14	Total Revenue Net of Provision for Refunds	1,815,632	1,767,769					
15							-	
16	Other Operating Revenues							
17	(450) Forfeited Discounts	1,668	1,146					
18	(451) Miscellaneous Service Revenues	1,804	1,168					
19	(453) Sales of Water and Water Power	-						
20	(454) Rent from Electric Property	29,576	28,562					
21	(455) Interdepartmental Rents	-						
22	(456) Other Electric Revenues	(7,876)	(16,987)	l l				
23	(456.1) Revenues from Transmission of Electricity of Others	30,809	28,713					
24	(457.1) Regional Control Service Revenues	-						
25	(457.2) Miscellaneous Revenues							
26	Total Other Operating Revenues	55,981	42,602					
27								
28	Total Electric Operating Revenues	1,871,613	1,810,371					
29	Notes:							

(1) Small-Includes non-residential, non-industrial customers.

(2) Large-Includes manufacturing locations which use more than one-half of their electrical consumption in their manufacturing processes.

SALES OF ELECTRICITY BY RATE SCHEDULE Allocated to South Carolina Electric (Sales to Ultimate Consumers - Direct Assigned)

Line No.	Number and Title of Rate Schedule	MWh Sold	Revenue (In Thousands)	Average Number of Customers	KWh of Sales per Customer	Revenue per KWi Sole
1	Residential Sales					
2	RS-Residential Service	3,508,521	463,995	300,490	11,676	0.1322
4	RS-TOU-CPP-Residential Service, Time of Use Critical RE-Residential Service, Electric Water Heating and	6,833 3,144,237	1,065 365,084	882 245,993	7,749	0.1559 0.1161
5	ES-Residential Service, Energy Star	34,800	4,281	2,841	12,782 12,251	0.1131
6	RT-Residential Service, Time-of-Use	7,085	753	353	20,080	0.1064
7	OL-General Service, Outdoor Lighting Service	34,910	12,678	72,260	483	0.3632
8	Duplicate Customers	-	-	(68,565)	-	-
9	Residential Sales Billed	6,736,386	847,856	554,253	12,154	0.1259
10 11	Residential Sales Unbilled	(7,918)	4,343	-	- 40.484	(0.5485
12	Residential Sales Total	6,728,468	852,199	554,253	12,154	0.1267
	Commercial Sales					
14	SGS-Small General Service	1,340,771	177,227	86,050	15,581	0.1322
15	BC-General Service, Building Construction Service	8,639	994	2,425	3,563	0.1151
16	LGS-Large General Service	1,127,655	115,855	2,350	479,802	0.1027
17 18	TS-Traffic Signal Service	87	17	39	2,231	0.1972
19	I-Industrial Service OPT-V-Optional Power Service, Time of Use with Voltage Differential	41,991 3,120,107	3,497 240,695	15 4,640	2,862,372 672,412	0.0833
20	PG-Parallel Generation	5,316	789	4,040	5,316,000	0.0771 0.1485
21	OL-General Service, Outdoor Lighting Service	91,827	25,623	20,793	4,416	0.2790
22	Duplicate customers	0.,52.	20,020	(15,372)	1,110	0.2700
23	Commercial Sales Billed	5,736,393	564,697	100,940	56,830	0.0984
24	Commercial Sales Unbilled	37,276	692			0.0186
25	Commercial Sales Total	5,773,669	565,390	100,940	57,199	0.0979
26	Industrial Calac				-	-
27 28	Industrial Sales SGS-Small General Service	545	68	8	72,667	0.1246
29	BC-General Service, Building Construction Service	27	2	1	19,059	0.1240
30	LGS-Large General Service	1,254	128	3	376,200	0.1021
31	I-Industrial Service	1,286,871	107,307	1,107	1,162,835	0.0834
32	OPT-V-Optional Power Service, Time of Use with Voltage Differential	6,840,578	443,086	441	15,517,379	0,0648
33	OL-General Service, Outdoor Lighting Service	2,601	601	354	7,344	0.2311
34	Duplicate customers			(396)	.	
	Industrial Sales Billed Industrial Sales Unbilled	8,131,876	551,192	1,518	5,356,649	0.0678
	Industrial Sales Origined	29,510 8,161,386	2,197 553,388	1,518	5,376,088	0.0744 0.0678
38	Tradelini dado rotar	0,101,000	333,300	1,010	3,370,000	0.0070
	Public Street and Highway Lighting Sales					
40	OL-General Service, Outdoor Lighting Service	1,130	304	103	10,998	· 0.2694
41	PL-General Service, Street and Public Lighting Service	43,241	9,872	3,342	12,940	0.2283
42	NL-Nonstandard Lighting Service	3	1	1	-	0.3233
43 44	Duplicate Customers	1		(918)	_ <u>-</u>	
45	Public Street and Highway Lighting Sales Billed Public Street and Highway Lighting Sales Unbilled	44,374 230	10,177 202	2,528	17,555	0.2293
	Public Street and Highway Lighting Sales Total	44,604	10,379	2,528	17,555	0.8757 0.2327
47	- I share the state of the stat	11,001	10,010		11,000	0.2027
48						
49			}			
50			ì			
51 52]	1			
53						
54						
55						
56		i l	ŀ			
57			ļ			
58						
59 60						
61			ĺ			
62			l			
63			j			
64			ł			
65			}			
66						
67 68			1			
69			l			
70			1			
71						
72			İ			
73						
74			ľ			
75						
		1	i			
76		1			i e	1
76 77			!			
76 77 78						
76 77 78 79	TOTAL Billed	20 649 029	1,973 922	659 239	34 322	0.005
76 77 78 79 80	TOTAL Billed Total Unbilled Rev.(See Instr. 6)	20,649,029 59,098	1,973,922 7,434	659,239 -	31,323	0.095 0.125

DUKE ENERGY CAROLINAS A DUKE ENERGY COMPANY CONTRIBUTIONS IN AID OF CONSTRUCTION - Note (1), (2) As of December 31, 2023

	Q4 2	2023	YTD
TAXABLE CIAC COLLECTED	\$ 2,73	6,152 \$	15,474,038
NONTAXABLE CIAC COLLECTED	\$ 18,22	8,203 \$	75,420,991
GROSS-UP COLLECTED ON CIAC	\$ 54	8,915 \$	1,856,541

Notes:

- (1) This report is submitted to fulfill the reporting requirements of Docket No. M-100, Sub. 113.
- (2) Amounts represent total electric operations.




TABLE OF CONTENTS

Title of Schedule	Page Reference
SECURITY HOLDERS AND VOTING POWERS	106
COMPARATIVE BALANCE SHEET	110 - 113
INVESTMENTS	216
PRODUCTION FUEL AND OIL STOCKS	218A
ACCUMULATED PROVISION FOR UNCOLLECTIBLE ACCOUNTS	219
MISCELLANEOUS CURRENT AND ACCRUED ASSETS	221
PRELIMINARY SURVEY AND INVESTIGATION CHARGES	222
DEFERRED LOSSES FROM DISPOSITION OF UTILITY PLANT	222A (N/A)
UNAMORTIZED LOSS AND GAIN ON REACQUIRED DEBT	222B
ACCUMULATED DEFERRED INCOME TAXES	224A - 224B
MISCELLANEOUS CURRENT AND ACCRUED LIABILITIES	262
ACCUMULATED PROVISIONS	263
INVESTMENT TAX CREDITS GENERATED AND UTILIZED	274
SALES OF ELECTRICITYBY COMMUNITIES	302 - 303
GAIN OR LOSS ON DISPOSITION OF PROPERTY	305
INCOME FROM UTILITY PLANT LEASED TO OTHERS	306 (N/A)
PARTICULARS CONCERNING CERTAIN OTHER INCOME ACCOUNTS	307
EXTRAORDINARY ITEMS	319 (N/A)
CHARGES FOR OUTSIDE PROFESSIONAL AND OTHER CONSULTATIVE SERVICES	324
PLANT ACQUISITION ADJUSTMENTS AND ACCUMULATED PROVISION FOR AMORTIZATION OF PLANT ACQUISITION ADJUSTMENTS	325
LEASE RENTALS CHARGED	328A - 328D
PARTICULARS CONCERNING CERTAIN INCOME DEDUCTIONS AND INTEREST CHARGES ACCOUNTS	337
REGULATORY COMMISSION EXPENSES	350 - 351

CONTROL OVER RESPONDENT

1. If any corporation, business trust, or similar organization or combination of such organizations jointly held control over the respondent at end of year, state name of controlling corporation or organization, manner in which control was held, and extent of control. If control was in a holding company organization, show the chain of ownership or control to the main parent company or organization. If control was held by a trustee(s), state name of trustee(s), name of beneficiary or

beneficiaries for whom trust was maintained, and purpose of the trust.

2. If the above required information is available from the SEC 10-K Report Form filing, a specific reference to the report form (i.e. year and company title) may be listed provided the fiscal years for both the 10-K report and this report are compatible.

Duke Energy was incorporated on May 3, 2005, and is an energy company headquartered in Charlotte, North Carolina, subject to regulation by the FERC and other regulatory agencies listed below. Duke Energy operates in the U.S. primarily through its direct and indirect subsidiaries. Certain Duke Energy subsidiaries are also Subsidiary Registrants, including Duke Energy Carolinas, Progress Energy, Duke Energy Progress, Duke Energy Florida, Duke Energy Ohio, Duke Energy Indiana and Piedmont. References herein to Duke Energy Ohio include Duke Energy Ohio and its subsidiaries, unless otherwise noted. When discussing Duke Energy's consolidated financial information, it necessarily includes the results of its separate Subsidiary Registrants, which along with Duke Energy, are collectively referred to as the Duke Energy Registrants.

SECURITY HOLDERS AND VOTING POWERS

	SECURITY HOLDERS AND VOTING POWER	RS			
Line No.	Name (Title) and Address of Security Holder (a)	Total Votes (b)	Common Stock (c)	Preferred Stock (d)	Other (e)
1	OFFICERS AND DIRECTORS			,	
2	OFFICERS AND DIRECTORS				
3	Good, Lynn J., Chief Executive Officer	482,972	483,067		
4	525 South Tryon Street, Charlotte, NC 28202 Gillespie Jr., T. Preston, Executive Vice President, Chief Generation Officer and Enterprise	Ì			
5	Operational Excellence	22,585	23,484		
6	525 South Tryon Street, Charlotte, NC 28202				
7 8	Ghartey-Tagoe, Kodwo, Executive Vice President, Chief Legal Officer and Secretary 525 South Tryon Street, Charlotte, NC 28202	20,549	20,577		
9	Glenn, R. Alexander, Executive Vice President	16,727	16,727		
10	525 South Tryon Street, Charlotte, NC 28202 Janson, Julia S., Executive Vice President	ED 2004	50.550		
12	525 South Tryon Street, Charlotte, NC 28202	52,284	52,552		
13	Lee, Cynthia S., Vice President, Chief Accounting Officer and Controller	3,961	3,961		
14 15	525 South Tryon Street, Charlotte, NC 28202 Reising, Ron, Senior Vice President and Chief Human Resources Officer	7 440	7 444		
16	525 South Tryon Street, Charlotte, NC 28202	7,410	7,411		
17	Renjel, Louis, Executive Vice President, External Affairs and Communications	8,986	10,032		
18 19	525 South Tryon Street, Charlotte, NC 28202 Savoy, Brian D., Executive Vice President and Chief Financial Officer	21,334	21,334		
20	525 South Tryon Street, Charlotte, NC 28202		21,004		
21 22	Sideris, Harry K., Executive Vice President, Customer Experience, Solutions, and Services 525 South Tryon Street, Charlotte, NC 28202	23,741	24,922		
23	Young, Steven K., Executive Vice President and Chief Commercial Officer	130,612	131,249		
24	525 South Tryon Street, Charlotte, NC 28202	100,012	101,210		
25 26					i
27					
28			[
29 30			<u> </u>		
31					
32					
33					
35					
36					
38					
39					
40					
42					
43					
44 45					
46					
47 48					
49					
50					
51 52					
53					
54					
55 56					
57					
58 59					
60					
61					
62 63					
64					
65 66					
67					
68					
69 70					
71					
72		1			

	COMPARATIVE BALANCE SHE	ET (ASSETS AN	ND	OTHER DEBITS)				
		Dof		Octobro et		Delemen et		1
Line	Title of Account	Ref. Page No.		Balance at Beginning of Year		Balance at End of Year		Increase/ (Decrease)
No.	(a)	(b)		(c)		(d)		(e)
		.,,	L			\- 7		
1 2	UTILITY PLANT Utility Plant (101-106, 114)	200,004		50 400 044 440		50 404 700 047		4 000 440 074
3	Construction Work in Progress (107)	200-201 200-201	\$	50,189,611,446 2,668,054,514	*	52,121,760,817 2,573,469,751	3	1,932,149,371 (94,584,763)
4	TOTAL UTILITY PLANT	200 201	\$		\$	54,695,230,568	\$	1,837,564,608
5	(Less) Accum. Prov. for Depr. Amort. Depl. (108, 111, 115)	200-201	上	18,826,671,097	L	19,754,170,389	<u> </u>	927,499,292
6 7	Net Utility Plant	-	\$	34,030,994,863	\$_	34,941,060,179	\$	910,065,316
8	Nuclear Fuel (120.1-120.4, 120.6) (Less) Accum. Prov. for Amort. of Nucl. Assemblies (120.5)	202-203 202-203		1,728,955,560 940,022,796	l	1,869,446,139 993,969,242	İ	140,490,579 53,946,446
9	Net Nuclear Fuel		\$	788,932,764	\$	875,476,897	\$	86,544,133
10	Net Utility Plant	-	\$	34,819,927,627	\$	35,816,537,076	\$	996,609,449
11	Utility Plant Adjustments (116)	122	\$	1,012,650	\$	1,012,652	\$	2
12	Gas Stored Underground - Noncurrent (117) OTHER PROPERTY AND INVESTMENTS	-		-				
14	Nonutility Property (121)	221	\$	147,023,257	\$	165,550,110	\$	18,526,853
15	(Less) Accum. Prov. for Depr. and Amort. (122)	-	1	56,182,620	ľ	60,946,803	•	4,764,183
16	Investments in Associated Companies (123)		ı		ĺ	.		-
17 18	Investment in Subsidiary Companies (123.1) (For Cost of Account 123.1, See Footnote Page 224)	224-225	┺	13,114,590		13,114,590		-
19	Noncurrent Portion of Allowances	228-229	\$	-	\$	-	S	
20	Other Investments (124)	-	1	96,239	Ť	96,249		10
21	Special Funds (125-128)	-		5,043,375,183		6,086,100,388	ŀ	1,042,725,205
22 23	Long Term Portion of Derivative Instrument Assets (175) Long Term Portion of Derivative Assets - Hedges (176)				i		•	-
24	TOTAL OTHER PROPERTY AND INVESTMENTS		\$	5,147,426,649	\$	6,203,914,534	S	1,056,487,885
25	CURRENT AND ACCRUED ASSETS		Ě	0,111,120,010	Ť	0,200,011,001	Ψ	1,000,107,000
26	Cash (131)	-	\$	43,421,767	\$	8,206,292	\$	(35,215,475)
27	Special Deposits (132-134)	-		-	i	-	ŀ	•
28	Working Fund (135)	-		300,000	i	300,000		-
29	Temporary Cash Investments (136)	1 -		-	ĺ	-		-
30	Notes Receivable (141)	-		-	i	-		-
31	Customer Accounts Receivable (142)	-		737,908,627	ĺ	728,865,338		(9,043,289)
32 33	Other Accounts Receivable (143)	-	1	175,471,927	i	169,086,142		(6,385,785)
34	(Less) Accum. Prov. for Uncollectible Acct Credit (144)	-	1	68,311,242	i	55,807,779		(12,503,463)
35	Notes Receivable from Associated Companies (145)	i -		1,186,050	ĺ	1,186,050	l	-
36	Accounts Receivable from Associated Companies (146) Fuel Stock (151)	-	1	397,764,794	ĺ	212,329,657		(185,435,137)
37	Fuel Stock Expenses Undistributed (152)	227 227	1	290,008,826	ĺ	411,403,537		121,394,711
38	Residuals (Elec) and Extracted Products (153)	227	1	<u>.</u>	i	-		-
39	Plant Materials and Operating Supplies (154)	227		825,717,767	i	1,013,397,990		187,680,223
40	Merchandise (155)	227		-		1,010,001,000		107,000,220
41	Other Materials and Supplies (156)	227		(197,323)	l	(215,306)		(17,983)
42	Nuclear Materials Held for Sale (157)	202-203/227		(,020)	l	(= .0,000)		(11,000)
43	Allowances (158.1 and 158.2)	228-229		84,906,259		97,349,840		12,443,581
44	(Less) Noncurrent Portion of Allowances	228-229		· · ·	l	-		-
45	Stores Expense Undistributed (163)	-		48,743,849	l	59,867,960		11,124,111
46	Gas Stored Underground - Current (164.1)	-	1	-	ĺ	-		-
47	Liquefied Natural Gas Stored and Held for Processing (164.2-164.3)	-	1	-	ĺ	-		-
48	Prepayments (165)	-	1	25,342,955	ĺ	33,504,743		8,161,788
49	Advances for Gas (166-167)	-	1	-	ĺ	-		-
50	Interest and Dividends Receivable (171)	-	1	232,765	ĺ	55,987		(176,778)
51	Rents Receivable (172)	-		408,938	ĺ	526,566		117,628
52 53	Accrued Utility Revenues (173)	-		367,597,749	ĺ	351,433,216		(16,164,533)
54	Miscellaneous Current and Accrued Assets (174)	-		493	ĺ	1,709,007		1,708,514
55	Derivative Instrument Assets (175)	-		94,202,917	ĺ	7,973,218		(86,229,699)
56	(Less) Long Term Portion of Derivative Instruments Assets Derivative Instrument Assets Hedges (176)		1	- 164,406,696	ĺ	- 11,082,673		- (153,324,023)
57	(Less) Long Term Portion of Derivative Instruments Assets - Hedges	1	1	-	ĺ	11,002,073		(100,024,020)
58	//		1	-	ĺ	-		-
59					ı	i		
60			1		ĺ			
61 62			1		ĺ			
63			1		ĺ			
64		1			ĺ			
65 66					ĺ			
67					ı			
,								

So GEFERNED DESITS		COMPARATIVE BALANCE SH	LEET (ASSETS A	ND OTHER DEBITS)				
Diamontziad Delit Expenses (161)		(a)	Page No.	Beginning of Year		End of Year		(Decrease)
Tri Eutrandinny Property Josses (182.1) Eutrandinny Property Josses (182.1) Defe Regulatory Assets (182.3) Above Regulatory Assets (182.3) Prelim. Survey and Investigation Charges (Electric) (183) Prelim. Survey and Investigation Charges (183.2) Clearing Accounts (184) Temporary Facilities (186) Clearing Accounts (184) Temporary Facilities (186) Def. Loss from Disposition of Utility Ptt. (187) Def. Loss from Disposition of Utility Ptt. (187) Accountilated Deferred Income Taxes (190) Def. Loss from Disposition of Utility Ptt. (187) Accountilated Deferred Income Taxes (190) Def. Loss from Service Defect (189) Accountilated Deferred Income Taxes (190) Def. Loss from Service Defect (189) Def. Loss from Service Defect (189) Accountilated Deferred Income Taxes (190) Def. Loss from Service Defect (189) Def. Loss from Service Defect (189) Accountilated Deferred Income Taxes (190) Def. Loss from Service Defect (189) Def. Loss from Service Defect (189) Def. Loss from Disposition Charges (180) Def. Loss from								
Unincovered Plant and Requisitory Study Coats (182.2)			l l	\$ 69,730,347	\$	83,084,348	\$	13,354,001
232				-	ļ	•		-
Prelim. Survey and Investigation Charges (Electric) (183) 13,753,411 28,614,465 12,201 7 7 7 7 7 7 7 7 7			230	268,117,137		234,478,371		(33,638,766)
Fellin Sur. and Invest. Charges (Gas) (183.1-183.2)			232	5,006,761,329		5,288,350,454		281,589,125
76			-	13,753,411	1	26,614,458		12,861,047
Clearing Accounts (194) 923.512 969.650 36 Temporary Facilities (185) 233 879.175.548 710.089.401 (109.107 Temporary Facilities (185) 233 879.175.548 710.089.401 (109.107 Research, Devel. and Demonstration Expend. (189) 352.253 Uranarotical Loss on Reacquided Debt (189) 234 3,308.699.145 3,135.647.231 (173.051 Uranarotical Loss on Reacquided Debt (189) 234 3,308.699.145 3,135.647.231 (173.051 Uranarotical Loss on Reacquided Debt (189) 234 3,308.699.145 3,135.647.231 (173.051 Uranarotical Loss on Reacquided Debt (189) 234 3,308.699.145 3,135.647.231 (173.051 Uranarotical Loss on Reacquided Debt (189) 234 3,308.699.145 3,135.647.231 (173.051 Uranarotical Loss on Reacquided Debt (189) 234 3,308.699.145 3,135.647.231 (173.051 Uranarotical Loss on Reacquided Debt (189) 234 3,308.699.145 3,135.647.231 (173.051 Uranarotical Loss on Reacquided Debt (189) 234 3,308.699.145 3,135.647.231 (173.051 Uranarotical Loss on Reacquided Debt (189) 234 3,308.699.145 3,135.647.231 (173.051 Uranarotical Loss on Reacquided Debt (189) 234 3,308.699.145 3,135.647.231 (173.051 Uranarotical Loss on Reacquided Debt (189) 3,308.699.145 3,135.647.231 (173.051 Uranarotical Loss on Reacquided Debt (189) 3,308.699.145 3,135.647.231 (173.051 Uranarotical Loss on Reacquided Debt (189) 3,308.699.145 3,135.647.231 (173.051 Uranarotical Loss on Reacquided Debt (189) 3,308.699.145 3,135.647.231 (173.051 Uranarotical Loss on Reacquided Debt (189) 3,308.699.145 3,135.647.231 (173.051 Uranarotical Loss on Reacquided Debt (189) 3,308.699.145 3,135.647.231 (173.051 Uranarotical Loss on Reacquided Debt (189) 3,308.699.145 3,135.647.231 (173.051 173.051 173.051 173.051 173.051 173.051 173.051 173.051 173.051 173.051 173.051 173.051 173.051 173.051 173.051 173.051 173.051 173.051 173.051 173.051			-	-	1	-		-
Temporary Facilities (185)		Other Preliminary Survey and Investigation Charges (183.2)		-	ł	-		-
Miscellancous Deferred Debtits (169) 233 879,175,548 710,086,401 (109,107 0.00			-	923,512		959,650		36,138
Def. Losses from Disposition of Utility Pt. (187) Research, Devel. and Doministration Expend. (188) Linamortized Loss on Reacquired Device (189) Linamortized Loss on Reacquired Devel. (189) Linamortized Loss on Reacquired Loss o			-	-		-		-
Research, Devel. and Demonstration Expend. (188) 352-353 3,716,829 31,129,679 (4,587 3,716,629 3,715,647,231 (173,051 3,716,629 3,715,647,231 (173,051 3,716,629 3,716,647,231 (173,051 3,716,647,241 3,716,647,241 (173,051 3,716,647,241 3,716,647,241 (173,051 3,716,647,241 3,716			233	879,175,548		710,068,401		(169,107,147)
Description Control			-	-		•	İ	-
33 Accumulated Deferred Income Taxes (190) 234 3,008,699,145 3,135,647,231 (173,051) 234 3,008,699,145 3,135,647,231 (173,051) 235 36 86 87 87 87 89 89 99 99 99 99 99 99 99 99 99 99 99			352-353	-		-		-
### Unrecovered Purchased Gas Costs (191) ### Unrecovered Purchased			-	35,716,829		31,129,679	1	(4,587,150)
88 89 99 99 100 101 101 101 101 102 102 103 104 115 116 116 117 116 116 117 116 116 117 117			234	3,308,699,145		3,135,647,231		(173,051,914)
88 89 90 91 92 93 93 94 95 95 95 95 95 95 95		Unrecovered Purchased Gas Costs (191)	-	-		-	1	-
88 89 90 91 91 92 93 93 94 94 95 95 95 95 95 95 95 95 95 95 95 95 95			ļ				i	
88 99 99 99 99 99 99 99 99 99 99 99 99 9								
89 90 91 92 93 94 95 96 97 98 99 99 100 100 100 100 100 100 100 101 111 11			1					
91 92 93 94 95 96 97 98 99 99 1000 1001 1002 1003 1004 1005 1006 1007 1008 1009 1101 1110 1111 1112 113 114 115 116 117 118 119 120 120 121 122 123 124 125 126 127 128 129 130 131 131 132 133 133 133 133 133 133 133 134 135 136 137 107AL DEFERRED DEBITS								
92 93 94 95 96 97 98 99 99 100 101 102 103 104 105 106 107 108 119 111 111 112 1111 113 114 114 115 118 119 120 121 122 123 124 125 126 127 128 129 130 131 131 131 132 133 133 134 135 137 TOTAL DEFERRED DEBITS \$ 9,582,877,268 \$ 9,510,332,692 \$ (72,544)			i					
93 94 95 96 97 98 99 99 100 101 102 103 104 105 106 107 108 109 1110 111 111 111 111 111 111 111 11							l	
94 95 96 97 98 99 99 100 101 102 103 104 105 106 106 107 108 109 110 111 111 111 111 111 111 111 111 111 111 111 112 113 1			İ					
96 97 98 99 99 99 99 99 99 99 99 99 99 99 99								
97 98 99 99 100 101 101 102 103 104 105 106 107 108 109 110 111 111 112 113 114 115 116 117 118 119 120 121 122 122 123 124 125 126 126 127 128 129 130 131 131 131 131 131 131 131 131 131							l	
98 99 100 101 101 102 103 104 105 106 107 108 109 110 111 111 111 111 115 116 117 118 119 120 121 122 123 124 125 126 127 128 129 130 131 131 132 133 134 135 138 137 138 137 138 137 138 137 138 137 138 138 139 137 130 131 132 133 134 135 137 138 139 130 137 130 131 132 133 134 135 137 138 138 139 139 130 137 130 131 131 132 133 134 135 137 138 139 130 137 130 131 131 132 133 134 135 137 138 139 130 137 130 131 131 132 133 134 135 137 138 139 139 130 137 130 131 131 132 133 134 135 136 137 137 138 139 139 130 130 131 131 132 133 134 135 136 137 137 138 138 139 139 130 137 100 100 100 100 100 100 100 100 100 10								
99 100 101 102 103 104 105 106 107 108 109 110 111 112 113 114 115 116 117 118 119 120 120 121 122 123 124 125 126 127 128 129 130 131 131 132 133 134 135 136 137 TOTAL DEFERRED DEBITS								
100								
101 102 103 104 105 106 107 108 109 110 111 112 113 114 115 116 117 118 119 120 121 122 123 124 125 126 126 127 128 129 130 131 131 132 133 134 135 136 137 107AL DEFERRED DEBITS \$ 9,582,877,255 \$ 9,510,332,592 \$ (72,544)					ŀ			
102 103 104 105 106 107 108 109 110 111 111 112 113 114 115 116 117 118 119 120 121 122 123 124 125 126 127 128 128 129 130 131 131 132 133 134 135 136 137 138 107AL DEFERRED DEBITS \$ 9,582,877,258 \$ 9,510,332,592 \$ (72,544)								
104 105 106 107 108 109 110 111 111 111 111 115 116 117 118 119 120 121 122 123 124 125 126 127 128 129 130 131 132 133 134 135 136 137 137 138 TOTAL DEFERRED DEBITS \$ 9,582,877,258 \$ 9,510,332,592 \$ (72,544)								
105 106 107 108 109 110 111 112 113 114 115 116 117 118 119 120 121 122 122 122 123 124 125 126 127 128 129 130 131 131 131 132 133 134 135 136 137 138 TOTAL DEFERRED DEBITS \$ 9,582,877,258 \$ 9,510,332,592 \$ (72,544)								
108								
107 108 109 110 111 111 112 113 114 115 116 117 118 119 120 121 122 122 123 124 125 126 127 128 129 130 131 131 132 133 134 135 136 137 138 TOTAL DEFERRED DEBITS \$ 9,582,877,258 \$ 9,510,332,592 \$ (72,544)								
108 109 110 111 111 112 113 114 115 116 117 118 119 120 121 122 123 124 125 126 127 128 129 130 131 131 134 135 136 137 138 17OTAL DEFERRED DEBITS \$ 9,582,877,258 \$ 9,510,332,592 \$ (72,544)								
109 110 111 112 113 114 115 116 117 118 119 120 121 121 122 123 124 125 126 127 128 129 130 131 131 131 132 133 134 139 131 131 132 133 134 135 136 137 138 TOTAL DEFERRED DEBITS \$ 9,582,877,258 \$ 9,510,332,592 \$ (72,544)								
111 112 113 114 115 116 117 118 119 120 121 122 123 124 125 126 127 128 129 130 131 131 131 132 133 134 135 136 137 138 TOTAL DEFERRED DEBITS \$ 9,582,877,258 \$ 9,510,332,592 \$ (72,544)		'						
112 113 114 115 116 117 118 119 120 121 122 123 124 125 126 127 128 129 130 131 131 132 133 134 135 136 137 138 TOTAL DEFERRED DEBITS \$ 9,582,877,258 \$ 9,510,332,592 \$ (72,544)								
113 114 115 116 117 118 119 120 121 122 123 124 125 126 127 128 129 130 131 132 133 134 135 136 137 138 TOTAL DEFERRED DEBITS \$ 9,582,877,258 \$ 9,510,332,592 \$ (72,544)								
114 115 116 117 118 119 120 121 122 123 124 125 126 127 128 129 130 131 132 133 134 135 136 137 138 TOTAL DEFERRED DEBITS \$ 9,582,877,258 \$ 9,510,332,592 \$ (72,544)								
115 116 117 118 119 120 121 122 123 124 125 126 127 128 129 130 131 132 133 134 135 136 137 138 TOTAL DEFERRED DEBITS \$ 9,582,877,258 \$ 9,510,332,592 \$ (72,544)								
116							l	
118 119 120 121 122 123 124 125 126 127 128 129 130 131 132 133 134 135 136 137 138 TOTAL DEFERRED DEBITS \$ 9,582,877,258 \$ 9,510,332,592 \$ (72,544)	116							
119 120 121 121 122 123 124 125 126 127 128 129 130 131 132 133 134 135 136 137 138 TOTAL DEFERRED DEBITS \$ 9,582,877,258 \$ 9,510,332,592 \$ (72,544)								
120 121 122 123 124 125 126 127 128 129 130 131 131 132 133 134 135 136 137 138 TOTAL DEFERRED DEBITS \$ 9,582,877,258 \$ 9,510,332,592 \$ (72,544)								
121 122 123 124 125 126 127 128 129 130 131 132 133 134 135 136 137 138 TOTAL DEFERRED DEBITS \$ 9,582,877,258 \$ 9,510,332,592 \$ (72,544)								
122 123 124 125 126 127 128 129 130 131 132 133 134 135 136 137 138 TOTAL DEFERRED DEBITS \$ 9,582,877,258 \$ 9,510,332,592 \$ (72,544)			1					
124 125 126 127 128 129 130 131 131 132 133 134 135 136 137 138 TOTAL DEFERRED DEBITS \$ 9,582,877,258 \$ 9,510,332,592 \$ (72,544)			1	'				
125 126 127 128 129 130 131 132 133 134 135 136 137 138 TOTAL DEFERRED DEBITS \$ 9,582,877,258 \$ 9,510,332,592 \$ (72,544)			1					
126 127 128 129 130 131 132 133 134 135 136 137 138 TOTAL DEFERRED DEBITS \$ 9,582,877,258 \$ 9,510,332,592 \$ (72,544)			1					
127 128 129 130 131 132 133 134 135 136 137 138 TOTAL DEFERRED DEBITS \$ 9,582,877,258 \$ 9,510,332,592 \$ (72,544)			1					
128 129 130 131 131 132 133 134 135 136 137 138 TOTAL DEFERRED DEBITS \$ 9,582,877,258 \$ 9,510,332,592 \$ (72,544)			1					
129 130 131 131 132 133 134 135 136 137 138 TOTAL DEFERRED DEBITS \$ 9,582,877,258 \$ 9,510,332,592 \$ (72,544)			1					
131			1					
132 133 134 135 136 137 138 TOTAL DEFERRED DEBITS \$ 9,582,877,258 \$ 9,510,332,592 \$ (72,544)			1					
133 134 135 136 137 138 TOTAL DEFERRED DEBITS \$ 9,582,877,258 \$ 9,510,332,592 \$ (72,544)			1					
134 135 136 137 138 TOTAL DEFERRED DEBITS \$ 9,582,877,258 \$ 9,510,332,592 \$ (72,544)			1					
135 136 137 138 TOTAL DEFERRED DEBITS \$ 9,582,877,258 \$ 9,510,332,592 \$ (72,544			1					
137	135		1					
138 TOTAL DEFERRED DEBITS \$ 9,582,877,258 \$ 9,510,332,592 \$ (72,544			1	İ				
100 TOTAL ACCURA AND OTHER PROPERTY AND OTHER PROPERTY.		TOTAL DEFERRED DEBITS	+	\$ 0 582 977 250	-	9 510 322 502	*	(72 E44 CCC)
[1 02.140.301.336 3 54.564.051.985 5 1 843 693	139	TOTAL ASSETS AND OTHER DEBITS		\$ 52,740,357,998		54,584,051,985		(72,544,666) 1,843,693,987

	COMPARATIVE BALANCE SHEET	(LIABILITIES A	ND OTHER CRE	DITS)			
		Ref.	Balance at	.	Balance at		Increase/
Line	Title of Account	Page No.	Beginning of \	/ear	End of Year		(Decrease)
No.	(a)	(b)	(c)		(d)		(e)
1	PROPRIETARY CAPITAL	050.054					
2	Common Stock Issued (201) Preferred Stock Issued (204)	250-251 250-251	\$	- \$	-	\$	-
4	Capital Stock Subscribed (202, 205)	252		: I	-		-
5	Stock Liability for Conversion (203, 206)	252		-	=		-
6	Premium on Capital Stock (207)	252		-	-		-
7 8	Other Paid-In Capital (208 - 211)	253	3,725,06	7,850	3,719,304,930		(5,762,920)
9	Installments Received on Capital Stock (212) (Less) Discount on Capital Stock (213)	252 254		-	-		-
10	(Less) Capital Stock Expense (214)	254		-	-		-
11	Retained Earnings (215, 215.1, 216)	118-119	11,720,71	7,946	13,176,252,200		1,455,534,254
12	Unappropriated Undistributed Subsidiary Earnings (216.1)	118-119	4,81	0,163	4,810,163		-
13 14	(Less) Reacquired Capital Stock (217) Accumulated Other Comprehensive Income (219)	250-251	// //		-		-
15	TOTAL PROPRIETARY CAPITAL		\$ 15,444,55	9,907)	(5,624,261) 16,894,743,032		415,646 1,450,186,980
16	LONG-TERM DEBT		10,444,00	0,002 \$	10,034,740,032	¥	1,430,100,300
17	Bonds (221)	256-257	\$ 12,455,84	2,052 \$	14,104,864,916	\$	1,649,022,864
18	(Less) Reacquired Bonds (222)	256-257		-	-		-
19	Advances from Associated Companies (223)	256-257	300,00		300,000,000		-
20 21	Other Long-Term Debt (224) Unamortized Premium on Long-Term Debt (225)	256-257	1,084,30		1,218,872,609		134,571,076
22	(Less) Unamortized Discount on Long-Term Debt - Debit (226)] [24,14	6,225 4.973	2,748,937 31,752,830		(107,288) 7,607,857
23	TOTAL LONG-TERM DEBT		\$ 13,818,85	4,837 \$	15,594,733,632	\$	1,775,878,795
24	OTHER NONCURRENT LIABILITIES						
25	Obligations Under Capital Leases - Noncurrent (227)	-:-		0,457 \$		\$	(15,263,003)
26 27	Accumulated Provision for Property Insurance (228.1)	263	142,31		147,921,907		5,611,734
28	Accumulated Provision for Injuries and Damages (228.2) Accumulated Provision for Pensions and Benefits (228.3)	263 263	458,976 28,619		424,928,862 47,878,637		(34,047,819)
29	Accumulated Miscellaneous Operating Provisions (228,4)	263		8,802	(2,120)		19,259,137 (850,922)
30	Accumulated Provision for Rate Refunds (229)	-		8,308	(=, .=0)		(5,528,308)
31	LT Portion of Derivative Instrument Liabilities - Hedges		· ·	-	-		•
32_	Asset Retirement Obligations (230)		5,381,90		4,013,436,001		(1,368,467,201)
33 34	TOTAL OTHER NONCURRENT LIABILITIES CURRENT AND ACCRUED LIABILITIES		\$ 6,378,56	7,123 \$	4,979,280,741	\$	(1,399,286,382)
35	Notes Payable (231)		\$	- \$		\$	
36	Accounts Payable (232)	ĺ -	1,429,05		1,196,355,303	*	(232,698,901)
37	Notes Payable to Associated Companies (233)	-	1,232,74		667,578,000		(565,169,000)
38	Accounts Payable to Associated Companies (234)	-	232,98		219,096,810		(13,885,100)
39 40	Customer Deposits (235) Taxes Accrued (236)	- 262-263	83,74		99,125,977		15,385,837
41	Interest Accrued (237)	202-203	195,466 119,779		254,322,652 178,079,375		58,855,792 58,299,876
42	Dividends Declared (238)	-		-	-		-
43	Matured Long-Term Debt (239)	-		-	•		-
44	Matured Interest (240)	-			-		.
45 46	Tax Collections Payable (241) Miscellaneous Current and Accrued Liabilities (242)	-	22,330		23,634,523		1,298,376
47	Obligations Under Capital Leases - Current (243)	:	432,10 20,61		457,509,669 21,834,038		25,402,193 1,217,465
48	Derivative Instrument Liabilities (244)	_	20,0 **	-	15,835,053		15,835,053
49	(Less) LT Portion of Derivative Instrument Liabilities	-		-	-		-
50	Derivative Instrument Liabilities - Hedges (245)		84,193	3,024	143,548,835		59,355,811
51	(Less) LT Portion of Derivative Instrument Liabilities - Hedges]		-	-		-
52 53		ļ					
54							
55				ļ			
56							
57							
58 59		i		}			
60		l					
61			l				
62							
63	TOTAL CURRENT AND ACCRUSE LABOURS					<u> </u>	1000 100
64 65	TOTAL CURRENT AND ACCRUED LIABILITIES DEFERRED CREDITS		\$ 3,853,022	2,833 \$	3,276,920,235	\$	(576,102,598)
66	Customer Advances for Construction (252)	-	\$	- \$	168,770	\$	168,770
67	Accumulated Deferred Investment Tax Credits (255)	266-267	300,444		301,387,492	l	943,430
68	Deferred Gains from Disposition of Utility Plant (256)			-	· · · · · -		-
69	Other Deferred Credits (253)	269	780,840		929,480,142		148,639,384
		278	4,703,608	0,464	5,097,873,471		394,267,007
70	Other Regulatory Liabilities (254)		.,,.	_ 1	_		_
	Unamortized Gain on Reacquired Debt (257) Accumulated Deferred Income Taxes (281 - 283)	269		5.869	7,509,464,470		- 48.998.601
70 71	Unamortized Gain on Reacquired Debt (257)		7,460,469 \$ 13,245,35 \$ 52,740,35	7,153 \$			48,998,601 593,017,192 1,843,693,987

INVESTMENTS (Account 123, 124, 136)

- 1. Report below investments in Account 123, Investments in Associated Companies, 124, Other investments and 136, Temporary Cash Investments. 2. Provide a subheading for each account and list
- thereunder the information called for, observing the instructions below.
- 3. Investment in Securities List and describe each security owned, giving name of issuer, date acquired and date of maturity. For bonds give principal amount, date of issue, maturity and interest rate. For capital stock, including capital stock of respondent reacquired under a definite plan for resale pursuant to authorization by the Board of Directors, and included in Account 124, Other Invest-

- ments; state number of shares, class and series of stock. Minor investments may be grouped by classes. Investments included in Account 136, Temporary Cash Investments, also may be grouped by classes.
- Investment Advances Report separately for each person or company the amounts of loans or investment advances which are properly includable in Account 123. Advances subject to repayment currently should be included in Account 145 and 146. With respect to each advance show whether the advance is a note or open account. Each note should be listed giving date of issuance, maturity date and specifying whether note is renewal. Designate any advances due from officers, directors, stockholders, or employees. Include amounts reported in schedule 210B.

		<u> </u>		
Line No.	Description of Investment	Book Cost * Beginning of Year	Purchases or Additions During Year	Sales or Other Dispositions During Year
	(a)	(b)	(c)	(d)
1 2 3 4	Investments in Associated Companies - Account 123	See Duke Energy Carolinas, LL FERC Form 1, Pages 224 - 225	c.	
5 6 7	Other Investments - Account 124			
8 9 10 11 12	Business Development Corporation of SC - Common Stock - 1959-1964	80,000		
13 14 15 16	Other - Stocks - Various Dates - Notes/Bonds - Various Dates	848 13,522		
17 18 19 20 21 22	Other Assets	1,869	11	
23 24 25 26	Total Account 124	96,239	11	-
27 28 29	Temporary Cash Investments - Account 136 (1)	_		
30	Short Term Securities	-	-	-
32 33 34	Total Account 136	_	-	-
35 36 37				
38 39 40 41				
42 43 44 45				
46 47 48 49				
50 51 52 53	·			
54 55				

INVESTMENTS (Account 123, 124, 136)

- For any securities, notes or accounts that were pledged designate such securities, notes, or accounts and in a footnote, and state the name of pledgee and purpose of the pledge.
- of the pieage.

 6. If Commission approval was required for any advance made or security acquired, designate such fact and in a footnote and give name of Commission, date of authorization, and case or docket number.

 7. Interest and dividend revenues from investments should
- be reported in column (g), including such revenues from securities disposed of during the year.
- 8. In column (h) report each investment disposed of during the year the gain or loss represented by the difference between cost of the investment (or the other amount at

which carried in the books of account if different from cost) and the selling price therefor, not including any dividend or interest adjustment includable in column (g).

*If book cost is different to respondent, give cost to respondent in a footnote and explain the difference.

Principal Amount or Number of Shares End of Year (e)	Book Cost * End of Year (f)	Revenues For Year (g)	Gain or Loss from Investment Disposed of (h)	Line No.
	·			1 2 3 4 5 6 7
8,000	80,000	-	-	9 10 11 12
848 13,522	848 13,522	:	-	13 14 15 16
	1,880			17 18 19 20 21 22 23
22,370	96,249	-		24 25
-	-		-	26 27 28 29 30 31
-	-	-	-	32 33
			•	34 35 36 37 38 39 40 41 42 43 44 45 46 47 48 49 50 51 52 53 54 55

PRODUCTION FUEL AND OIL STOCKS (Included in Account 151)

- Report below the information called for concerning production fuel and oil stocks.
- Show quantities in tons of 2000 lb., barrels (42 gals), or Mcf., whichever unit of quantity is applicable.
- Each kind of coal or oil should be shown separately.
- 4. If the respondent obtained any of its fuel from its own coal mines or oil or gas lands or leases or from affiliated companies, a statement should be submitted showing the quantity of such fuel so obtained, the quantity used, and quantity on hand, and cost of the fuel classified as to the nature of the costs and expenses incurred with appropriate adjustment for the inventories at beginning and end of year.

İ		KINDS OF FUEL AND OIL						
			Steam	n Coal	Fuel	Oil	Natural Gas	
Line No.	ltem	Cost	Quantity	Cost	Quantity	Cost	Quantity	Cost
110.	(a)	(b)	(c)	(d)	(e)	(f)	(g)	(h)
1 2 3	On hand beginning of year	290,008,826	2,642,124	252,816,595	310,211	30,474,911	1,107,340	6,717,320
4 5	Received during year	1,644,595,172	4,109,960	513,412,019	155,455	21,566,161	225,511,226	1,109,616,992
6 7	TOTAL ON HAND	1,934,603,998	6,752,084	766,228,614	465,666	52,041,072	226,618,566	1,116,334,312
8 9	Used during year (specify department)	xxxxxx	xxxxx	xxxxx	xxxxx	XXXXX	xxxxx	xxxxx
10 11	Electric Production	1,522,704,258	3,621,838	402,470,111	50,681	5,963,894	225,820,670	1,114,270,253
12 13 14	Miscellaneous	496,203	-	-	3,973	496,203	-	-
15 16 17								
18 19	Sold or transferred							
20 21 22	TOTAL DISPOSED OF	1,523,200,461	3,621,838	402,470,111	54,654	6,460,097	225,820,670	1,114,270,253
23 24	BALANCE END OF YEAR	411,403,537	3,130,246	363,758,503	411,012	45,580,975	797,896	2,064,059
25		<u> </u>		<u> </u>	<u> </u>			<u> </u>

NOTE 1: The information on this page includes natural gas and coal stock, including off-site terminals and storage. Natural gas unit of quantity is MBTU.

28 NOTE 2: Piedmont Natural Gas, acquired by Duke Energy on 10/3/2016, is an affiliate of Duke Energy Carolina. The quantity received and used for electric production during the year was 5,000 MBTU. The cost for received natural gas and natural gas used for electric production was \$34,318,846. The cost 31 represents physical supply and pipeline transportation.

33 NOTE 3: Natural Gas data reflected at 100% ownership.

NOTE 4: Natural Gas received and used in 2023 includes Biogas in the amount of \$543,159. 35

36

26

27

32

ACCUMULATED PROVISION FOR UNCOLLECTIBLE ACCOUNTS-CR. (Account 144)

- Report below the information called for concerning this accumulated provision.
 Explain any important adjustments of subaccounts.
 Entries with respect to officers and employees shall not include items for utility services.

Line No. Ham				Merchandise			
No. (a) (b) (C) Employees (c) (d) (e) (T) (d) (e) (T) (d) (e) (T) (d) (e) (T) (d) (e) (T) (e) (e) (f) (e) (f) (e) (f) (e) (f) (f) (f) (f) (f) (f) (f) (f) (f) (f	١		Utility	Jobbing and	Officers		
(a) (b) (c) (c) (d) (d) (d) (d) (d) (d) (d) (d) (d) (d	Line	ltem	Customers	Contract	and	Other*	Total
December of the polyments of Year (20,000,000) (20,000,00	NO.	(6)	(6)	Work (a)	Employees	(2)	6
2 Provision for Uncollocibilities (20,000,000) 7,498,537 (12,933,46 data and a End of Year 44,000,000 data,000,000 ,000 data,000 d		(a)	(0)	(C)	(a)	(e)	(i)
2 Provision for Uncollocibilities (20,000,000) 7,498,537 (12,933,46 data and a End of Year 44,000,000 data,000,000 ,000 data,000 d	1	Balance at Beginning of Year	64,000,000			4.311.242	68.311.242
3 Balanco at End of Year 44,000,000 11,807,779 55,897,77 6 6 6 7 7 7 8 9 9 9 10 10 10 10 10 10 10 10 10 10 10 10 10	2	Provision for Uncollectibles	(20,000,000)			7,496,537	(12,503,463
4 6 8 9 9 10 10 11 11 12 13 13 14 14 15 16 16 16 16 16 16 16 16 16 16 16 16 16	3	Balance at End of Year	44,000,000			11,807,779	55,807,779
6 7 8 8 9 9 9 10 11 11 12 13 14 14 15 15 15 15 15 15 15 15 15 15 15 15 15	4						
7 8 9 9 9 9 9 9 9 9 9 9 9 9 9 9 9 9 9 9	5					•	
6 9 9 10 10 10 11 12 12 12 12 12 13 14 14 15 16 16 17 18 18 18 18 18 18 18 18 18 18 18 18 18	7						
9 1 1 1 1 1 1 1 1 1 1 1 1 1 1 1 1 1 1 1	8						
10 11 12 13 14 15 15 15 15 15 15 15	9						
12 13 14 15 16 16 16 16 16 16 16	10	į					
13	11						
14 15 16 17 18 18 19 19 19 19 19 19	12						
15 16 17 18 19 19 19 19 19 19 19	13						
16	15						
17 18 19 20 21 22 22 22 22 22 22	16		j				1
18	17						
20 21 22 23 24 25 26 26 27 28 29 29 29 29 29 29 29	18						
21	19						
22 23 24 25 26 27 28 29 30 31 32 33 34 35 36 37 38 39 40 41 42 43 44 45 46 46 46 46 47 48 49 50 55 55 55 55 55 55 5	20						
23 24 25 26 27 28 29 29 20 20 20 20 20 20	21						
24 25 26 27 28 29 30 31 32 33 34 35 36 37 38 39 40 41 42 43 44 45 46 46 47 48 49 50 51 52 53 55 55 55 55 55 55	23						
26 27 28 29 30 31 32 33 34 35 36 37 38 39 40 41 42 42 43 44 45 46 47 48 49 55 55 55 55 55 55 55	24						
27	25						
28 29 30 31 32 33 34 35 36 37 38 39 40 41 41 42 43 44 45 46 47 48 49 55 55 55 55 55 55 55	26						
29 30 31 32 33 34 35 36 37 38 39 40 41 42 43 44 44 44 45 46 47 48 49 50 51 52 53 54 55 55 55 55 55 55	27						
30 31 32 33 34 35 36 37 38 39 40 41 42 43 44 45 46 47 48 49 50 51 55 55 55 55 55 55	29						
31 32 33 34 35 36 37 38 39 40 41 42 42 44 45 46 47 48 49 49 55 55 55 55 55 55	30						
33 34 35 36 37 38 39 40 41 42 43 44 45 46 47 48 49 49 40 50 50 51 52 53 54 55 55 56 56 56 56 56	31						
34 35 36 37 38 39 40 41 42 42 43 44 45 46 47 48 49 50 51 52 53 54 55 55 55 55 55 55	32						
35 36 37 38 39 40 41 42 43 44 45 46 47 48 49 49 49 55 55 55 55 55	33				ı		
36	34						
37 38 39 40 40 41 42 42 43 44 45 46 47 48 49 50 50 55 55 55 55 56 57 55 56 66 60 61 62 62 63 64 66 65 66 66 67 68 69 69 70	36						
38 40 40 41 42 43 44 45 46 47 48 49 50 51 52 53 54 55 66 60 61 62 63 64 65 66 67 68 69 70	37						
40 41 42 43 44 45 46 47 48 49 50 51 52 53 53 55 56 57 58 60 61 62 63 64 65 66 67 68 69 70	38						
41 42 43 44 45 46 47 48 49 50 51 52 53 54 55 56 57 58 60 61 62 63 64 65 66 67 68 69 70	39						
42 43 44 45 46 47 48 49 50 51 52 53 54 55 56 57 58 59 60 61 62 63 64 65 66 67 68 69 70	40						
43 44 45 46 47 48 49 50 51 52 53 54 55 56 57 58 69 60 61 62 63 64 65 66 67 68 69 70	41						
44 45 46 47 48 49 50 51 52 53 54 55 56 57 58 59 60 61 62 63 64 65 66 67 68 69 70	43						
45 46 47 48 49 550 51 52 53 54 555 56 57 58 59 60 61 62 63 64 65 66 66 67 68 69 70	44						
47 48 49 50 51 52 53 54 55 56 57 58 59 60 61 62 63 84 65 66 67 68 69 70	45						
48	46						
49 50 51 52 53 54 55 56 57 58 59 60 61 62 63 64 65 66 67 68 69 70	47						
50 51 52 53 54 55 56 57 58 59 60 61 62 63 64 65 66 67 68 69 70	⁴⁸ ₄α						
51 52 53 54 55 56 57 58 60 61 62 63 64 64 65 66 67 68 69 70	50						
53 54 55 56 57 58 60 61 62 63 64 65 66 67 68 69 70	51						
54 55 56 57 58 59 60 61 62 63 64 65 66 67 68 69 70	52						
55 56 57 58 59 60 61 62 63 64 65 66 67 68 69 70	53						
56 57 58 60 61 62 63 64 65 66 66 67 68 69 70	55						
57 58 59 60 61 62 63 64 65 66 67 68 69 70	56						
59 60 61 62 63 64 65 66 67 68 69 70	57						
60 61 62 63 64 65 66 67 68 69 70	58	•			!		
61 62 63 64 65 66 67 68 69 70	59						
62 63 64 65 66 66 67 68 69 70							
63 64 65 66 67 68 69 70							
64 65 66 67 68 69 70	63						;
66 67 68 69 70	64						
67 68 69 70							
68 69 70	66						
69 70							
70	69						
71 Represents the reserve for non-customer related receivables.	70						
	71	* Represents the reserve for non-customer related receivable	es.				

MISCELLANEOUS CURRENT AND ACCRUED ASSETS (Account 174)

1. Give description and amount of current and accrued amounts as of end of year.

Current Portion Mark Comment Assets \$ 1,702,7	Line No.	item (a)	Balance End of ye (b)	ear
5 6 6 7 7 9 9 9 9 9 9 9 9 9 9 9 9 9 9 9 9	1	Current Portion Mark To Market Interest Rate Swap	\$ 1,708	8,70
5 6 6 7 7 9 9 9 9 9 9 9 9 9 9 9 9 9 9 9 9	2	Inventory Reserve		24
5 6 6 7 7 9 9 9 9 9 9 9 9 9 9 9 9 9 9 9 9	4	Out of Out of Assets		ь
9 9 9 9 9 9 9 9 9 9 9 9 9 9 9 9 9 9 9	5			
9 9 9 9 9 9 9 9 9 9 9 9 9 9 9 9 9 9 9	6			
9 0 1 1 1 1 1 1 1 1 1 1 1 1 1 1 1 1 1 1	8			
111 12 13 14 15 15 15 15 15 15 15	9			
121 131 141 145 145 146 147 147 148 148 148 148 148 148 148 148 148 148	10			
131 144 156 167 178 189 189 189 189 189 189 189 189 189 18	11 12			
15	13			
161 17 18 18 19 10 20 20 21 22 22 23 24 24 25 26 26 27 28 28 28 28 28 28 28 28 28 28 28 28 28	14			
178 189 190	15 16			
18	17			
202 12 12 12 12 12 12 12	18			
212	19 20	•		
22	21			
25 26 27 28 28 29 20 20 20 20 20 20 20 20 20 20 20 20 20	22			
26 27 28 28 29 30 30 31 32 32 33 34 34 35 36 36 37 38 39 30 50 50 50 50 50 50 50 50 50 50 50 50 50	23 24			
28	25	,		
28 29 30 31 31 32 33 33 34 34 35 36 37 38 38 39 30 30 31 31 31 31 31 31 31 31 31 31 31 31 31	26			
20	27			
31	28 29			
31	30			
33 34 35 36 37 38 39 40 41 42 43 44 45 56 57 58 59 50 57 58 59 50 57 58 59 50 57 58 59 50 57 58 59 50 57 58 59 50 57 58 59 50 57 58 59 50 57 58 59 50 57 58 59 50 57 58 59 50 57 58 59 50 57 58 59 59 50 57 58 59 59 50 50 57 58 59 59 50 50 57 58 59 59 50 50 50 50 50 50 50 50	31			
34	32 33			
55 36 37 38 39 40 41 42 43 44 44 45 46 47 48 49 50 51 52 53 55 56 57 58 59 50 51 52 53 53 54 55 56 57 58 59 50 51 52 53 53 54 55 56 57 58 59 50 51 52 53 53 54 55 56 57 58 59 50 51 52 53 53 54 55 56 57 58 59 50 51 52 53 53 54 55 56 57 58 59 50 51 52 53 53 54 55 56 57 58 59 50 51 52 53 53 54 55 56 57 58 59 50 50 50 50 50 50 50	34			
37	35			
38	36 37			
99 40 41 41 42 42 43 44 45 46 46 47 47 48 49 49 49 49 49 49 49 49 49 49 49 49 49	38			
41	39			
122 133 144 145 146 147 148 149 150 151	40			
43	41 42			
45 46 47 48 49 50 50 50 50 50 50 50 50 50 50 50 50 50	43			
46 47 48 49 50 50 51 52 53 54 54 55 56 57 58 59 50 50 51 52 53 54 55 56 56 57 58 59 50 50 51 52 53 54 55 56 57 58 59 50 50 51 52 53 54 55 56 57 58 59 50 50 51 51 52 53 54 55 56 57 58 59 50 50 51 51 51 51 51 51 51 51 51 51 51 51 51	44			
47 48 48 49 50 50 51 52 53 54 55 56 56 56 56 56 56 56 56 57 58 58 59 50 50 51 52 53 54 55 56 56 57 58 58 59 50 50 51 51 52 51 51 51 51 51 51 51 51 51 51 51 51 51	45 46			
49	47		1	
50 51 52 53 54 55 56 65 67 58 59 50 61 62 63 63 64 65 65 65 66 67 78 88 89 90 90 91 91 91 91 91 91 91 91 91 91	48 40			
51	+9 50			
53 54 55 56 57 58 59 60 61 62 63 63 64 65 66 67 68 69 69	51			
54	52			
55	54			
57 58 59 50 61 52 53 64 55 66 67 78 88	55			
58	56			
59	o/ 58			
50 51 52 52 53 53 54 55 55 56 56 57 58 59 50 50 50 50 50 50 50 50 50 50 50 50 50	59			
52 53 54 55 56 66 67 78 88 89 70	30			
63 64 65 66 67 78 88 69 70	62			
64 55 66 67 76 88 89 70	33			
56 57 58 69 70	34			
57 58 69 70 71	66 66			
68	37			
70 71 71 72 73 74 75 76 76 76 76 76 76 76	86			
71	39 7∩			
	70 71			

PRELIMINARY SURVEY AND INVESTIGATION CHARGES (Account 183)

- Report below particulars concerning the cost of plans, surveys, and investigations made for the purpose of determining the feasibility of projects under contemplation.
- 2. Minor items may be grouped by classes. Show the number of items in each group.

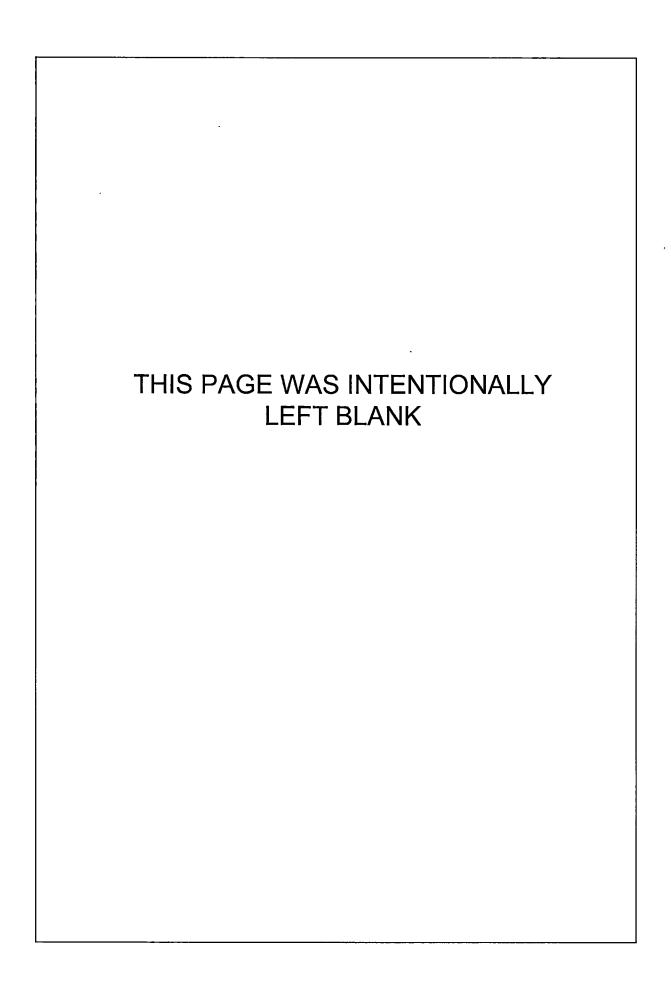
					1	
		Balance	•		Credits	Balance
Line	Description and Purpose	Beginning	Debits	Account	Amount	End of
No.	of Project	of Year	Dobits	Charged	7 THOUSE	Year
	(a)	(b)	(c)	(d)	(e)	(f)
	\- '	(-/	(-/	`-'		(.)
1	316b Rule Compliance Carolinas West	1,080,452	-		-	1,080,452
2	Distributed Energy Resource Projects		6,831,362	0107000, 0923000,	(e 226 200)	
1 1	 ,	2,143,307		0920000	(6,226,288)	2,748,380
3 -	316b Rule Compliance Carolinas East	1,851,289	164,173		-	2,015,462
4	Bad Creek II Study	4,312,419	5,381,221		-	9,693,640
5	Simple Cycle CT Study / Buck & Mill Creek Combined Cycle studie		1,272,263		-	2,190,932
6	Clemson University combined heat and power	158148.35	0		0	158148.35
7	Marshall 316b Study	154,140	-		-	154,140
8 9	Dan River 316 (b) Studies	102,466	-		- 1	102,466
10	Dan River 316b Study Buck CC 316(b) Studies	86,082	-		-	86,082
11	Dee removing bottlenecks in the backbone	52,747 2,286,708	4 062 570	0107000, 0588100	(2 450 752)	52,747
12	Distributed energy studies battery storage	2,266,706	1,063,570 2,795,973	0107000, 0588100	(2,458,752)	891,526 543,452
13	DEC onshore wind study	11,825	90,279	0107000	(2,460,809)	102,105
14	MNS stretch power uprate study	311,958	2,560,179			2,872,137
15	MNS reactor head assembly study	46,034	2,555,170	0524000	(46,039)	(5)
16	Louisiana Pacific	30,150	238,866		,,,,,,,	269,016
17	Buck CC LNG Study		501,479		_	501,479
18	Charlotte Metro	- !	16,339			16,339
19	CNS U1 Stretch Power Uprate Study	- 1	191,217		- 1	191,217
20	Cliffside 06 firing on wood and oil study	-	49,522		-	49,522
21	Monroe Energy Storage Study	- 1	517,174		- 1	517,174
22	Fleet Modernization Study	-	62,322		-	62,322
23	New Nuclear Generation - Site 05 Study	-	80,009		- 1	80,009
24	New Nuclear Generation - Site 02 Study	-	225,185		-	225,185
25 26	New Nuclear Generation - Site 03 Study	-	191,118		-	191,118
26	New Nuclear Generation - Site 05 Study ONS Uprate Project Study	-	80,009		-	80,009
28	Queens Creek GSU Transformer Replacement Study	-	1,707,578		-	1,707,578
29	Queens Creek 950 Transformer Replacement Study	-	17,709		-	17,709
30	Miscellaneous projects with a beginning and or ending balance less	(1,271)	15,389			44 440
31	miscendificate projects that a beginning and or ending balance less	(1,271)	10,000			14,118
32				İ	1	
33					1	
34					1	
35						
36						
37						
38						
39						
40						
41						
42 43						
44						
45						
46						
47						
48						
49						
50						
51						
52						
53						
54		l				
55						
56		l				
57						
58 59		l				
60						
61		l				
62						
63						
64						
65						
66						
67						
68		 				
69						
70						
71	TOTAL	40 === :::			1,,,,,,,,	
72	TOTAL	13,753,411	24,052,935		(11,191,887)	26,614,458

DEFERRED LOSSES FROM DISPOSITION OF UTILITY PLANT (Account 187)

- 1. In column (a) give a brief description of property creating the deferred loss and the date the loss was recognized. Identify items by department where applicable.
- 2. Losses on property with an original cost of less than \$50,000 may be grouped. The number of items making up the grouped amount shall be be reported in column (a).

3. In column (b) give the date of Commission approval of journal entries. Where approval has not been received, give explanation following the respective item in column (a). (See account 187, Deferred Losses From Sale of Utility Plant.)

	.,,,,,,,,,,,,,,,,,,,,,,,,,,,,,,,,,,,,,,			 	r		
Line	Description of Property	Date J.E.	Total Amount	Balance Beginning	Curren		Balance
No.		Approved	of Loss	of Year	Amortizations to Acc. 411.7	Additional Losses	End of Year
	(a)	(b)	(c)	(d)	(e)	(f)	(g)
1	Not Applicable						
2 3 4	,						
5							
6 7							
8							
9 10							
11 12							
13							
14 15							
18 17							
18 19							
20							
21 22							
23 24				:			
25 26							
27							
28 29							
30 31							
32							
33 34							
35 36							
37 38							
39							
40 41							
42 43							
44 45							
46							
47 48							
49 50				}			
51							
52 53 54							
I 55							
56 57							
58							
59 60							
61 62							
63 64							
65							
66	TOTAL						



..... DUKE ENERGY CAROLINAS, LLC......

.....Year Ended December 31, 2023

UNAMORTIZED LOSS AND GAIN ON REACQUIRED DEBT (Accounts 189, 257)

- 1. Report under separate sub-headings for Unamortized Loss and Unamortized Gain on Reacquired Debt, particulars of gain and loss on reacquisition applicable to each class and series of long-term debt, including maturity date. If a gain or loss resulted from a refunding transaction, include also the maturity date of the new issue.
- 2. In column (c) show the principal amount of bonds or other long-term debt reacquired.
- 3. In column (d) show the net gain or net loss realized on each debt acquisition as computed in accordance with General Instruction 17 of the Uniform Systems of Accounts.
- 4. Show loss amounts in red or by enclosure in parentheses.
- 5. Explain any debits and credits other than amortization debited to account 428.1, Amortization of Loss on Reacquired Debt or credited to account 429.1, Amortization of Gain on Reacquired Debt-Credit.

_					 	 _		
Line No.	Designation of Long-term Debt	Date Reacquired	Princ. Amt. of Debt Reacquired	Net Gain or Net Loss	Balance Beginning of Year	Debits During Year	Credits Durlng Year	Balance End of Year
	(a)	(b)	(c)	(a)	(e)	n	(g)	(h)
1								
2	(1) \$175,000,000 9%	03-25-93	175,000,000	(12,558,558)	63,647	-	63,647	0
3	Bonds due 05-01-16						:	
4	Refunded with a							
5 6	portion of							
7	\$200,000,000 7 3/8%							
8	Bonds due 03-01-23 issued on 03-09-93,							
9	issued on 03-09-93.							
10	(2) \$125,146,000 of	07-28-93	125,146,000	(23,239,676)	5,569,373		500.440	5 000 050
11	\$150,000,000 10 1/8%	08-05-93	125,146,000	(23,239,070)	5,569,573	-	530,416	5,038,956
12	Bonds due 05-01-20	00-03-93						
13	Refunded with a							
14	portion of							
15	\$150,000,000 7%							
16	Bonds due 07-01-33							
17	issued on 07-27-93.							
18								
19	(3) \$100,000,000 7 1/2%	10-08-02	100,000,000	(5,704,292)	1,694,643	_	173,119	1,521,524
20	Series B 1st & Refunding Mortgage							.,,
21	Refunded with a portion of							
22	\$350,000,000 6.45%							
23	Bonds due 10-15-32	1						
24	Redeemed 11-14-02							
25							•	
26	(4) \$153,018,000 of	08-11-93	153,018,000	(24,434,709)	433,402	-	433,402	0
27	\$200,000,000 9 5/8%	08-19-93					i	
28	Series B Bonds due 02-01-20							
29	Refunded with a							
30	portion of	1					}	
31	\$200,000,000 6 7/8%							
32 33	Bonds due 08-01-23 issued on 08-17-93.							
33 34	issued on 08-17-93.						ŀ	
35	(5) \$150,000,000 8 1/2%	09-20-93	150,000,000	(10,635,305)	785,184		202.040	404.040
36	Bonds due 02-01-17	09-20-93	150,000,000	(10,635,305)	700,104	-	303,942	481,242
37	Refunded with							
38	\$150,000,000 6 3/4%							
39	Bonds due 08-01-25							
40	issued on 08-24-93.						1	
41								
42	(6) \$24,854,000 10 1/8%	05-12-95	24,854,000	(2,154,954)	147,838		65,706	82,132
43	Bonds due 05-01-20		,, ,,	, ,	,566		33,.33	52,102
44	Refunded with a portion of							
45	\$78,000,000 of Bonds							İ
46	issued on 04/19/95-04/20/95							
47	through Medium Term Note							
48	Facility with rates varying							
49	from 8.27% to 8.30%							
50	Maturing on 04-01-25						1	

Page 222B

UNAMORTIZED LOSS AND GAIN ON REACQUIRED DEBT (Accounts 189, 257)

- Report under separate sub-headings for Unamortized Loss and Unamortized Gain on Reacquired Debt, particulars of gain and loss on reacquisition applicable to each class and series of long-term debt, including maturity date. If a gain or loss resulted from a refunding transaction, include also the maturity date of the new issue.
- In column (c) show the principal amount of bonds or other long-term debt reacquired.
- In column (d) show the net gain or net loss realized on each debt acquisition as computed in accordance with General Instruction 17 of the Uniform Systems of Accounts.
- Show loss amounts in red or by enclosure in parentheses.
- Explain any debits and credits other than amortization debited to account 428.1, Amortization of Loss on Reacquired Debt or credited to account 429.1, Amortization of Gain on Reacquired Debt-Credit.

Line No.	Designation of Long-term Debt	Date Reacquired	Princ. Amt. of Debt Reacquired	Net Gain or Net Loss	Balance Beginning of Year	Debits During Year	Credits During Year	Balance End of Year
	(a)	(b)	(c)	(d)	(e)	(1)	(g)	(h)
1 2	Unamortized Losses							
3	(Account 189), cont.							
4	(7) \$46,982,000 9 5/8%	05-12-95	46,982,000	(3,866,856)	265,315		117,918	147,397
5	Bonds due 02-01-20	03-12-53	40,302,000	(3,000,030)	203,310	•	117,910	147,39
6	Refunded with a portion of							
7	\$78,000,000 of Bonds	!						
8	issued on 04/19/95-04/20/95	l i						
9	through Medium Term Note	1						
10	Facility with rates varying							
11	from 8.27% to 8.30%	i i						
12	Maturing on 04-01-25							
13		1			1			
14 15	(8) \$200,000,000 7%	12-31-98	200,000,000	(6,251,004)	674,853	•	114,060	560,79
16	Bonds due 09-01-2005							
17	Refunded with a portion of the proceeds of \$300,000,000 and							
18	\$200,000,000 of 6% senior unsecured	1						
19	notes due 12/1/2028, issued 12/98	1 1						
20	and 1/99 respectively							
21								
22	(9) \$200,000,000 7.375%	12-31-98	200,000,000	(12,300,206)	1,327,917	_	224,437	1,103,48
23	Bonds due 12-01-2028	1		, , , , ,	, ,		,	.,,
24	Refunded with a portion of the							
25	proceeds of \$300,000,000 and	1 1		į				
26	\$200,000,000 of senior unsecured							
27	notes issued 12/98 and 1/99	,						
28	respectively							
29 30	(10) \$3,000,000 7.37%	12-31-98	2 222 222	(00.410)	2.552			
31	Bonds due 02-02-2004	12-31-90	3,000,000	(88,440)	9,550	•	1,614	7,93
32	Refunded with a portion of the							
33	proceeds of \$300,000,000 and							
34	\$200,000,000 of 6% senior unsecured							
35	notes due 12/1/2028, issued 12/98		•					
36	and 1/99 respectively		·					
37								
38	(11) \$8,000,000 7.40%	12-31-98	8,000,000	(236,800)	25,563	-	4,320	21,24
39	Bonds due 02-10-2004							
40	Refunded with a portion of the							
41	proceeds of \$300,000,000 and							
42 43	\$200,000,000 of 6% senior unsecured							~
43 44	notes due 12/1/2028, issued 12/98 and 1/99 respectively							
45	and has respectively							
46							}	
47								
48								
49								
50	1	1	i					

Page 222B.1

UNAMORTIZED LOSS AND GAIN ON REACQUIRED DEBT (Accounts 189, 257)

- 1. Report under separate sub-headings for Unamortized Loss and Unamortized Gain on Reacquired Debt, particulars of gain and loss on reacquisition applicable to each class and series of long-term debt, including maturity date. If a gain or loss resulted from a refunding transaction, include also the maturity date of the new issue.
- 2. In column (c) show the principal amount of bonds or other long-term debt reacquired.
- 3. In column (d) show the net gain or net loss realized on each debt acquisition as computed in accordance with General Instruction 17 of the Uniform Systems of Accounts.
- 4. Show loss amounts in red or by enclosure in parentheses.
- 5. Explain any debits and credits other than amortization debited to account 428.1, Amortization of Loss on Reacquired Debt or credited to account 429.1, Amortization of Gain on Reacquired Debt-Credit.

Line No.	Designation of Long-term Debt	Date Reacquired	Princ. Amt. of Debt Reacquired	Net Gain or Net Loss	Balance Beginning of Year	Debits During Year	Credits During Year	Balance End of Year
	(a)	(p)	(c)	(d)	(e)	(f)	(g)	(h)
1	Unamortized Losses							
2	(Account 189), cont.							
3	İ							
4	(12) \$50,000,000 7.38%	12-31-98	50,000,000	(1,476,000)	159,357	-	26,934	132,424
5 6	Bonds due 02-10-2004							
7	Refunded with a portion of the proceeds of \$300,000,000 and							
8	\$200,000,000 of 6% senior unsecured							
9	notes due 12/1/2028, issued 12/98							
10	and 1/99 respectively							
11								
12	(13) \$39,000,000 7.41%	12-31-98	39,000,000	(1,155,960)	124,782	_	21,090	103,692
13	Bonds due 12-01-2028		,,	(.,,,,,	,		21,000	100,001
14	Refunded with a portion of the							
15	proceeds of \$300,000,000 and							
16	\$200,000,000 of 6% senior unsecured			ľ				
17	notes due 12/1/2028, issued 12/98			ŀ				
18	and 1/99 respectively							
19								
20	(14) \$17,000,000 7.875%	06-25-99	17,000,000	(688,554)	33,630	•	25,222	8,407
21	Bonds Due 05-1-24		i					
22	The original bond issue was							
23	\$150,000,000. After the partial							
24	repurchase, \$133,000,000,							
25	remains outstanding	1						
26	/45) 6490 000 000 T 7/0W	07.00.04	400 000 000	/2 222 T/O				
27 28	(15) \$133,000,000 7 7/8% Bonds due 05-01-24	07-02-01	133,000,000	(8,020,719)	426,082	•	319,562	106,521
20 29	Bonds due 05-01-24							
30	(16) \$50,000,000 8.27%	07-02-01	50,000,000	(3,401,336)	293,152		130,290	162,862
31	Med Term Notes due 04-01-25	07-02-01	30,000,000	(3,401,330)	233,132	-	130,230	102,002
32								
33	(17) \$21,000,000 8,27%	07-02-01	21,000,000	(1,427,722)	123,052	_	54,690	68,362
34	Med Term Notes due 04-01-25		,,	(1,1)	,		2.,000	00,002
35			ľ				;	
36	(18) \$2,000,000 8.28%	07-02-01	2,000,000	(136,099)	11,732	-	5,214	6,518
37	Med Term Notes due 04-01-25							
38								
39	(19) \$5,000,000 8.30%	07-02-01	5,000,000	(340,978)	29,391	-	13,062	16,328
40	Med Term Notes due 04-01-25							
41								
42	(20) \$250,000,000 6.458%	10-08-02	250,000,000	(36,004,604)	10,667,011	-	1,089,706	9,577,305
43 44	Series B 1st & Refunding Mortgage							
44 45	Refunded with a portion of \$350,000,000 6,45%]						
45 46	Bonds due 10-15-32		1					
47	Redeemed 11-14-02	[
48	repurchase, \$133,000,000,							-
49	remains outstanding]						
50		1						

Page 222B.2

UNAMORTIZED LOSS AND GAIN ON REACQUIRED DEBT (Accounts 189, 257)

- 1. Report under separate sub-headings for Unamortized Loss and Unamortized Gain on Reacquired Debt, particulars of gain and loss on reacquisition applicable to each class and series of long-term debt, including maturity date. If a gain or loss resulted from a refunding transaction, include also the maturity date of the new issue.
- 2. In column (c) show the principal amount of bonds or other long-term debt reacquired.
- 3. In column (d) show the net gain or net loss realized on each debt acquisition as computed in accordance with General Instruction 17 of the Uniform Systems of Accounts.
- 4. Show loss amounts in red or by enclosure in parentheses.
- 5. Explain any debits and credits other than amortization debited to account 428.1, Amortization of Loss on Reacquired Debt or credited to account 429.1, Amortization of Gain on Reacquired Debt-Credit.

Line No.	Designation of Long-term Debt	Date Reacquired	Princ. Amt. of Debt Reacquired	Net Gain or Net Loss	Balance Beginning of Year	Debits During Year	Credits During Year	Balance End of Year
	(a)	(p)	(c)	(d)	(e)	(f)	(g)	(h)
1	Unamortized Losses			-	-			
2	(Account 189), cont.							
3			Ì		i			
4	(21) \$350,000,000 7.2%	03-26-04	350,000,000	(9,761,604)	4,293,358	-	291,130	4,002,22
5	QUIPS due 09-30-37]						
6	redeemed on 03-26-04							
7								
8	(22) \$200,000,000 6.6%	05-28-04	200,000,000	(6,357,971)	2,938,811	-	183,676	2,755,13
9	Retail Notes 12-31-38		-					
10	redeemed on 05-28-04	İ						
11	(00) 4050 000 000 7 00/							
12	(23) \$250,000,000 7.2%	06-30-04	250,000,000	(6,888,916)	3,218,464	-	198,063	3,020,40
13 14	TruPs due 03-31-39 Redeemed on 6-30-04	1						
15	Redeemed on 6-30-04	'						
19	(24) \$71,605,000 4.375%	11-01-20	74 605 000	(007.407)	504.750			.== .00
20	Duke Energy Carolinas Project	11-01-20	71,605,000	(667,167)	534,752	-	61,114	473,63
21	Pollution Control Bonds							
22	Series 2006A due 10-01-31	1 1						
23	Redeemed on 11/1/20] }						'
24	Nodecined on 117720	1 1						
25	(25) \$50,000,000 4.625%	11-01-20	50,000,000	(716,758)	639,110	_	35.838	603,27
26	Duke Energy Carolinas Project	1	00,000,000	(/ 10,100)	000,110	•	33,030	003,27
27	Pollution Control Bonds	!		i				
28	Series 2008A due 11-01-40	ĺ	1					
29	Redeemed on 11/1/20							
30			ļ					
31	(26) \$71,595,000 4.375%	11-01-20	71,595,000	(646,962)	518,558	-	59,264	459,29
32	Duke Energy Carolinas Project	1		, ,	·		·	
33	Pollution Control Bonds							
34	Series 2006B due 10-01-31							
35	Redeemed on 11/1/20							
36	<u> </u>	- 1 1		•				
37	(27) \$50,000,000 4.625%	11-01-20	50,000,000	(794,355)	708,300	-	39,718	668,58
38	Duke Energy Carolinas Project							
39	Pollution Control Bonds	1 1						
40	Series 2008B due 11-01-40							
41	Redeemed on 11/1/20				[
42			1					
43 44								
44								
46		- 1						
47			1					
48								
49								
50	Total Account 189	1			35,716,829	0	4,587,152	31,129,67

Page 222B.3

	ACCUMULATED DEFERRED I	NCOME TAXES (Account 190))			
th	Report the information called for below concerning e respondent's accounting for deferred income xes.	In the space provid (a) Identify by among items for which described to the space of the	ed: unt and classification, signif ferred taxes are being prov	icant iided.		
			CHANGES DU	ES DURING YEAR		
Line No.	Account Subdivisions (a)	Balance Beginning of Year (b)	Amounts Debited Account 410.1 (c)	Amounts Credited Account 411.1 (d)		
		(6)	(6)	(d) 		
1 2	Electric Nuclear Insurance Reserve	o	اه	0		
3 4	Injuries and Damages ARO/Decommissioning Costs	0	0			
5	OPEB	0 0	0	0		
6	Federal NOL	ŏ	ŏ	Č		
7	ARO - Coal Ash			0		
8 9						
10						
11	Other	3,308,699,145	499,747,760	384,448,830		
12 13						
14	Total Electric	3,308,699,145	499,747,760	384,448,830		
15		0,000,000,140	400,141,100	304,440,030		
16	Gas					
17 18	Other .					
19	- Control					
20	Total Gas					
21 22	Other (specify)			· · · ·		
23	Outer (specify)					
24	Total (Account 190)	3,308,699,145	499,747,760	384,448,830		
25						
26 27	Classification of Totals					
28	Federal Income Tax	3,003,771,425	448,621,192	343,511,231		
29	State Income Tax	304,927,720	51,126,568	40,937,599		
30	Local Income Tax	-	•			
31 32	NOTES					
33	Schedule Page: 224B Line No.: 11 Column: h					
	254 - North Carolina Excess Deferred Income Taxes Gross Up	2,079,154				
35 36	254 - Other Regulatory Liabilities 255 - Investment Tax Credits	190,141 5,197,089				
	253 - North Carolina Excess Deferred Income Taxes - SC Retail Customers	958,757				
38	254 - North Carolina Excess Deferred Income Taxes - NC Retail Customers	849,529				
39	Total	9,274,670				
40 41	Schedule Page: 224B Line No.: 11 Column: j					
	219 - Other Comprehensive Income	126,620				
	253 - North Carolina Excess Deferred Income Taxes Gross Up	226,692				
44 45	254 - North Carolina Excess Deferred Income Taxes Gross Up 254 - North Carolina Excess Deferred Income Taxes - Wholesale Customers	5,758,312				
	254 - Federal Excess Deferred Income Taxes Gross Up	280,749 61,859,900				
47	Total	68,252,273				
48 49						
49 50						
51						
52						
53 54						
55						
56 57						
57 58		•				
59						
60						
61 62						
63						
64						

ACCUMULATED DEFERRED INCOME TAXES (Account 190) (Continued)

- (b) Indicate insignificant amounts under OTHER.3. OTHER (Specify)- include deferrals relating to other income and deductions.

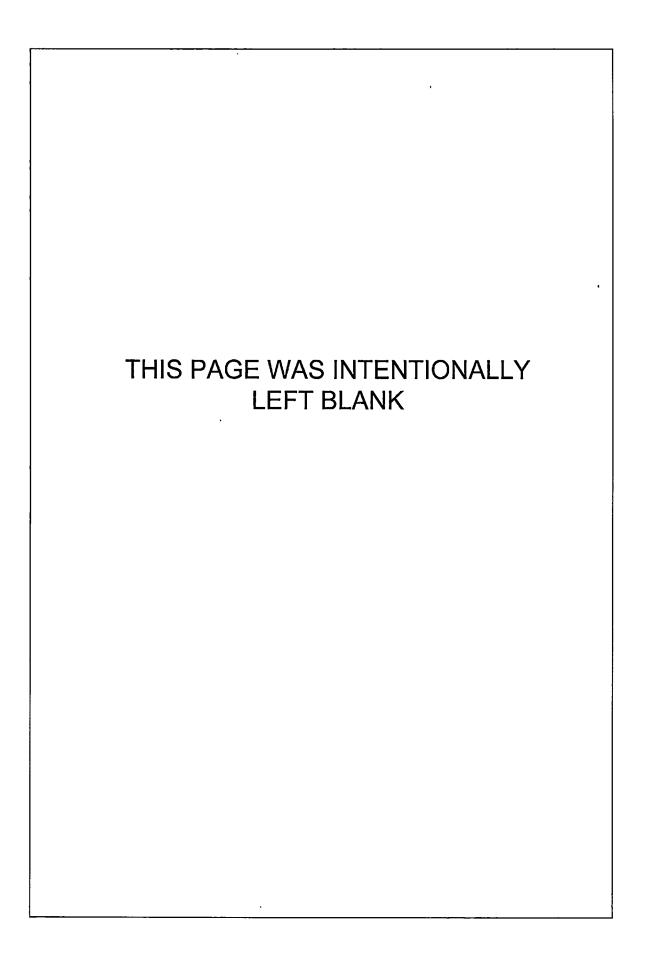
4. Use separate pages as required.

CHANGES DU	RING YEAR		ADJI	JSTMENTS		-	
Amounts Debited Account 410.2	Amounts Credited Account 411.2	Acct. No.	Debits Amount	Acct. No.	Credits Amount	Balance End of Year	Lir
(ө)	(f)	(g)	(h)	(i)	(j)	(k)	
			0 0		0	· .	1 2 3
			0		0 0	0	5
0	0		0		0 0	0	}
	·		Ū			0	
1,005,213	2,229,832		9,274,670 (1)	1	68,252,273 (2)	3,135,647,231	1 1
,,,,,,,,,,,,,,,,,,,,,,,,,,,,,,,,,,,,,,,	_,0,00_		0,=. 1,0.0 (1)		00,202,2:0 (2)	0,100,047,201	1 1
1,005,213	2,229,832		9,274,670		68,252,273	3,135,647,231	1
							1 1
							1 1
							2
1,005,213	2,229,832		0.274.670		00.050.070	0 105 017 001	2
1,005,213	2,229,032		9,274,670		68,252,273	3,135,647,231	2
877,610	1,930,440		6,696,575		58,354,617	2,848,056,252	2 2 2
127,603	299,392		2,578,095		9,897,656	287,590,979	2
				<u>L</u>			3
							3 3 3
							3
							1
							4
							4
							4
							4
							1
							١
							45 45
							l Ì

MISCELLANEOUS CURRENT AND ACCRUED LIABILITIES (Account 242)

- 1. Report the amount and description of other current and accrued liabilities at end of year.
- 2. Minor items may be grouped under appropriate title.

		Balance
Line	Items	End of Year
No.	(a)	(b)
	Vacation Carryover	\$ 120,952,050
2	Provision for Short-Term Incentive Program	76,739,099
3	State Interconnect Deposits	46,095,961
4	Severance Liability	36,181,727
5	Accrued Payable - Other	35,290,566
	Performance Securities	34,174,573
	Solar Interconnect Deposits	30,298,281
8	Construction Contract Retentions	19,715,892
	SC Excess Deferred Income Tax Rider	11,328,776
	Accrued Salaries and Wages	10,262,415
	Insurance Liabilities	9,765,005
	Deferred Revenue Payable	9,670,453
	Cash Collected and Contributed to Trustee	5,878,215
	Non-Qualified Pension	4,884,382
	FERC Interconnect Deposits	4,210,124
	Benefit Plans	3,020,291
	Owner-Controlled Insurance Program Reserve	511,179
	Advanced Energy Corporation	170,239
	Solar Procurement Deposits	128,883
	Renewable Programs	67,202
	Miscellaneous Items	(209)
	Transmission Open Access - Deposits	(96,783)
	Escheatments Payable	(482,498)
24 25	Sharing of Profits from North Carolina Bulk Power Marketing Sales	(1,256,153)
25 26		
27		
28		
29		
30		
31		
32		
33		
34		
35		
36		
37		
38		
39		
40		
41		
42		
43		
44		
45		
46		
47		
48		
49		
50	Total	\$ 457,509,669



ACCUMULATED PROVISIONS (Accounts 228.1, 228.2, 228.3, 228.4)

- 1. Report below an analysis of the changes during the year for each of the above-named reserves.
- 2. Show title of reserve, account number, description of the general nature of the entry and the contra account debited or credited. Combine the amounts of monthly accounting entries of the same general nature. If respondent has more than one utility department, contra accounts debited or credited should indicate the utility department affected.
- 3. For Accounts 228.1, Provision for Property Insurance and 228.2, Provision for Injuries and Damages, explain the nature of the risks covered by the reserves.
- 4. For account 228.4, Miscellaneous Operating Provisions, report separately each reserve comprising the account and explain briefly its purpose.

Line	Item	Balance	De	ebits	Cre	edits	Balance
٧o.		Beginning	Account	Amount	Account	Amount	End of Year
	(a)	of Year (b)	No. (c)	(d)	No. (e)	(f)	(g)
		(-,		(-/		(1)	(9)
1	Account 228.1-Provision for						
2 3	Property Insurance	1					
4	Account 228.11-Provision for	1					
5	Property Insurance-	1				-	
6	Nuclear (1)	111,557,396	924	46,966	924	5,658,701	117,169,13
7		· ·		1			
8	Account 228.12-Provision for					[
9 10	Property Insurance- Other (2)	500,000					500.00
11	Other (2)	300,000		- I		-	500,000
12	Account 228.13-Provision for]	
13	Nuclear Liability						
14	Insurance (3)	30,252,776		· -		-	30,252,776
15							
16	Total Account 228.1	142,310,172		46,966		5,658,701	147,921,907
17 18		 		 			
19	Account 228.2-Provision for	1		1			
20	Injuries and Damages (4)	1					
21	Electric Dept.	458,976,681	Various	34,520,444	Various	472,625	424,928,862
22		1					
23		1					
24 25	Total Account 228.2	458,976,681		34,520,444		470.005	404 000 000
26 26	Total Account 226.2	450,970,001		34,520,444		472,625	424,928,862
27			-	† · · · · · · · · · · · · · · · · · · ·			
28]					
29	Accumulated Provision	1		l i			
30	for Pensions and Benefits						
31 32	Accounts 228.314, .315, and .318						
33	Provision for Post Retirement Benefits	7,181,973	Various	120,774,163	Various	138,499,478	24,907,288
34		',,,,,,,	7411040	125,777,700	vanous	100,400,470	24,007,200
35	Accounts 228.325, .346, & 253.63						
36	Provision for Post Employment Benefits	30,208,371	Various	32,818,101	Various	34,350,760	31,741,030
37 38	Total Account 228.3	27 200 044		450 500 005		450 000 000	
აი 39	Total Account 228.3	37,390,344		153,592,265		172,850,238	56,648,317
40	-			 			
41	Account 228.4						
42	Miscellaneous Operating	1					
13	Provisions	1		l		ļ	
44 45	Account 228.405						
46	Deferred Compensation Plans	857,918	146	910,967	926	53,048	(0
17		33.,5.0	• • •	5.5,567	02 0	55,546	,,
18	Account 228.480	1 1					
19	Accounting Provision Insurance - Environ	(536)	Various	- 1	Various	-	(536
50 51	Account 228.440]			
52	Reserve for MGP Sites FERC	(8,581)	Various	4,895	253	11,891.17	(1,584
53	The server for Mich Ches I ENG	(0,501)	Various	4,093	255	11,091.17	(1,504
4	Total Account 228.4	848,802		915,862		64,940	(2,120
55							
56 57	Total Assoupts 228 1, 228 2]			
58	Total Accounts 228.1, 228.2, 228.3, and 228.4	639,525,998		189,075,536		179,046,504	620 406 066
		000,020,000		100,010,000		179,040,304	629,496,966

NOTES TO ACCUMULATED PROVISIONS (Accounts 228.1, 228.2, 228.3, 228.4)

- (1) Account 228.11: Represents reserve to cover participating liability under Nuclear Electric Insurance Limited insurance agreement and the Nuclear Regulatory Commission 10 CFR 140.21.
- (2) Account 228.12: Represents fire insurance reserve to cover losses under insurance policy deductible.
- (3) Account 228.13: Represents reserve for Nuclear Liability insurance.
- (4) Account 228.2: Entries represent accruals and payments for injuries and damages in North Carolina and South Carolina,

INVESTMENT TAX CREDITS GENERATED AND UTILIZED

- This schedule shall be prepared by the reporting company regardless of the method of accounting adopted for the investment tax credits. By footnote state the method of accounting adopted, and whether the company has consented or is required by another Commission, to pass the tax credits on to customers.
- As indicated in Col.(a), the schedule shall show each year's activities from 1962 through the year covered by this report, and shall separately identify the data for 3 percent (3%), 4 percent (4%), 7 percent (7%), 10 percent (10%) & 11 percent (11%) credits.
- Report in Cols. (b & e) the amount of investment tax credits generated from properties acquired for use in utility operations and report in Cols. (c & f) the amount of such generated credits utilized in computing the annu-
- al income taxes. Also explain by footnote any adjustments to Cols. (b through f) such as for corrections, etc., or carryback of unused credits. Such adjustments should be carried back or forward to the applicable
- 4. Report in Col. (d) the weighted-average useful life of all properties used in computing the investment tax credits in Col.(b). Also, show in this column for the year 1971 and thereafter, the option exercised (1) rate base treatment, (2) ratable flow through, or (3) flow through, for rate purposes in accordance with section 46(f) of the Internal Revenue Code.
- 5. Show by footnote any unused credits available at end of each year for carry forward as a reduction of taxes in subsequent years.

				Electric		Other Department	s or Operations
Line No.	Year (a)		Generated (b) (1)	Utilized (c) (1)	Weighted Average Life of Property (d)	Generated (e) (1)	Utilized (f) (1)
1	1962-						
2	1974		24 222 242				
3 4	3% 4%		21,996,613 38,990,583	24,142,943		361,987	373,648
5	7%		20,990,503	-	1	80,487 202,538	104,240
6	1			_		202,556	-
7	1975					į	
8	4%		7,107,963	· -	31 years	764	-
9	11%		10,702,205 -	t	30 years	-	-
10 11	1976						
12	4%		833,507	44,177,844	32 years	41,832	
13	11%		18,375,522	9,863,569	28 years	41,032	-
14			.5,5,5,522	7,000,000			
15	1977	İ					
16	4%		104,977	919,673	30 years	5,402	•
17	11.5%		26,542,557	33,684,026	28 years	-	42,362
18 19	1978						
20	4%		69,611	71 114	31 years		
21	11.5%		37,011,544	66,730,585		27,239	26,063
22	''''		0.,0,0	00,700,000	120 years	27,200	20,003
23	1979		i				
24	4%		(291)	-	29 years	-	-
25	11.5%		44,816,052	47,163,791	30 years	55,572	32,030
26 27	1980						
28	4%		312	(115)	1	_	
29	11.5%		36,533,760	41,951,390		46,760	32,331
30			,,		,,,,,,	10,700	02,001
31	1981						
32	11.5%		70,353,124	61,773,300	25 years	247,908	126,425
33	4000				l .		
34 35	1982 11.5%		60,553,967	83,648,324	33	42.044	450.000
36	11.578		00,333,307	03,040,324	22 years	43,211	159,622
37	1983						
38	10%	(6)	33,890,830	55,028	23 years	45,393	77
39	11.5%		17,242,220 -			610,214	-
40	1,,,,						
41 42	1984 10%	(e)	27 670 070	27 22F 040	20	00.000	
42 43	11.5%	(6)	27,679,978 13,167,144	37,225,910 5,659,278		99,639 43,682	99,661 37,985
44			.0,107,174	0,000,210		43,002	37,800
45	1985				[,		
46	10%	(7)	44,081,771	44,081,771	23 years	21,537	21,537
47	4000		•			ĺ	
48 49	1986 10%		20 025 627	20 925 027	35	470.540	470
50	1070		39,825,637	39,825,637	25 years	170,510	170,510
JJ	Balance						
	Carry-						
	forward		549,879,586	540,974,068		2,104,675	1,226,491

INVESTMENT TAX CREDITS GENERATED AND UTILIZED

- This schedule shall be prepared by the reporting company regardless of the method of accounting adopted for the investment tax credits. By footnote state the method of accounting adopted, and whether the company has consented or is required by another Commission, to pass the tax credits on to customers.
- As indicated in Col.(a), the schedule shall show each year's activities from 1962 through the year covered by this report, and shall separately identify the data for 3 percent (3%), 4 percent (4%), 7 percent (7%), 10 percent (4%), 7 percent (7%), 10 percent (4%), 7 percent (4%), 7 percent (7%), 10 percent (4%), 7 per cent (10%) & 11 percent (11%) credits.
- Report in Cols. (b & e) the amount of investment tax credits generated from properties acquired for use in utility operations and report in Cols. (c & f) the amount of such generated credits utilized in computing the annu-
- al income taxes. Also explain by footnote any adjustments to Cols. (b through f) such as for corrections, etc., or carryback of unused credits. Such adjustments should be carried back or forward to the applicable
- 4. Report in Col. (d) the weighted-average useful life of all properties used in computing the investment tax credits in Col.(b). Also, show in this column for the year 1971 and thereafter, the option exercised (1) rate base treatment, (2) ratable flow through, or (3) flow through, for rate purposes in accordance with section 46(f) of the Internal Revenue Code.
- 5. Show by footnote any unused credits available at end of each year for carry forward as a reduction of taxes in subsequent years.

	Year (a)	1		Electric	Other Department	ts or Operations	
Line No.		I Generated		Utilized (c) (1)	Weighted Average Life of Property (d) (2)	Generated (e) (1)	Utilized (f) (1)
51	Balance						
52	Brought						
53	Forward		549,879,586	540,974,068		2,104,675	1,226,491
54 55 56 57	1987 10%		10,492,458	10,492,458	56 years	990	990
58 59 60	1988 10%		12,209,939	12,209,939	57 years		
61 62 63	1989 10%		13,647,463	13,647,463	59 years		
64 65 66	1990 10%		13,797,224	13,797,224	58 years		
67 68 69	1991 10%		1,987,997	1,987,997	57 years		
70 71 72	2009 15%	(8)	67,500,000	-	(8)		
73	2010						
74 75 76	15% 30%	(8) (9)	28,047,642 9,323,423	:	(8) (9)		
77	2011		00.450.050				
78 79 80	15% 30%	(8) (9)	29,452,358 2,331,896	•	(8) (9)		
81	2012		į				
82 83 84	15% 30%	(9)	(11,655,319)				
85	2016	(40)	2 2 4 2 2 2 2				
86 87	30% 30%	(10) (10)	9,240,000 (448,900)	-	(10) (10)		
88 89	30%	(10)	512,489	:	(10)		
90	2017		0.5.5.5.5.5				
91 92	30% 30%	(11) (11)	35,550,000 (1,595,006)	-	(11)		
93 94	30%	(11)	85,098	•	(11) (11)		
95 96 97	2018 30%	(12)	5,322,556		(12)		
98 99							
100	Balance				ļ		
	Carry-						
	forward		775,680,904	593,109,149		2,105,665	1,227,481

INVESTMENT TAX CREDITS GENERATED AND UTILIZED

- This schedule shall be prepared by the reporting company regardless of the method of accounting adopted for the investment tax credits. By footnote state the method of accounting adopted, and whether the company has consented or is required by another Commission, to pass the tax credits on to customers.
- As indicated in Col.(a), the schedule shall show each year's activities from 1962 through the year covered by this report, and shall separately identify the data for 3 percent (3%), 4 percent (4%), 7 percent (7%), 10 percent (10%) & 11 percent (11%) credits.
- Report in Cols. (b & e) the amount of investment tax credits generated from properties acquired for use in utility operations and report in Cols. (c & f) the amount of such generated credits utilized in computing the annu-
- al income taxes. Also explain by footnote any adjustments to Cols. (b through f) such as for corrections, etc., or carryback of unused credits. Such adjustments should be carried back or forward to the applicable
- 4. Report in Col. (d) the weighted-average useful life of all properties used in computing the investment tax credits in Col.(b). Also, show in this column for the year 1971 and thereafter, the option exercised (1) rate base treatment, (2) ratable flow through, or (3) flow through, for rate purposes in accordance with section 46(f) of the Internal Revenue Code.
- 5. Show by footnote any unused credits available at end of each year for carry forward as a reduction of taxes in subsequent years.

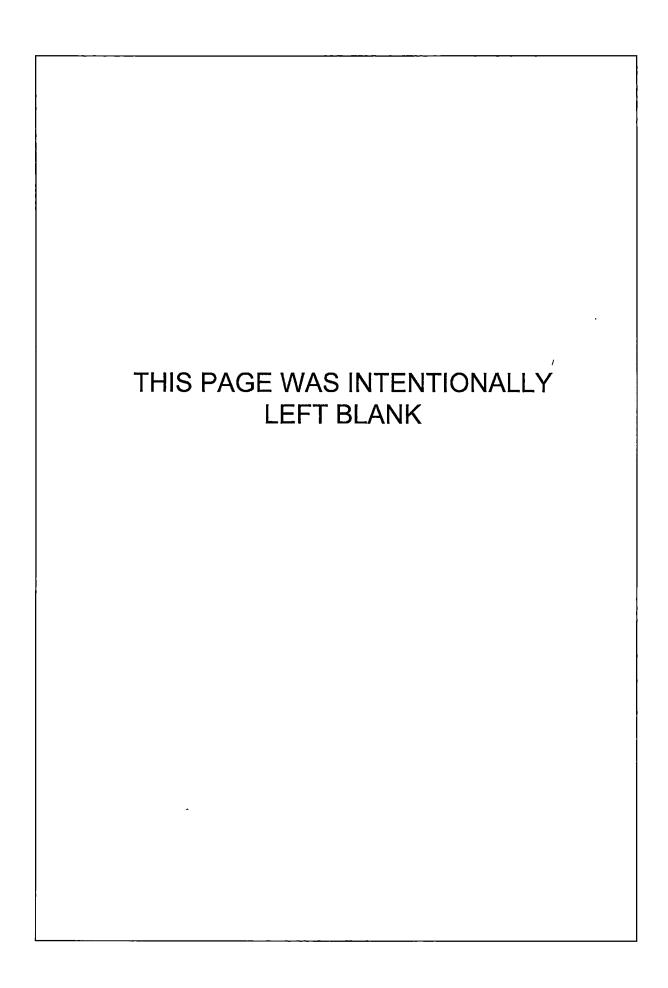
	Year (a)			Electric		Other Department	s or Operations
Line No.				Utilized (c) (1)	Weighted Average Life of Property (d) (2)	Generated (e) (1)	Utilized (f) (1)
101	Balance						
102 103 104	Brought Forward		775,680,904	593,109,149		2,105,665	1,227,481
105	2019						
106	30%	(13)	3,845,302		(13)		
107 108	30%	(13)	215,075		(13)		
	2020	4.0	4 400 000		440		
110	10% 30%	(14)	4,432,293		(14)		
111 112	10%	(15) (14)	4,330,313 25,120		(15) (14)		
113	2021	(14)	25,120		(14)		
115	30%	(16)	19,109,682		(16)	1	
116	30%	(17)	10,885,715		(17)		
117	30%	(18)	24,975,713		(18)	1	
118	30%	(18)	695,957		(18)	1	
119	30%	(17)	622,854		(17)		
120 121	30%	(18)	2,093,695		(18)		
122	2022						
123 124	30%	(19)	16,270,060		(19)		
125 126	2023 30%	(20)	3,103,395		(20)		
127 128							
129		1					
130			J				
131							
132						İ	
133 134							
135							
136							
137							
138							
139							
140		1					
141							
142							
143		1					
144 145		1					
145		1					
147		1					
148							
149							
150						į.	
151 152							
102	Total		866,286,078	593,109,149		2,105,665	1,227,481

NOTES TO INVESTMENT TAX CREDITS GENERATED AND UTILIZED

- The amounts reported in prior years as generated, utilized, carrybacks and carryforwards have been adjusted to reflect Internal Revenue Service adjustments to the Company's federal income tax returns and Revenue Agent Reports, and recapture of carryforward.
- 2. Investment tax credit utilized is deferred and amortized over the useful lives of the related properties (option 2 ratable flow through).
- 3. Credit carried back:
 - \$3,194,540 of 1970 electric credit and \$1,887 of 1970 other credit to 1967.
 - \$2,130,013 of 1971 electric credit and \$5,597 of 1971 other credit to 1968.
 - \$938,608 of 1972 electric credit and \$6,064 of 1972 other credit to 1969.
- 4. Credit carried forward:
 - \$3,709,488 of 1972 electric credit and \$24,257 of 1972 other credit to 1976.
 - \$17,278,325 of 1973 electric credit and \$62,719 of 1973 other credit to 1976.
 - \$15,905,559 of 1974 electric credit and \$80,093 of 1974 other credit to 1976.
 - \$16,980,208 of 1975 electric credit and \$764 of 1975 other credit to 1976.
 - \$1,816,840 of 1975 electric credit to 1977.
 - \$24,862,410 of 1976 electric credit and \$41,832 of 1976 other credit to 1977.
 - \$28,235,936 of 1977 electric credit and \$4,483 of 1977 other credit to 1978.
 - \$16,103,325 of 1978 electric credit and \$7,262 of 1978 other credit to 1979.
 - \$41,501,420 of 1979 electric credit and \$32,331 of 1979 other credit to 1980.
 - \$6,999,450 of 1979 electric credit to 1981.
 - \$18,366,726 of 1980 electric credit and \$13,799 of 1980 other credit to 1981.
 - \$41,596,426 of 1981 electric credit and \$121,375 of 1981 other credit to 1982.
 - \$2,715,547 of 1982 electric credit to 1984.
 - \$17,435,444 of 1983 electric credit and \$22,807 of 1983 other credit to 1984.
- 5. There is no investment tax credit available to carry forward.
- 6. The 10% amounts for years 1983 and 1984 represent ITC that was calculated at 8% of the basis value. This is a result of the Company's election under the IRC Code Section 48 (q)(4) which allows a company to calculate ITC at 10% with a basis reduction or at 8% with no basis reduction.
- 7. The 10% amount for year 1985 contains ITC that was calculated at 8% of the basis value. This is a result of the Company's election under the IRC Code Section 48 (q)(4) which allows a company to calculate ITC at 10% with a basis reduction or at 8% with no basis reduction. The amount included in Electric at 8% is \$43,271,959 Generated and Utilized. The amount included in Other Departments or Operations is \$21,537 Generated and Utilized.
- 8. The 15% amount for years 2009, 2010, 2011 and 2012 is the ITC on progress expenditures at the Cliffside plant. The plant was placed in service in 2012. The ITC has not been utilized due to NOL. The weighted average useful life is 28.89 years.
- 9. The 30% amount for the years 2010 and 2011 is the ITC on solar expenditures. The useful life is 20 years from when the units are placed in service. In 2012, company elected to file cash grant application and amend tax return to remove ITC election.
- 10. The 30% amount for 2016 is the estimated ITC on the Mocksville Solar project. The project was placed in service in 2016. During 2017, the 2016 Federal Tax Return was filed and the actual amount of the credit was \$8,791,100, which was \$448,900 lower than originally estimated. This adjustment is reflected above. The 30% amount of \$512,489 is additional ITC on the Mocksville Solar project claimed on the 2017 Federal Tax Return. The ITC has not been utilized due to tax carry forward attributes. The weighted average useful life is 21 years.
- 11. The 30% amount for 2017 is the estimated ITC on the Monroe Solar project. The project was placed in service in 2017. During 2018, the 2017 Federal Tax Return was filed and the actual amount of the credit was \$33,954,994, which was \$1,595,006 lower than originally estimated. This adjustment is reflected above. The 30% amount of \$85,098 is additional ITC on the Monroe Solar project claimed on the 2018 Federal Tax Return. The ITC has not been utilized due to tax carry forward attributes. The weighted average useful life is 21 years.

NOTES TO INVESTMENT TAX CREDITS GENERATED AND UTILIZED (CONT.)

- 12. The 30% amount for 2018 is iTC related to Bear Creek Hydro, Cowans Ford Hydro, and Oxford Hydro upgrades. The upgrades were placed in service in 2017. The ITC has not been utilized due to tax carry forward attributes. The weighted average useful life is 56
- 13. The 30% amount for 2019 is ITC related to the Woodleaf Solar project. The project was placed in service in 2018. The 30% amount of \$215,075 is additional ITC on the Woodleaf Solar project claimed on the 2019 Federal Tax Return. The ITC has not been utilized due to tax carry forward attributes. The weighted average useful life is 21 years.
- 14. The 10% amount for 2020 is ITC related to the Clemson Combined Heat and Power project, The project was placed in service in 2019 and 2020. The 10% amount of \$25,120 is additional ITC on the Clemson Combined Hear and Power project claimed on the 2020 Federal Tax Return. The ITC has not been utilized due to tax carry forward attributes. The weighted average useful life is 35 years.
- 15. The 30% amount for 2020 is ITC related to various hydro plant additions. The additions were placed in service in 2019. The ITC has not been utilized due to tax carry forward attributes. The weighted average useful life is 56 years.
- 16. The 30% amount of \$19,109,682 for 2021 is ITC related to various hydro plant additions. The additions were placed in service in 2020. The ITC has not been utilized due to tax carry forward attributes. The weighted average useful life is 56 years.
- 17. The 30% amount of \$10,885,715 for 2021 is ITC related to the Gaston Solar project. The project was placed in service in 2020. The 30% amount of \$622,854 is additional ITC on the Gaston Solar project claimed on the 2021 Federal Tax Return. The ITC has not been utilized due to tax carry forward attributes. The weighted average useful life is 21 years.
- 18. The 30% amount of \$24,975,713 for 2021 is ITC related to the Maiden Creek Solar project. The project was placed in service in 2021. During 2022, the 2021 Federal Tax Return was filed and the actual amount of the credit was \$25,671,670 which was \$695,957 more than the originally estimated. This adjustment is reflected above. The 30% amount of \$2,093,695 is additional ITC claimed on the 2022 Federal Tax Return related to the Maiden Creek Solar project. The ITC has not been utilized due to tax carry forward attributes. The weighted average useful life is 21 years.
- 19. The 30% amount of \$16,270,060 for 2022 is ITC related to various hydro plant additions. The additions were placed in service in 2021, The ITC has not been utilized due to tax carry forward attributes. The weighted average useful life is 56 years.
- 20. The 30% amount of \$3,103,395 for 2023 is ITC related to various hydro plant additions. The additions were placed in service in 2022. The ITC has not been utilized due to tax carry forward attributes. The weighted average useful life is 56 years.



SALES OF ELECTRICITY -- BY COMMUNITIES

Report below the information called for concerning sales of electricity in each community of 10,000 population or more, or according to operating districts or divisions constituting distinct economic areas if the respondent's records do not readily permit recording by communities. If reporting is not by communities, the territory embraced within the reported area shall be indicated. Except for state boundaries, community areas need not hold rigidly to political boundaries and may embrace a metropolitan area and immediate environs. The information called for by this schedule, however, may be reported by individual communities of such size as required by a state regulatory commission

		RE	ESIDENTIAL SALES (Account 440)	;	COMMERCIAL AND INDUSTRIAL SALES (Account 442)			
Line No.	Community (a)	Operating revenues (b)	Megawatt- hours sold (c)	Av. No. of cust. per month (d)	Operating revenues (e)	Megawatt- hours sold (f)	Av. No. of cust. per month (g)	
	NORTH CAROLINA SOUTH CAROLINA	2,545,814,925 847,856,238	21,611,325 6,736,386	1,874,207	2,811,340,645	35,683,647	303,686	
3	TOTAL BILLED	3,393,671,163	28,347,711	554,253 2,428,460	1,115,889,096 3,927,229,741	13,868,269 49,551,916	102,458 406,144	
4 5 6	TOTAL UNBILLED REVENUE	(13,894,921)	(256,400)		(2,546,998)	(73,631)		
7	TOTAL	3,379,776,242	28,091,311	2,428,460	3,924,682,743	49,478,285	406,144	
8 9								
10			1					
11 12								
13								
14 15								
16 17								
18								
19 20								
21								
22 23								
24								
25 26								
27								
28 29						1		
30						1		
31 32								
33 34				1				
35			·					
36								
38		ļ						
39 40								
41								
42 43								
44								
45 46								
47				ľ				
48 49								
50 51				l				
52				ĺ		i		
53 54			İ	ł		ļ		
55								
56 57			Ì			ļ		
58					ŀ			
59 60								
61				·				
62 63								
64	<u> </u>							

SALES OF ELECTRICITY - BY COMMUNITIES (Continued)

- 2. The information to be shown below should be on the same basis as provided in Schedule entitled "Electric
- Operating Revenue," page 409.

 3. Provide a subheading for sales in each State, also a total for each State of sales not required by this schedule to be reported for each community.

The totals for Accounts 440, 442, 444, and 445 should agree with the amounts for those accounts shown in Schedule entitled "Electric Operating Revenues."

PUBLIC STREET AND HIGHWAY LIGHTING (Account 444)			OTHER SALES TO PUBLIC AUTHORITIES (Account 445)			TOTAL				
Operating revenues (h)	Megawatt- hours sold (i)	Av. No. of cust. per month (j)	Operating revenues (k)	Megawatt- hours sold (I)	Av. No. of cust. per month (m)	Operating revenues (n)	Megawatt- hours sold (o)	Av. No. of cust. per month (p)	L	
44,131,748 10,177,034	234,717 44,374	8,676 2,528				5,401,287,317 1,973,922,369	57,529,688 20,649,030	2,186,569 659,239	†	
54,308,782	279,091	11,204				7,375,209,686	78,178,718	2,845,808	1	
277,385	(1,292)					(16,164,533)	(331,323)			
54,586,167	277,799	11,204				7,359,045,153	77,847,395	2,845,808	1	
					t					

NOTES TO SALES OF ELECTRICITY BY COMMUNITIES

- (1) Sales and revenues are reported by operating regions in accordance with sales records maintained by respondent.
- (2) Unbilled revenue as of end of year.
- (3) Average number of customers represented by average number of rates billed. Excluded duplication due to customers served under more than one rate schedule as follows: Residential

	Residential Customers	Commercial and Industrial Customers
NORTH CAROLINA	156,184	25,307
SOUTH CAROLINA	46,188	8,538
TOTAL DUPLICATIONS	202,372	33,845

GAIN OR LOSS ON DISPOSITION OF PROPERTY (Account 421.1 and 421.2)

- 1. Give a brief description of property creating the gain or loss, Include name of party acquiring the property (when acquired by another utility or associated company) and the date transaction was completed. Identify property by type; Leased, Held for Future Use, or Nonutility.
- 2. Individual gains or losses relating to property with an original cost of less than \$50,000 may be grouped, with the number of such transactions disclosed in column (a).

3. Give the date of Commission approval of journal entries in column (b), when approval is required. Where approval is required but has not been received,

jive e	xplanation following the item in column (a). (See account 102, Utility Plant Pr)		,
		Original Cost	Date Journal		
Line	Description of Property	of Related	Entry Approved	Account 421.1	Account 421.2
No.	(a)	Property	(When Required)	(-D	4.3
		(b)	(c)	(d)	(e)
1	Gain on Disposition of Property:				
2	Gain on disposal of Mint Street Land, Fee Land	3,232,635		26,710,033	
3	Gain on the disposal of 2.47 acres of land at Charlotte Ops Center	21,327		692,251	
4	at Little Rock, Fee Land	,			
5	Gain on disposal of equipment, Equipment	357,663		100,989	
6		·			
7	Other (original cost less than \$50K each, 1 transaction), Equipment	33,909		9,699	1
8					
9					
10					
11 12					
13		İ			
14					
15					
16	Total Gain	3,645,534		27,512,972	
17		5,570,004			
18	Loss on Disposition of Property:				
19	Loss on the disposal of Mint Street Garage, Building	10,013,278			1,119,829
20	Loss on the disposal of Equipment, Equipment	578,866			45,208
21	Loss on disposal of Thomasville Business Office & Land, Fee Land/Building	731,717			257,899
22	Loss on disposal of Communication and Data Processing Equipment,				
	Equipment	3,242,483			210,989
23					
24					
25	Other (original cost less than \$50K each, 1 transaction), Non-Utility	9,975			9,975
26					
27					
28 29					
30					
31					
32					
33					
34					
35					
36					
37					
38					
39					
40					
41 42					
43					
44					
45					
46					
47					
48					
49 50					
50 51					
52					
53					
54					
55					
56					
57					
58					
59					
60					
61	Total Loop	44 570 000	.		4 040 00
62	Total Loss	14,576,320		L	1,643,900

	nnual report of	DUKE ENERGY CAROLINAS, LLC	Year ended December 31, 2023
	INCOME FROM U	JTILITY PLANT LEASED TO OTHERS (Accounts 412	2 and 413)
1 1 1	Report below the following information with respect to utility property leased to others constituting an operating unit or system. For each lease show: (1) name of leases and description and location of the leased property; (2) revenues; (3) operating expenses classified as to operations, maintenance, depreciation, rents, amortization; and (4 net income from leases for year. Arrange amounts a	and income as the remai 3. Provide a subheading ar partment in addition to a ments. 4. Furnish particulars of the annual rental for the process.	nd total for each utility de- total for all utility depart- e method of determining the perty.
ne lo.	,		
1 2	Not Applicable		
3 4			
5 6			
7 8			
9			
10			
12 13		•	
14 15			
16 17			
18 19			
20			
22			
23			
25 26			
27			
29 30			
31 32			
33 34			
35			
37			
38 39			·
40 41			
42 43			
14 15			
16 17			
18			
50			
51 52			
53 54			
55 56			
58			
57 58 59 60			

63

PARTICULARS CONCERNING CERTAIN OTHER INCOME ACCOUNTS

- 1. Report in this schedule the information specified in the instructions below for the respective other income accounts. Provide a conspicuous subheading for each account and show a total for the account. Additional columns may be added for any account if deemed necessary.
- 2. Merchandising, Jobbing and Contract Work (Accounts 415 and 416) - Describe the general nature of merchandising. jobbing and contract activities. Show revenues by class of activity, operating expenses classified as to operation, maintenance, depreciation, rents and net income before taxes. Give the bases of any allocations of expenses between utility and merchandising, jobbing and contract work activities.
- 3. Nonutility Operations (Accounts 417 and 417.1) De scribe each nonutility operation and show revenues, operating expenses classified as to operation, maintenance, depreciation, rents, amortization and net income before taxes, from the operation. Give the bases of any allocations of expenses between utility and nonutility operations. The book cost of property classified as nonutility operations should be included in Account 121.
- 4. Nonoperating Rental Income (Account 418) For each major item of miscellaneous property included in Account 121, Nonutility Property, which is not used in operations for which income is included in Account 417, but which is

- leased or rented to others, give name of lessee, brief description of property, effective date and expiration date of lease, amount of rent revenues, operating expenses classified as to operation, maintenance, depreciation, rents, amortization, and net income, before taxes, from the rentals. If the property is leased on a basis other than that of a fixed annual rental, state the method of determining the rental. Minor items may be grouped by classes, but the number of items so grouped should be shown. Designate any lessees which are associated companies.
- 5. Interest and Dividend Income (Account 419) Report interest and dividend income, before taxes, identified as to the asset account or group of accounts in which are included the assets from which the interest or dividend income was derived. Income derived from investments, Account 123, 124 and 136 may be shown in total. Income from sinking and other funds should be identified with the related special funds. Show also expenses included in Account 419 as required by the Uniform Systems of Accounts.
- 6. Miscellaneous Nonoperating Income (Account 421) -Give the nature and source of each miscellaneous nonoperating income, and expense and the amount thereof for the year. Minor items may be grouped by classes.

Line	ltem	Amount
No.	(a)	(b)
1	ACCOUNT 415 AND 416 - MERCHANDISING, JOBBING AND CONTRACT WORK	
2	Contract Work	6 (220, 202)
3	TOTAL ACCOUNT 415 AND 416 - MERCHANDISING, JOBBING AND CONTRACT WORK	\$ (322,803) \$ (322,803)
4	TOTAL ACCOUNT 410 AND 410 - MERCHANDISING, JOBBING AND CONTRACT WORK	\$ (322,803)
5	ACCOUNT 417 - NON-UTILITY OPERATIONS	
6	Retail Revenue	\$ 37,097,714
7	Joint Owner Fees	12,551,710
8	Miscellaneous Revenue	1,674,743
9	Administrative Expenses	3,600
10	Non-Utility Income	(18,617,851)
11	TOTAL ACCOUNT 417 - NON-UTILITY OPERATIONS	\$ 32,709,916
12		
13	ACCOUNT 418 - NON-OPERATING RENTAL EXPENSE	
14	Non-Utility Expense	\$ (4,603,373)
15 16	TOTAL ACCOUNT 418 - NON-OPERATING RENTAL EXPENSE	\$ (4,603,373)
17	ACCOUNT 419 - INTEREST AND DIVIDEND INCOME	
18	Miscellaneous Interest Income	\$ 7,576,868
19	Interest on Moneypool	2,155,739
20	Intercompany Interest	31.123
21	Interest Income	(84,067)
22	TOTAL ACCOUNT 419 - INTEREST AND DIVIDEND INCOME	\$ 9,679,664
23		
24	ACCOUNT 421 - MISCELLANEOUS NON-OPERATING INCOME	
25	Gain on Disposition of Property	\$ 27,512,972
26	Various Deferred Returns	24,185,113
27	Lee Nuclear Impairment	10,188,596
28 29	Coal Ash Insurance Proceeds	1,597,367
30	Amortization of Transmission Expansion Projects Impairment Interest on Deposits	1,533,794
31	Other	404,007 111,411
32	Gain on Lease	24.743
33	Interconnection Interest	17.783
34	Loss on Disposition of Property	(1,643,900)
35	, , ,	(112.75)2.257
36		
37		
38		
39		
40 41		
42		
43	+	
44		
45		
46	Å	
47		
48		
49		
	TOTAL ACCOUNT 421 - MISCELLANEOUS NON-OPERATING INCOME	\$ 63,931,887
51	TOTAL OTHER INCOME	0 404 205 004
52	TOTAL OTHER INCOME	\$ 101,395,291

EXTRAORDINARY ITEMS (Accounts 434 and 435)

- 1. Give below a brief description of each item included in accounts 434, Extraordinary Income and 435, Extraordinary Deductions.
- List date of Commission approval for extraordinary treatment of any item which amounts to less than 5% of
- income. (See General Instruction 7 of the Uniform Systems of Accounts.)
- 3. Income tax effects relating to each extraordinary item should be listed in Column (c).

	treatment of any item which amounts to less than 5% of 4. For additional space use an additional page.							
Line No.	Description of Items (a)	Gross Amount (b)	Related Income Taxes (c)					
4	Extraordinary Income (Account 434):							
1 2	Extraordinary income (Account 434):							
3								
4								
5								
6 7								
8								
9								
10 11								
12								
13			·					
14								
15								
16 17								
18								
19								
20 21								
22								
23								
24 25								
25 26								
27	Total Extraordinary Income	-	-					
28 29	Extraordinary Deductions (Account 435):							
29		 						
30								
31 32								
33 34			;					
34								
35 36								
37								
38								
39								
40 41								
42								
43								
44 45		 						
45 46								
47								
48								
49 50								
51								
52								
53 54								
55 55								
56								
57 50								
58 59								
60								
61								
62								
63 64	Total Extraordinary Deductions	-	-					
	Net Extraordinary Items	-						
			· · · · · · · · · · · · · · · · · · ·					

CHARGES FOR OUTSIDE PROFESSIONAL AND OTHER CONSULTATIVE SERVICES

- 1. Report the information specified below for all charges made during the year included in any account 2. For aggregate payments to any one individual, group or (including plant accounts) for outside consultative and other professional services, such as services concerning rate management, construction, engineering, research, financial, valuation, legal, accounting, purchasing, advertising, labor relations, and public relations rendered the respondent under payments by Class B companies of less than \$5,000 and written or oral arrangements, for which aggregate payments during the year to any corporation, partnership, organization of any kind, or individual (other than for services as an employee or for payments made for medical and related services) amounted to \$5,000, in the case of a Class B company or \$50,000 in the case of Class A company, including payments for legislative services except those which should be reported in Account 426.4, Expenditures for Certain Civic, Political and Related Activities:
- (a) name and address of person or organization rendering services
- (b) description of services received during the year and project or case to which services relate
- (c) basis for charges

- partnership, by Class A companies of less than \$50,000 and in the amount of \$600 or more and aggregate in the amount of \$600 or more there shall be reported the name of the payee, the predominant nature of the services performed and the amount of payment.
- 3. For any such services which are of a continuing nature give date and term of contract and date of Commission authorization, if contract received Commission approval.
- 4. Designate associate companies.

(d) total charges for the year detailing utility department and account charged.								
Name	Description of Services and Project	Basis of	Account Charged	Aggregate Payments				
(a) (Note 1)	or Case	Charge	Account Charged	Aggregate Fayments				
	(b)	(c)		(d)				
24-7 INTOUCH INC	Other Contracts		Various	1,704,513.70				
3ANGLES INC	Contract/Outside Services NLBR		0531100	147,258.16				
3D AT DEPTH INC	Turnkey Service Contract Labor		Various	128,373.40				
3DEGREES GROUP INC 3S INCORPORATED	Other Contracts		Various	99,917.03				
64 PORTABLES INC	Turnkey Service Contract Labor		Various Various	52,704.41				
6E TECHNOLOGIES LLC	Turnkey Service Contract Labor Other Contracts		Various	130,448.73 63,109.52				
A PLUS PLUMBING & REPAIR LLC	Other Contracts		Various	284,860.19				
A SANI-CAN SERVICE INC	Other Contracts		Various	101,905.70				
AAA COOPER TRANSPORTATION	Other Contracts		Various	4,654,838.59				
AAA GREENE BROS WELL DRLG OF SYLVA INC	Turnkey Service Contract Labor		Various	82,321.32				
AASHA ADVISORS LLC	Other Contracts		Various	128,247.00				
ABB	Turnkey Service Contract Labor		Various	91,070.08				
ABB ENTERPRISE SOFTWARE INC	Turnkey Service Contract Labor		Various	1,604,379.40				
ABB INC	Peak/Unplanned Contract Labor		Various	207,234.96				
ABB TURBINE CONTROLS	Turnkey Service Contract Labor		0532100	67,878.00				
ABC PROFESSIONAL TREE SERVICE INC	Baseload Contract Labor		Various	2,288,856.28				
ACCELERANT TECHNOLOGIES LLC	Staff Augmentation		Various	368,562.00				
ACCENTURE INTERNATIONAL LIMITED	Other Contracts		Various	6,797,660.52				
ACCENTURE LLP	Staff Augmentation		Various	112,800.02				
ACCREDITED SAFETY SOLUTIONS INC	Other Contracts		Various	90,898.79				
ACCUMETRICS	Turnkey Service Contract Labor		0532100	61,481.03				
ACE INDUSTRIES INC	Turnkey Service Contract Labor		Various	292,201.02				
ACENSIUM LLC	Turnkey Service Contract Labor		Various	64,786.75				
ACI PAYMENTS INC	Other Contracts		Various	12,324,014.76				
ACOUSTIC HOLDCO LP	Other Contracts		Various	183,729.38				
ACTION BATTERY WHOLESALEDS INC	Baseload Contract Labor		Various	1,572,041.10				
ACTION BATTERY WHOLESALERS INC ACTION SEPTIC TANK	Turnkey Service Contract Labor		Various	418,576.68				
ACTION TARGET	Turnkey Service Contract Labor		Various	68,430.54				
ACUREN INSPECTION INC	Turnkey Service Contract Labor Baseload Contract Labor		Various Various	297,121.56				
ADM SECURITY SYSTEMS INC	Turnkey Service Contract Labor		Various	138,753.36 87,572.33				
ADOBE INC	Turnkey Service Contract Labor		0557000	23,745.21				
ADOBE INC	Turnkey Service Contract Labor		0923000	47,296.70				
ADVANCED UNDERGROUND SPECIALISTS INC	Turnkey Service Contract Labor		Various	663,335.00				
ADVANCED UNDERGROUND SPECIALISTS OF SC	Turnkey Service Contract Labor		0107000	400,000.00				
ADVANCED WATER TREATMENT TECHNOLOGIES	Turnkey Service Contract Labor		0107000	1,000,221.45				
AECOM ENERGY & CONSTRUCTION INC	Turnkey Service Contract Labor		Various	124,304.95				
AECOM TECHNICAL SERVICES INC	Turnkey Service Contract Labor		Various	1,094,457.05				
AECON-WACHS INDUSTRIAL SERVICES INC	Other Contracts		Various	3,518,891.36				
AERIAL SOLUTIONS INC	Baseload Contract Labor		Various	501,200.50				
AGILENT TECHNOLOGIES INC	Other Contracts		Various	53,642.60				
AGT SERVICES INC	Other Contracts		Various	1,950,435.41				
AIDASH INC	Turnkey Service Contract Labor		0107004	191,688.18				
AIRGAS INC	Baseload Contract Labor		Various	1,689,538.51				
AIRONE HEATING & AIR BY LOWELL BRANNAN	Baseload Contract Labor		Various	105,854.00				
AIRTIGHT FACILITECH INC	Turnkey Service Contract Labor		Various	886,340.26				
ALIMAK GROUP USA INC	Turnkey Service Contract Labor		Various	152,075.57				
ALIN MACHINING CO INC	Turnkey Service Contract Labor Other Contracts		Various	464,434.00				
ALLCONNECT INC	Other Contracts Other Contracts		Various Various	109,272.62				
ALLEN LAW OFFICES PLLC	Other Contracts Other Contracts		Various	363,667.07 293,756.71				
ALLIANCE CONSULTING ENGINEERS INC	Turnkey Service Contract Labor		Various	51,000.00				
ALLISON FENCE CO INC	Baseload Contract Labor		Various	116,963.75				
ALLSOURCE ENTERPRISES LLC	Turnkey Service Contract Labor		Various	378,002.00				
ALLUMIA INC	Other Contracts		Various	81,912.55				
ALPINE POWER SYSTEMS INC	Baseload Contract Labor		Various	87,710.06				
ALSTOM RENEWABLE US LLC	Turnkey Service Contract Labor		0107000	120,849.44				
	, , , , , , , , , , , , , , , , , , , ,							

M	Description of Services and Project	Basis of		
Name (a) (Note 1)	or Case	Charge	Account Charged	Aggregate Payme
TERNATIVE ENERGY SYSTEMS CONSULTING	(b) Other Contracts	(c)	Various	(d) 258,529.
TERNATIVE REPAIR & MACHINING SERVICES	Baseload Contract Labor		Various	86,382.
M	Turnkey Service Contract Labor		0530000	41,250.
M	Turnkey Service Contract Labor		0531100	41,250.
MEC LLC	Other Contracts		0557000	243,750.
MEREX CORPORATION	Turnkey Service Contract Labor		0107000	311,150.
MERICAN BABBITT BEARING INC	Turnkey Service Contract Labor		Various	335,000.
MERICAN CONCRETE AND PRECAST LLC	Turnkey Service Contract Labor		Various	385,585.
MERICAN EFFICIENCY SERVICES LLC	Turnkey Service Contract Labor		Various	214,994.
MERICAN FOREST MANAGEMENT INC	Other Contracts		Various	103,162.
MERICAN HYDRO CORPORATION	Turnkey Service Contract Labor		Various	1,879,169.
MERICAN LIGHTING AND SIGNALIZATION LLC	Baseload Contract Labor		Various	6,487,650.
METEK LAND INC	Turnkey Service Contract Labor		0107000	75,541
MS	Turnkey Service Contract Labor		Various	1,429,924
NALYSIS AND MEASUREMENT SERVICES CORP	Turnkey Service Contract Labor		Various	968,688
NDERSON FIRE & SAFETY INC	Other Contracts		Various	150,232
NDERSON REGIONAL LANDFILL	Turnkey Service Contract Labor		Various	478,167
NDRITZ HYDRO CORP	Turnkey Service Contract Labor		Various	10,276,404
NDRITZ INC	Turnkey Service Contract Labor		Various	76,433
PEX LAWN & LANDSCAPE LLC	Baseload Contract Labor		Various	340,760
PPLIED INDUSTRIAL TECHNOLOGIES-DIXIE	Baseload Contract Labor		0512100	148,539
PLIED NATURAL SCIENCES INC	Turnkey Service Contract Labor		Various	77,646
RBOR PRO OF VIRGINIA LLC	Baseload Contract Labor		Various	435,679
C DOCUMENT SOLUTIONS LLC	Other Contracts		Various Various	1
RC ENERGY SERVICES INC				399,580
RC SERVICES	Turnkey Service Contract Labor Turnkey Service Contract Labor		Various 0530000	14,198,310
RC SERVICES				29,287
	Turnkey Service Contract Labor		0531100	29,287
CCADIS G&M OF NORTH CAROLINA INC	Baseload Contract Labor		Various	1,156,971
RCADIS US INC	Baseload Contract Labor		Various	2,425,858
RCO ENTERPRISES INC	Contract/Outside Services NLBR		Various	374,151
RDMORE POWER LOGISTICS	Other Contracts		Various	347,328
RVOS LJUNGSTROM LLC	Turnkey Service Contract Labor		Various	1,100,991
SOMEO ENVIRONMENTAL RESTORATION	Baseload Contract Labor		Various	372,319
SPHALT AND CONCRETE REPAIR INC	Baseload Contract Labor		Various	65,457
SPLUNDH TREE EXPERT CO	Baseload Contract Labor		Various	8,328,327
SPLUNDH TREE EXPERT LLC	Baseload Contract Labor		Various	128,623,086
STRAPE CONSULTING LLC	Other Contracts		Various	222,340
SYST CONTROLS INCORPORATED	Baseload Contract Labor		Various	940,155
"&T CORP	Other Contracts		Various	1,509,597
LAS COPCO USA HOLDINGS INC	Turnkey Service Contract Labor		Various	288,307
LAS -SSI INC	Other Contracts		Various	366,352
JBREY SILVEY ENTERPRISES INC	Baseload Contract Labor		Various	1,604,108
ISTIN MAINTENANCE & CONSTRUCTION INC	Baseload Contract Labor		Various	668,107
ALOTIS CORPORATION	Baseload Contract Labor		Various	8,542,287
CON INC	Turnkey Service Contract Labor		Various	175,22
/i-SPL LLC	Turnkey Service Contract Labor		Various	190,776
O MULTI-AMP CORP	Turnkey Service Contract Labor		Various	65,610
P VALVE INC	Turnkey Service Contract Labor		Various	118,379
VP INC	Baseload Contract Labor		Various	8,747,439
Z SPECIALTY REPAIR AND OVERHAUL LLC	Turnkey Service Contract Labor		Various	630,323
Z WSI LLC	Turnkey Service Contract Labor		0107000	706,430
M ASPHALT SERVICES LLC	Baseload Contract Labor		Various	61,840
STEELE INC	Other Contracts		Various	134,852
BCOCK POWER SERVICES INC	Baseload Contract Labor		Various	135,583
DGER DAYLIGHTING CORP	Baseload Contract Labor		Various	9,299,779
GWELL FENCE COMPANY INC	Baseload Contract Labor		Various	71,106
HNSON INC	Turnkey Service Contract Labor		Various	112,546
IN & COMPANY INC	Other Contracts		Various	8,643,175
KER DONELSON BEARMAN CALDWELL &	Other Contracts		Various	411,998
KER HUGHES HOLDINGS LLC	Baseload Contract Labor		Various	658,641
KER ROOFING CO	Other Contracts		0557000	158,623
NCTEC	Other Contracts		Various	485,365
RNARD CONSTRUCTION COMPANY INC	Turnkey Service Contract Labor		Various	23,196,544
RNHART CRANE & RIGGING CO	Other Contracts		Various Various	
RRY D HENSLEY AND SHEILA S HENSLEY	Turnkey Service Contract Labor		Various Various	1,197,482
RTLETT			I	74,200
RTLETT RTLETT HOLDINGS INC	Peak/Unplanned Contract Labor		Various	2,611,578
	Staff Augmentation		Various	18,101,556
SLER ELECTRIC COMPANY	Baseload Contract Labor		Various	492,982
EARDENS SERVICE & REPAIR	Turnkey Service Contract Labor		Various	64,105
ECKER COMPLETE COMPACTOR INC	Turnkey Service Contract Labor		0107000	99,928
TACOM INCORPORATED	Baseload Contract Labor		Various	1,909,89

	Description of Services and Project	Basis of	T	T
Name (a) (Note 1)	or Case	Charge	Account Charged	Aggregate Payments
HI	(b) Peak/Unplanned Contract Labor	(c)	Various	(d) 582,008.83
HI ENERGY I SPECIALTY SERVICES LLC	Baseload Contract Labor		Various	312,587.40
HI ENERGY SERVICES LLC	Staff Augmentation		Various	13,767,510.18
HI-WE 04/30	Peak/Unplanned Contract Labor		Various	564,590.53
IDGELY INC	Contract/Outside Services NLBR		Various	1,125,771.29
IDGLEY	Contract/Outside Services NLBR		Various	761,276.21
IO-NOMIC SERVICES INC	Baseload Contract Labor		Various	630,402.40
IRD ELECTRIC ENTERPRISES LLC	Baseload Contract Labor		Various	12,005,876.73
IS BLESS INNOVATIVE SOLUTIONS LLC	Peak/Unplanned Contract Labor		Various	798,728.82
LACK & VEATCH CORPORATION	Contract/Outside Services NLBR		Various	109,000.00
LACKHAWK ENGAGEMENT SOLUTIONS INC	Other Contracts		Various	8,337,861.01
LACKHAWK NETWORK INC	Other Contracts		Various	13,576,881.64
LACKMON SERVICE INC	Turnkey Service Contract Labor		Various	97,132.85
LAKE & PENDLETON INC	Turnkey Service Contract Labor		Various	52,641.31
LANCHARD MACHINERY	Rent		Various	62,284.05
LANCHARD MACHINERY CO	Turnkey Service Contract Labor		Various	137,776.02
LAST ANALYTICS & MARKETING INC	Other Contracts			
LASTING SOLUTIONS INC			Various	241,426.60
LUE EAGLE RENTALS	Turnkey Service Contract Labor		Various	453,084.59
	Rent		Various	141,619.68
LYTHE CONSTRUCTION INC	Turnkey Service Contract Labor		Various	1,289,060.00
ONITZ CONTRACTING COMPANY INC	Other Contracts		Various	132,306.35
OOTH & ASSOCIATES LLC	Baseload Contract Labor		Various	- 1,438,849.91
ORDER STATES INDUSTRIES INC	Other Contracts		Various	139,630.42
OTTOMLAND SITE SOLUTIONS	Turnkey Service Contract Labor		Various	1,318,343.32
OWLIN GROUP LLC	Baseload Contract Labor		Various	4,196,837.13
OYD SNYDER	Other Contracts		Various	69,771.12
OYER ENTERPRISES EAST LLC	Baseload Contract Labor	•	Various	1,158,764.72
OYLES ELECTRONICS INC	Baseload Contract Labor		Various	201,608.56
RADY TRANE SERVICE INC	Baseload Contract Labor		Various	159,381.01
RANDENBURG INDUSTRIAL SERVICE COMPANY	Turnkey Service Contract Labor		Various	12,027,903.54
RASFIELD & GORRIE LLC	Baseload Contract Labor		Various	18,811,629.46
RENNTAG MID-SOUTH INC	Baseload Contract Labor		Various	1,080,243.73
RILLIANCE LED LLC	Other Contracts		Various	280,136.49
RINK CONSTRUCTORS INC	Baseload Contract Labor		Various	392,110.37
RINKMANN INSTRUMENTS INC	Other Contracts		Various	154,262.87
ROOKS APPLIED LABS LLC	Other Contracts		Various	113,892.00
ROWN SECURITY & LEO MANAGEMENT INC	Baseload Contract Labor		Various	13,697,507.09
ROWNS LANDSCAPING INC	Baseload Contract Labor		Various	123,658.41
UCKEYE ELM CONTRACTING LLC	Other Contracts		Various	60,924.60
ULL CITY FINANCIAL SOLUTIONS INC	Turnkey Service Contract Labor		Various	160,883.90
UMGARNER ELECTRIC COMPANY INC	Other Contracts		Various	80,364.63
URFORDS CONSTRUCTION LLC	Baseload Contract Labor		Various	12,998,079.43
URFORDS TREE LLC	Baseload Contract Labor		Various	140,343.70
URNS & MCDONNELL CONSULTANTS INC	Turnkey Service Contract Labor		Various	484,629.62
URNS & MCDONNELL EGS PC	Turnkey Service Contract Labor		Various	636,930.32
URNS & MCDONNELL ENGINEERING CO INC	Baseload Contract Labor		Various	10,821,209.54
USINESS CONTROL SYSTEMS LP	Baseload Contract Labor		Various	391,094.56
WXT CANADA LTD	Turnkey Service Contract Labor		Various	193,000.00
C STRICKLAND & SONS INC	Turnkey Service Contract Labor		Various	979,841.03
3 INC	Staff Augmentation		0107004	106,999.70
3 INC	Staff Augmentation		0923000	1,242.08
AMBERMAST LLC	Baseload Contract Labor		Various	50,074.50
AMECO MARKETING INC	Other Contracts		Various	4,570,150.00
ANNON ROOFING LLC	Turnkey Service Contract Labor		Various	911,239.51
ANNON TECHNOLOGIES INC	Other Contracts		Various	1,523,260.29
APSTONE EQUIPMENT LLC	Contract/Outside Services NLBR		Various	409,078.82
ARA L DAVIS MD	Other Contracts		Various	158,354.79
ARLOS BALLESTEROS	Turnkey Service Contract Labor		Various	62.841.85
ARLSON ENVIRONMENTAL CONSULTANTS PC	Baseload Contract Labor		Various	300,850.00
AROLINA AIR SOLUTIONS INC	Baseload Contract Labor		Various	103,497.16
AROLINA CONDUIT SYSTEMS INC	Baseload Contract Labor		Various	12,307,215.90
AROLINA FORESTRY CORPORATION	Turnkey Service Contract Labor		Various	68,476.58
AROLINA PEST MANAGEMENT INC	Turnkey Service Contract Labor		Various	263,125.00
AROLINA POWER & SIGNALIZATION LLC	Turnkey Service Contract Labor		0108640	61,338.88
AROLINA PRECISION SWITCHGEAR LLC	Baseload Contract Labor		Various	
AROLINA PRODUCT SOLUTIONS LLC	Other Contracts		Various	499,995.90
AROLINA SITEWORKS INC	Other Contracts		Various	55,802.53 171,675.00
AROLINA BITEWORKS INC AROLINA TRACTOR & EQUIPMENT COMPANY	Other Contracts		Various	
AROUSEL INDUSTRIES	Turnkey Service Contract Labor		Various Various	3,003,236.05
ARPET AND INTERIORS UNLIMITED				745,934.21
ARRIER CORPORATION	Turnkey Service Contract Labor		Various	1,829,347.51
THE STATE OF THE S	Other Contracts		Various	142,500.01

CHARGES FOR OUTSIDE PROFESSIONAL AND OTHER CONSULTATIVE SERVICES					
Name (a) (Note 1)	Description of Services and Project or Case	Basis of Charge	Account Charged	Aggregate Payments	
CDG ENGINEERS & ASSOCIATES INC	(b) Baseload Contract Labor	(c)		d)	
CEATI INTERNATIONAL	Baseload Contract Labor		Various 0930700	384,315.57	
CENTRAL CAROLINA SEEDING INC	Baseload Contract Labor			101,500.00	
CENTRIC HOLDINGS LLC	Baseload Contract Labor		0107000 Various	93,681.35	
CESO INC	Turnkey Service Contract Labor		Various	338,902.99	
CGI TECHNOLOGIES AND SOLUTIONS INC	Staff Augmentation		Various	65,328.64	
CH2M HILL ENGINEERS INC	Baseload Contract Labor		Various	155,277.60	
CHARAH LLC	Turnkey Service Contract Labor		Various	386,110.27	
CHARLOTTE LED PROS	Other Contracts		Various	26,006,974.73	
CHEM-NUCLEAR SYSTEMS LLC	Turnkey Service Contract Labor		Various	353,426.64 251,250.00	
CHILLERTEK	Turnkey Service Contract Labor		Various	146,400.00	
CHILLERTEK INC	Turnkey Service Contract Labor		Various	2,536,756.04	
CHOU CHEMICAL CO	Baseload Contract Labor		Various	109,680.62	
CHRISTOPHER SCOTT CABLE	Baseload Contract Labor		0107000	50,000.00	
CIANBRO CORPORATION	Baseload Contract Labor		Various	13,518,636.02	
CII SERVICE OF NORTH CAROLINA INC	Other Contracts		Various	76,706.15	
CIMTEC AUTOMATION LLC	Baseload Contract Labor		Various	106,323.99	
CINTAS CORPORATION	Baseload Contract Labor		Various	213,052.85	
CIRCLE R INDUSTRIES INC	Turnkey Service Contract Labor		0107000	140,311.35	
CISCO SYSTEMS INC	Turnkey Service Contract Labor		Various	278,597.54	
CITY ELECTRIC SUPPLY CO	Other Contracts		Various	999,799.59	
CITY FIRE & SAFETY INC	Baseload Contract Labor		Various	81,946.75	
CITY OF MOUNT HOLLY	Turnkey Service Contract Labor		0107000	191,335.00	
CIVIL & ENVIRONMENTAL CONSULANTS INC	Turnkey Service Contract Labor		Various	70,230.00	
CJ SOLUTIONS	Turnkey Service Contract Labor		0524000	65,905.00	
CK METRO LLC	Other Contracts		Various	23,941,511.98	
CLARIFIED WATERS LLC	Turnkey Service Contract Labor		Various	64,036.51	
CLEARESULT CONSULTING INC	Other Contracts		Various	3,152,472.50	
CLEARWATER INC	Turnkey Service Contract Labor		Various	114,705.93	
CLEMSON UNIVERSITY	Other Contracts		Various	377,061.55	
CLIFFS PLUMBING AND DRAINS INC	Other Contracts		Various	114,207.50	
CLYDE INDUSTRIES INC	Turnkey Service Contract Labor		Various	254,696.64	
CMI LIMITED COMPANY	Turnkey Service Contract Labor		0107000	56,745.00	
COGNIZANT WORLDWIDE LIMITED	Turnkey Service Contract Labor		Various	8,524,875.31	
COHEN VENTURES INC	Other Contracts		Various	1,573,719.05	
COLE LAND & TIMBER LLC	Baseload Contract Labor		Various	625,120.44	
COLLIERS ENGINEERING & DESIGN CT PC	Turnkey Service Contract Labor		Various	3,620,502.81	
COLT ATLANTIC SERVICES	Other Contracts		Various	229,248.30	
COMLABS GOVERNMENT SYSTEMS INC	Baseload Contract Labor		0528000	89,140.00	
COMMERCIAL INDUSTRIAL LIGHTING	Other Contracts		Various	138,388.85	
COMMUNICATIONS INFRASTRUCTURE INC	Baseload Contract Labor		Various	272,245.01	
CONCEPT SYSTEMS INC	Turnkey Service Contract Labor		0517000	50,749.20	
CONCRETE REPAIR & RESTORATION	Turnkey Service Contract Labor		0531100	150,000.00	
CONSILIO HOLDINGS INC	Other Contracts		Various	146,402.00	
CONSOLIDATED ELECTRICAL DISTRIBUTORS	Other Contracts		Various	792,449.14	
CONSOLIDATED ELECTRICAL DISTRIBUTORS INC	Other Contracts		Various	69,395.46	
CONSOLIDATED SOUTHERN INDUSTRIES INC	Turnkey Service Contract Labor		Various	1,644,291.26	
CONSORTIUM FOR ENERGY EFFICIENCY INC	Other Contracts		0557000	82,253.86	
CONSTELLATION POWERLABS LLC	Contract/Outside Services NLBR		Various	680,051.38	
CONTAMINANT CONTROL INC	Turnkey Service Contract Labor		Various	452,122.18	
CONTINENTAL FIELD SYSTEMS INC	Baseload Contract Labor		0107000	122,205.39	
CONTRACT LAND STAFF LLC	Turnkey Service Contract Labor		Various	1,577,556.80	
CONVERDYN	Other Contracts		Various	8,527,156.67	
CONVERGENT OUTSOURCING INC	Other Contracts		Various	7,240,585.74	
CORMETECH INC	Turnkey Service Contract Labor		Various	3,896,383.80	
CORYS INC	Turnkey Service Contract Labor		0107000	95,000.00	
CORYS INC	Turnkey Service Contract Labor		0524000	18,500.00	
COVANS INSULATION COMPANY INC	Baseload Contract Labor		Various	444,081.43	
CPS	Peak/Unplanned Contract Labor		0530000	28,482.92	
CPS	Peak/Unplanned Contract Labor		0531100	28,482.93	
CRISP AND CRISP INC	Baseload Contract Labor		Various	22,061,488.56	
CRITICAL POWER SERVICES INC	Baseload Contract Labor		Various	79,762.00	
CROWDER CONSTRUCTORS INC	Turnkey Service Contract Labor		Various	5,383,937.11	
CROWDER INDUSTRIAL CONSTRUCTION LLC	Turnkey Service Contract Labor		Various	8,755,172.82	
CROWN ELECTRIC ENGINEERING &	Turnkey Service Contract Labor		Various	79,318.98	
CTR OF THE CAROLINAS INC	Other Contracts		Various	56,308.94	
CUMMINS INC	Other Contracts		Various	144,802.18	
CURTISS WRIGHT FLOW CONTROL SERVICE LLC	Peak/Unplanned Contract Labor		Various	338,248.20	
CURTISS-WRIGHT	Peak/Unplanned Contract Labor		Various	88,038.49	
CURTISS-WRIGHT FLOW CONTROL SERVICE LLC	Turnkey Service Contract Labor	•	Various	2,150,043.42	
CURTISS-WRIGHT NUCLEAR DIVISION	Peak/Unplanned Contract Labor		0532100	106,419.73	
CURTIS-WRIGHT	Peak/Unplanned Contract Labor		0532100	667,420.67	

CHARGES FOR OUTSIDE PROFESSIONAL AND OTHER CONSULTATIVE SERVICES					
Name	Description of Services and Project or Case	Basis of Charge	Account Charged	Aggregate Payments	
(a) (Note 1)	(b)	(c)		(q)	
CUSTOM LIGHTING SERVICES LLC	Baseload Contract Labor		0593000	1,820,556.51	
CUTSFORTH INC	Baseload Contract Labor		Various	151,398.00	
CXT INC .	Turnkey Service Contract Labor		Various	734,959.24	
CYBER REALM SOLUTIONS LLC	Turnkey Service Contract Labor		Various	1,483,205.55	
D H GRIFFIN WRECKING CO INC D&G POWER ENGINEERS PLLC	Baseload Contract Labor		Various Various	621,934.51	
D&M CONCRETE & CONSTRUCTION INC	Turnkey Service Contract Labor Other Contracts		Various	1,124,028.75	
DAIKIN APPLIED AMERICAS INC	Turnkey Service Contract Labor		Various	1,200,902.45 56,313.94	
DALLAS ELECTRICAL & PLUMBING CONTRACTORS	Other Contracts		Various	373,547.01	
DANIEL L SUN INC	Turnkey Service Contract Labor		Various	189,695.95	
DATA WATT SOLUTIONS INC	Turnkey Service Contract Labor		Various	241,095.88	
DAVEY RESOURCE GROUP INC	Baseload Contract Labor		Various	12,227,006.90	
DAVEY TREE EXPERT COMPANY INC	Baseload Contract Labor		Various	1,065,810.48	
DAVID GANZ MARKETING INC	Other Contracts		Various	161,105.65	
DAVIS & FLOYD INC	Turnkey Service Contract Labor		Various	111,745.00	
DAVIS SERVICES INC	Other Contracts		Various	1,106,287.71	
DDB UNLIMITED INC	Baseload Contract Labor		0107000	112,614.09	
DEBTNEXT SOLUTIONS LLC	Other Contracts		Various	279,500.00	
DEKRA	Peak/Unplanned Contract Labor		Various	123,498.10	
DEKRA INSPECTIONS INC DEMOLITION AND ASBESTOS REMOVAL INC	Other Contracts		Various Various	756,218.93	
DENNING CONTRACTING COMPANY	Turnkey Service Contract Labor Other Contracts		Various 0107000	627,513.50 65,000.00	
DENVER CONSTRUCTION COMPANY	Other Contracts		Various	408,913.57	
DESCO INC	Other Contracts		Various	98,152.66	
DESHAZO LLC	Turnkey Service Contract Labor		Various	92,750.71	
DEWBERRY ENGINEERS INC	Baseload Contract Labor		Various	439,054.06	
DIMENSION DATA NORTH AMERICA INC	Turnkey Service Contract Labor		Various	65,430.57	
DOBLE ENGINEERING COMPANY	Other Contracts		Various	311,303.14	
DOMINION ENGINEERING INC	Turnkey Service Contract Labor		Various	340,000.00	
DPR CONSTRUCTION	Turnkey Service Contract Labor		Various	53,581,844.04	
DUN & BRADSTREET	Contract/Outside Services NLBR		Various	174,655.80	
DZ DZ ATLANTIO	Peak/Unplanned Contract Labor		Various	1,403,826.87	
DZ ATLANTIC DZ-WE 04/30	Peak/Unplanned Contract Labor		Various	4,705,715.09	
EAGLE DYNAMIC SOLUTIONS LLC	Peak/Unplanned Contract Labor		Various	1,283,715.59	
EAGLE FIRE INC	Turnkey Service Contract Labor Turnkey Service Contract Labor		Various Various	520,156.42	
EARNHARDT GRADING INC	Other Contracts		0108600	483,404.13 762,640.05	
EATON CORPORATION	Other Contracts		Various	55,533.25	
EDWARDS INC	Other Contracts		Various	167,883.39	
EFFOX-FLEXTOR-MADER INC	Turnkey Service Contract Labor		0552000	61,780.00	
EHV CONSULTING INC	Baseload Contract Labor		Various	1,323,675.26	
EKATO CORPORATION	Turnkey Service Contract Labor		Various	724,011.54	
ELECTRIC MOTOR & CONTRACTING CO INC	Turnkey Service Contract Labor		Various	84,573.04	
ELECTRIC POWER INC	Baseload Contract Labor		Various	1,102,241.61	
ELECTRIC POWER RESEARCH INSTITUTE EPRI	Other Contracts		Various	3,708,127.89	
ELECTRIC POWER SYSTEMS INTERNATIONAL INC	Baseload Contract Labor		Various	5,452,911.48	
ELECTRICOM LLC ELI CONSULTING LLC	Turnkey Service Contract Labor		Various	648,471.15	
ELMORE ENGR SERV INC	Other Contracts Turnkey Service Contract Labor		Various	77,497.10	
EMERSON FINAL CONTROL US HOLDING LLC	Other Contracts		Various Various	775,190.91 182,515.76	
EMERSON PROCESS MANAGEMENT POWER & WATER	Turnkey Service Contract Labor		Various	6,145,019.99	
EMORY WILSON PROCESS INC	Turnkey Service Contract Labor		Various	276,823.32	
EN SPECIALTY SERVICES PLLC	Baseload Contract Labor		Various	55,017.49	
ENERCON	Other Contracts		Various	112,338.50	
ENERCON SERVICES INC	Other Contracts		Various	126,740.42	
ENERGY AND ENVIRONMENTAL ECONOMICS INC	Other Contracts		Various	138,618.75	
ENERGY AND ENVIRONMENTAL TECHNOLGIES INC	Turnkey Service Contract Labor		Various	1,413,532.00	
ENERGY SOLUTIONS	Turnkey Service Contract Labor		Various	651,432.55	
ENERGY UNITED ELECTRIC MEMBERSHIP CORP	Turnkey Service Contract Labor		Various	478,730.65	
ENERGYHUB INC	Other Contracts		Various	2,069,899.03	
ENERGYSOLUTIONS INC ENERGYSOLUTIONS NUCLEAR SERVICES LLC	Turnkey Service Contract Labor		Various	4,815,016.40	
ENERGYSOLUTIONS NUCLEAR SERVICES LLC ENERTOUCH INC	Staff Augmentation Other Contracts		Various	585,644.11	
ENGINEERED PUMP SERVICES INC	Baseload Contract Labor		Various Various	1,977,084.47	
ENGINEERED TOWER SOLUTIONS PLLC	Turnkey Service Contract Labor		Various	577,354.04 2,772,563.81	
ENGINEERING PLANNING AND MANAGEMENT INC	Turnkey Service Contract Labor		Various	92,574.24	
ENTERGY ASSETS MANAGEMENT OPERATIONS LL	Contract/Outside Services NLBR		Various	571,400.00	
ENVIRONMENTAL RESOURCES MANAGEMENT INC	Staff Augmentation		Various	934,450.40	
ENVIRONMENTAL SITEKEEPER LLC	Baseload Contract Labor		Various	129,748.50	
ENVIRONMENTAL SOLUTIONS & INNOVATIONS	Other Contracts		0535000	125,521.17	
EQUIPMENT RENTALS	Turnkey Service Contract Labor		Various	135,192.32	
ERIAN RACHEL MATHIAS	Baseload Contract Labor		Various		

CHARGES FOR OUTSIDE PROFESSIONAL AND OTHER CONSULTATIVE SERVICES					
Name (a) (Note 1)	Description of Services and Project or Case (b)	Basis of Charge (c)	Account Charged	Aggregate Payments	
ERM-SOUTHEAST INC	Staff Augmentation	(0)	Various	305,465.03	
ERNST & YOUNG LLP	Other Contracts		Various	4,997,176.74	
ESCAL	Turnkey Service Contract Labor		0528000	100,000.00	
ESP ASSOCIATES INC	Turnkey Service Contract Labor		Various	1,785,839.56	
EUROFINS ENVIRONMENT TESTING SOUTHEAST	Other Contracts		Various	385,191.12	
EVANS INDUSTRIAL CONSTRUCTION LLC	Baseload Contract Labor		0512100	103,676.90	
EVAPTECH INC	Turnkey Service Contract Labor		Various	275,960.00	
EWT HOLDINGS III CORP EXPERIS US INC	Turnkey Service Contract Labor		Various	2,255,725.91	
FENCE BUILDERS INC	Other Contracts Turnkey Service Contract Labor		Various Various	73,448.86 56,536.28	
FERREIRA POWER GROUP LLC	Baseload Contract Labor		0593000	201,748.63	
FIRST SOLAR INC	Baseload Contract Labor		0554220	75,170.15	
FISHER TANK COMPANY	Baseload Contract Labor		Various	742,772.60	
FLEMING ENGINEERING INC	Turnkey Service Contract Labor		Various	87,283.75	
FLORIDA HANDLING SYSTEMS INC	Turnkey Service Contract Labor		Various	206,458.10	
FLUKE ELECTRONICS CORPORATION	Turnkey Service Contract Labor		Various	103,570.00	
FORBES BROS TIMBERLINE GONSTRUCTION INC	Baseload Contract Labor		Various	12,998,482.11	
FORCE 5 INC FOUNDATIONS UNLIMITED LLC	Turnkey Service Contract Labor		Various	162,000.00	
FOUNTAIN SERVICES LLC	Turnkey Service Contract Labor Other Contracts		Various	85,030.00	
FOXGUARD SOLUTIONS INCORPORATED	Other Contracts Other Contracts		Various Various	297,240.45	
FRAMATOME	Turnkey Service Contract Labor		Various Various	64,200.00 2,842,553.85	
FRAMATOME INC	Turnkey Service Contract Labor		Various	65,316,266.26	
FRANKLIN ENERGY SERVICES LLC	Other Contracts		Various	3,627,098.15	
FRENZELIT INC	Baseload Contract Labor		Various	487,798.00	
GAFFNEY BOARD OF PUBLIC WORKS	Baseload Contract Labor		0107000	150,703.00	
GAIL SIMPSON & ASSOCIATES	Baseload Contract Labor		Various	208,529.40	
GAINES OIL COMPANY	Turnkey Service Contract Labor		Various	439,853.96	
GARTNER INC	Other Contracts		Various	288,000.00	
GASTON CC DALLAS BUS O	Other Contracts		Various	179,393.54	
GASTON FENCE CO INC GDS ASSOCIATES INC	Other Contracts		Various	423,208.43	
GE	Other Contracts Peak/Unplanned Contract Labor		Various 0531100	68,529.37	
GE GRID SOLUTIONS US LLC	Baseload Contract Labor		Various	95,495.08 1,004,420.50	
GE STEAM POWER INC	Turnkey Service Contract Labor		Various	13,677,023.92	
GE VERNOVA INTERNATIONAL HOLDINGS INC	Baseload Contract Labor		Various	1,912,623.19	
GENERAL ATOMICS	Turnkey Service Contract Labor		0107000	77,489.00	
GENERAL ELECTRIC COMPANY	Baseload Contract Labor		Various	1,339,720.75	
GENERAL ELECTRIC INTERNATIONAL INC	Turnkey Service Contract Labor		Various	5,161,449.29	
GEOLOGIC EXPLORATION INC	Turnkey Service Contract Labor		Various	3,023,480.26	
GEORGIA WESTERN INC	Baseload Contract Labor		Various	241,127.95	
GEOSYNTEC CONSULTANTS	Turnkey Service Contract Labor		Various	2,651,924.04	
GGC GRADING LLC GIBSON LAWN CARE LLC	Turnkey Service Contract Labor		Various	1,089,650.00	
GLENN INDUSTRIAL GROUP INC	Baseload Contract Labor Baseload Contract Labor		Various Various	94,384.00	
GLOBAL RENTAL CO INC	Baseload Contract Labor		Various	133,517.60 284,541.95	
GLOBALLOGIC INC	Turnkey Service Contract Labor		Various	710,982.62	
GMB POWERLINE SERVICES LLC	Baseload Contract Labor		0593000	67,170.84	
GNAP LLC	Turnkey Service Contract Labor		Various	438,308,00	
GOVERNOR CONTROL SYSTEMS INC	Other Contracts		0121500	200,000.00	
GOWDY ELECTRIC LLC	Other Contracts		Various	113,474.00	
GPI GEOSPATIAL INC	Turnkey Service Contract Labor		Various	873,712.64	
GRACE CONSULTING INC	Baseload Contract Labor		Various	60,727.00	
GRADY ALLEN BRADLEY	Other Contracts		Various	208,568.20	
GRASSHOPPERS AND SONS LLC	Baseload Contract Labor		Various	169,354.82	
GRASSY POND WATER COMPANY INC GRAYCOR SOUTHERN INC	Baseload Contract Labor		Various	313,106.30	
GREAT LAKES PETROLEUM	Baseload Contract Labor Baseload Contract Labor		Various Various	4,419,553.16	
GREAT SOUTHWESTERN CONSTRUCTION INC	Baseload Contract Labor		Various	237,973.44 1,584,232.55	
GREEN STATE POWER LLC	Other Contracts		Various	524.185.39	
GREENSBORO-RANDOLPH MEGASITE FOUNDATION	Baseload Contract Labor		0107000	928,000.00	
GREGG INDUSTRIAL INSULATORS INC	Baseload Contract Labor		Various	2,841,706.40	
GREGORY ELECTRIC COMPANY INC	Baseload Contract Labor		Various	2,794,982.08	
GREGORY POOLE EQUIPMENT COMPANY	Turnkey Service Contract Labor		Various	60,957.37	
GRID ONE SOLUTIONS INC	Baseload Contract Labor		Various	3,972,154.82	
GRIFFIN GEAR INC	Turnkey Service Contract Labor		Various	226,967.25	
GSB INDUSTRIES INC	Turnkey Service Contract Labor		Various	890,358.60	
GSD SITE SERVICES LLC	Baseload Contract Labor		0107000	55,937.30	
GUIDANT GUIDANT GROUP INC	Peak/Unplanned Contract Labor Staff Augmentation		Various	86,416.20	
GUIDEHOUSE INC	Other Contracts		Various Various	99,079,334.72 395,890.92	
GULF EQUIPMENT CORP	Contract/Outside Services NLBR		Various	3,938,467.29	

CHARGES FOR OUTSIDE PROFESSIONAL AND OTHER CONSULTATIVE SERVICES				
Name	Description of Services and Project or Case	Basis of Charge	Account Charged	Aggregate Payments
(a) (Note 1)	(b)	(c)		(d)
GUNNCO PUMP & CONTROL INC	Turnkey Service Contract Labor		Various	74,231.86
GUY M TURNER INC	Baseload Contract Labor		Various	753,089.61
GWYN ELECTRICAL PLUMBING HEATING	Other Contracts		Various	795,448.30
H CLAY MOORE & ASSOCIATES INC	Turnkey Service Contract Labor		Various	151,150.80
HACH COMPANY	Baseload Contract Labor		Various	95,149.06
HAGAN & ASSOCIATES INC	Contract/Outside Services NLBR		Various	81,417.39
HAL ALEXANDER	Baseload Contract Labor		Various	240,629.44
HALEY & ALDRICH INC HARI BOL INC	Baseload Contract Labor		Various	50,440.85
HARTIGEN SOLUTIONS LLC	Other Contracts Contract/Outside Services NLBR		Various Various	274,529.52
HARTSELL BROS FENCE CO INC	Other Contracts		Various	74,729.26 164,626.00
HAYNSWORTH SINKLER BOYD PA	Other Contracts		Various	912,733.49
HAYWARD TYLER INC	Turnkey Service Contract Labor		0107000	346,004.14
HAZ-MAT ENVIRONMENTAL SERVICES LLC	Turnkey Service Contract Labor		Various	1,299,460.71
HDR ENGINEERING INC OF THE CAROLINAS	Turnkey Service Contract Labor		Various	15,041,295.84
HEARTLAND	Tumkey Service Contract Labor		Various	75,000.00
HEARTLAND CONTRACTING LLC	Baseload Contract Labor		Various	1,458,023.42
HEARTLAND TOWER SOLUTIONS LLC	Baseload Contract Labor		Various	443,844.19
HEIDRICK & STRUGGLES INTERNATIONAL INC	Other Contracts		0912000	124,000.00
HELVEY & ASSOC INC	Turnkey Service Contract Labor		Various	594,360.97
HEPACO LLC	Turnkey Service Contract Labor		Various	566,757.46
HERC RENTALS INC	Baseload Contract Labor		Various	365,606.73
HERS AND HIS PLUMBING SERVICES LLC	Other Contracts		Various	137,631.00
HG GLOBAL SERVICES INC	Turnkey Service Contract Labor		Various	195,388.00
HI TECH	Turnkey Service Contract Labor		0532100	125,297.00
HI TECH SOLUTIONS LLC	Other Contracts		Various	746,883.96
HIGHTOWERS PETROLEUM CO HITACHI ENERGY USA INC	Turnkey Service Contract Labor Turnkey Service Contract Labor		Various Various	373,535.16
HITECH	Peak/Unplanned Contract Labor		0530000	14,402,919.14 96,176.93
HODGES TAYLOR ART CONSULTANCY LLC	Turnkey Service Contract Labor		Various	377,030.78
HOFFMAN & HOFFMAN INC	Other Contracts		Various	93,500.00
HOLCOMBS OFFICE SUPPLY INC	Baseload Contract Labor		0107000	55,528.00
HORIZON LED ENERGY SOLUTIONS INC	Other Contracts		Various	470,606.81
HOT ROCK HAULERS TA A J TRANS	Turnkey Service Contract Labor		Various	967,294.24
HOTELTECH INTERNATIONAL	Other Contracts		Various	245,696.00
HOWDEN USA COMPANY	Baseload Contract Labor		Various	632,428.70
HSI WORKPLACE COMPLIANCE SOLUTIONS INC	Baseload Contract Labor		Various	63,098.20
HST LLC	Baseload Contract Labor		Various	1,512,301.09
HUNTER HALL	Turnkey Service Contract Labor		Various	120,806.60
HUNTON ANDREWS KURTH LLP	Other Contracts		Various	365,767.49
HYDRADYNE LLC	Other Contracts		Various	99,265.76
HYDRA-POWER SYSTEMS INC HYDRATIGHT OPERATIONS INC	Baseload Contract Labor		Various	508,244.00
HYDRO AIR HUGHES LLC	Staff Augmentation		0107000	52,227.18
HYDRO EXCAVATORS LLC	Turnkey Service Contract Labor Baseload Contract Labor		Various Various	525,968.00
HYDRO SOUTH INC	Turnkey Service Contract Labor		Various	2,131,052.89 278,342.30
HYDROAIRE SERVICE INC	Turnkey Service Contract Labor		0107000	206,962.89
HYDROEXCAVATORS LLC	Baseload Contract Labor		Various	229,989.50
HYDROPOINT LLC	Baseload Contract Labor		0107000	68,660.00
I2SMS LLC	Other Contracts		Various	1,409,719.49
IC LOGIC INC	Turnkey Service Contract Labor		Various	106,546.72
ICF RESOURCES LLC	Other Contracts		Various	1,023,913.18
IDDEAL CONCEPTS INC	Turnkey Service Contract Labor		Various	505,890.48
IEPSON CONSULTING ENTERPRISES INC	Other Contracts		Various	56,331.28
IG TRUE GRIT PARENT HOLDINGS INC	Staff Augmentation		Various	317,137.70
IGM RESINS USA INC	Other Contracts		0557000	73,293.83
IHI SOUTHWEST TECHNOLOGIES INC	Turnkey Service Contract Labor		Various	60,246.00
IHS GLOBAL INC ILRT	Other Contracts		0524000 Verious	160,229.82
ILRT INC	Turnkey Service Contract Labor Other Contracts		Various	950,000.00
IMI CRITICAL ENGINEERING LLC	Peak/Unplanned Contract Labor		Various 0512100	798,042.61 50,040.00
IMPERIAL RESTROOMS INC	Turnkey Service Contract Labor		Various	82,940.00
IN APPALACHIAN SITEWO	Other Contracts		Various	81,965.00
INCORP INDUSTRIES LLC	Baseload Contract Labor		Various	8,407,350.97
INDUSTRIAL HANDLING SOLUTIONS LLC	Contract/Outside Services NLBR		Various	799,496.45
INDUSTRIAL HELICOPTERS LLC	Baseload Contract Labor		Various	288,225.00
INDUSTRIAL MAINTENANCE & AUTOMATION LLC	Baseload Contract Labor		Various	3,169,607.55
INDUSTRIAL RUBBER SPECIALTIES INC	Contract/Outside Services NLBR		Various	117,895.54
INDUSTRIAL SCIENTIFIC CORP	Baseload Contract Labor		Various	119,137.17
INDUSTRIAL SERVICES GROUP INC	Turnkey Service Contract Labor		0107000	178,299.00
INFOSYS LIMITED	Turnkey Service Contract Labor		Various	1,044,177.54
INFRATECH CORPORATION	Baseload Contract Labor		Various	41,192,611.39

CHARGES FOR OUTSIDE PROFESSIONAL AND OTHER CONSULTATIVE SERVICES					
Name (a) (Note 1)	Description of Services and Project or Case	Basis of Charge	Account Charged	Aggregate Payments	
INGERSOLL RAND INDUSTRIAL US INC	(b) Baseload Contract Labor	(c)	Various	d)	
INMOMENT INC	Other Contracts		Various	577,990.41	
INNOMOTICS LLC	Turnkey Service Contract Labor		Various	271,516.51 1,204,900.47	
IN-PLACE MACHINING CO	Turnkey Service Contract Labor		Various	437,324.15	
INSIGHT DIRECT USA INC	Turnkey Service Contract Labor		Various	330,932.57	
INSIGHT SERVICES INC	Baseload Contract Labor		Various	88,327.45	
INSTEL POWER SERVICES	Peak/Unplanned Contract Labor		Various	98,670.28	
INSTITUTE OF NUCLEAR POWER OPERATIONS	Baseload Contract Labor		Various	263,412.52	
INSTRUMENT MANUFACTURING COMPANY	Baseload Contract Labor		Various	93,868.63	
INTEGRA SERVICES TECHNOLOGIES INC	Contract/Outside Services NLBR		Various	531,529.44	
INTEGRATED POWER SERVICES LLC	Turnkey Service Contract Labor		Various	404,347.73	
INTEGRATED TECH CONSULTANTS INC	Staff Augmentation		Various	96,121.12	
INTERCONTINENTAL DEVELOPMENT INC	Turnkey Service Contract Labor		Various	53,554.00	
INTERGRAPH CORPORATION	Staff Augmentation		Various	56,380.22	
INTERNATIONAL BUSINESS MACHINES CORP	Other Contracts		Various	70,103.46	
INTERTEK USA INC	Turnkey Service Contract Labor		Various	149,000.00	
IPAC CONSULTING INC	Contract/Outside Services NLBR		Various	207,242.38	
IQGEO AMERICA INC	Staff Augmentation		Various	140,998.16	
IRBY CONSTRUCTION COMPANY	Baseload Contract Labor		Various	114,073.54	
ISM INC	Turnkey Service Contract Labor		Various	59,029.54	
J & J PAINTING SOLUTION LLC	Baseload Contract Labor		Various	96,712.71	
J D POWER:	Other Contracts	1	Various	148,400.00	
J DAVIS INC	Baseload Contract Labor		Various	137,775.42	
J E OSWALT AND SONS HEAVY HAULING AND	Baseload Contract Labor		Various	608,505.60	
J KENNEDY AND ASSOCIATES INC	Other Contracts		Various	60,731.89	
J L RAPER CORP	Turnkey Service Contract Labor		Various	113,143.76	
J MICHAEL HOLLINGSWORTH	Baseload Contract Labor		Various	82,511,15	
JENKINS ELECTRIC COMPANY	Baseload Contract Labor		Various	81,797.47	
JENSEN HUGHES INC	Turnkey Service Contract Labor		Various	1,580,338.07	
JET EDGE ACQUISITION LLC	Contract/Outside Services NLBR		0107000	51,945.00	
JIM DICKERSON PLUMBING INC	Other Contracts		Various	937,520.94	
JINGOLI POWER LLC	Contract/Outside Services NLBR		Various	15,806,221.32	
JOHN T MEEHAN	Baseload Contract Labor		Various	2,733,309.60	
JOHNSON CONTROLS FIRE PROTECTION LP	Other Contracts		Various	356,803.62	
JOHNSON MIRMIRAN & THOMPSON INC	Turnkey Service Contract Labor		Various	106,460.03	
JONES LANG LASALLE AMERICAS INC	Other Contracts		Various	53,664,276.47	
JS&S WATER HOLDINGS LLC	Turnkey Service Contract Labor		Various	237,388.00	
JSC NAC KAZATOMPROM	Other Contracts		Various	29,375,600.00	
K MACHINE INDUSTRIAL SERVICES	Turnkey Service Contract Labor		Various	967,651.26	
K&A ENGINEERING CONSULTING PC	Baseload Contract Labor		Various	1,963,951.74	
KAIZEN CONSULTING LLC	Other Contracts		Various	159,359.60	
KALSI ENGINEERING INC	Turnkey Service Contract Labor		Various	100,147.16	
KCI TECHNOLOGIES INC	Baseload Contract Labor		Various	1,555,324.54	
KDM INDUSTRIAL SERVICES LLC	Turnkey Service Contract Labor		Various	3,896,034.77	
KEMCO OF BURLINGTON INC	Other Contracts		Various	267,238.61	
KEOWEE UNLIMITED LLC	Baseload Contract Labor		Various	79,061.13	
KERNS TRUCKING INC	Turnkey Service Contract Labor		Various	146,474.50	
KEYSTONE CONSTRUCTORS INC	Turnkey Service Contract Labor		Various	28,354,525.05	
KF DAVIS HOMEBUILDERS AND CONSTRUCTION	Turnkey Service Contract Labor		Various	1,439,390.00	
KFORCE INC	Baseload Contract Labor		Various	628,919.00	
KIEWIT ENGINEERING GROUP INC	Turnkey Service Contract Labor		0183000	998,920.00	
KINECTRICS AES INC	Turnkey Service Contract Labor		Various	5,575,657.23	
KINETRICS	Other Contracts		Various	148,000.00	
KISINGER CAMPO & ASSOC CORP	Baseload Contract Labor		Various	148,896.70	
KLD ENGINEERING PC	Turnkey Service Contract Labor		Various	88,300.00	
KLEINSCHMIDT ASSOCIATES PA PC	Turnkey Service Contract Labor		Various	516,795.12	
KNUTH MACHINE TOOLS USA INC	Turnkey Service Contract Labor		Various	147,018.00	
KOENIG ENGINEERING INC	Baseload Contract Labor		Various	300,662.23	
KONE CRANES	Turnkey Service Contract Labor		Various	276,612.00	
KONECRANES NUCLEAR EQUIPMENT AND	Turnkey Service Contract Labor		Various	356,687.86	
KONTEK INDUSTRIES INC	Turnkey Service Contract Labor		Various	205,152.84	
KOPPERS UTILITY SERVICES LLC	Baseload Contract Labor		Various	697,242.10	
KPMG LLP	Contract/Outside Services NLBR		0588100	97,609.50	
KREBS STAMOS GROUP LLC	Staff Augmentation		Various	61,062.53	
KRUT LED LLC	Other Contracts		Various	717,976.97	
KUBRA DATA TRANSFER LTD	Other Contracts		Various	3,985,981.83	
KUENZ AMERICA INC	Baseload Contract Labor		0107000	182,831.77	
KVA COMMUNICATIONS SC LLC	Turnkey Service Contract Labor		Various	953,641.43	
L & M INDUS CONTRACTING INC	Baseload Contract Labor		Various	81,212.94	
L3 HARRIS TECHNOLOGIES INC	Baseload Contract Labor		Various	1,441,679.29	
L3 MAPPS INC	Turnkey Service Contract Labor		Various	177,100.00	
LABORATORY CORPORATION OF AMERICA	Turnkey Service Contract Labor		Various	133,299.17	

CHARGES FOR OUTSIDE PROFESSIONAL AND OTHER CONSULTATIVE SERVICES					
Name (a) (Note 1)	Description of Services and Project or Case	Basis of Charge	Account Charged	Aggregate Payments	
	(b)	(c)		d)	
LAFAVORITE INDUSTRIES INC	Turnkey Service Contract Labor		Various	96,577.00	
LAKE ELECTRIC LAKE ELECTRIC COMPANY INC	Turnkey Service Contract Labor		0107000	58,354.00	
LAKE RESPONSE LLC	Turnkey Service Contract Labor Turnkey Service Contract Labor		Various Various	2,392,544.21	
LAKESIDE ENVIRONMENTAL CONSULTANTS LLC	Baseload Contract Labor	ı	Various	86,719.95 4,328,882.78	
LANDIS&GYR TECHNOLOGY INC	Staff Augmentation	1	0107000	229,758.50	
LANDMASTERS INC	Turnkey Service Contract Labor		Various	400,790.00	
LANGSTON CONSTRUCTION CO OF PIEDMONT LLC	Turnkey Service Contract Labor		Various	6,666,016.57	
LAURENS ELECTRIC COOPERATIVE INC	Baseload Contract Labor		0107000	86,067.07	
LAW OFFICE OF JEREMY D WEINSTEIN APC	Other Contracts		Various	144,244.15	
LAW OFFICE OF ROBERT W KAYLOR PA	Other Contracts		Various	77,729.70	
LBM INDUSTRIES INC	Baseload Contract Labor		Various	89,150.84	
LEAN PATHWAYS INC LECTRODRYER LLC	Other Contracts		Various Various	95,216.58	
LED DESIGNS INC	Turnkey Service Contract Labor Other Contracts	1	Various Various	929,542.31 82,236.80	
LEE ELECTRICAL CONSTRUCTION LLC	Baseload Contract Labor	1	Various	17,936,614.84	
LEGACY ENVIRONMENTAL SERVICES LLC	Turnkey Service Contract Labor		Various	815,646.72	
LEIDOS ENGINEERING LLC	Baseload Contract Labor		Various	5,842,463.22	
LENNOX INDUSTRIES INC	Other Contracts		Various	91,167.87	
LEWIS TREE SERVICE	Baseload Contract Labor		Various	333,036,31	
LG&E AND KU SERVICES COMPANY	Baseload Contract Labor		0593000	554,656.19	
LHOIST NORTH AMERICA	Staff Augmentation		Various	91,865.19	
LIGHTING CHARLOTTE LLC	Other Contracts		Various	83,873.20	
LIGHTSERVE CORPORATION	Other Contracts		Various	347,305.40	
LIME ENERGY CO LIME ENERGY SERVICES CO	Other Contracts		Various	247,632.95	
LINCOLN DERR PLLC	Other Contracts Other Contracts		0557000 Various	351,793.38	
LINETEC SERVICES LLC	Baseload Contract Labor		Various	83,252.64 11,697,505.61	
LIT CONSULTING LLC	Other Contracts		Various	97,000.00	
LITTLER MENDELSON PC	Other Contracts		Various	69,870.48	
LIVEOPS AGENT SERVICES LLC	Other Contracts		Various	795,997.96	
LLOYD C WILLIAMS III LLC	Baseload Contract Labor		Various	56,685.98	
LMT	Peak/Unplanned Contract Labor		0107000	33,147.34	
LMT	Peak/Unplanned Contract Labor		0532100	33,147.34	
LOADSPRING SOLUTIONS INC LOCKE LANE CONSTRUCTION COMPANY INC	Staff Augmentation		Various	53,079.27	
LONG CANE TRAILS LLC	Baseload Contract Labor Turnkey Service Contract Labor		Various 0107000	5,921,534.39	
LOST TIME CONTROL WEST INC	Baseload Contract Labor		Various	86,773.26 2,107,458.30	
LYNN THOMAS GRADING INC	Turnkey Service Contract Labor		Various	3,621,662.93	
M ARTHUR GENSLER JR & ASSOCIATES INC	Turnkey Service Contract Labor		Various	1,851,165.39	
M C DEAN INC	Turnkey Service Contract Labor		Various	138,492.00	
M J ELECTRIC LLC	Turnkey Service Contract Labor		Various	2,332,690.57	
MACQUARIE PHYSICAL COMMODITIES UK LTD	Other Contracts		Various	2,532,500.00	
MAINSTREAM COMMERCIAL DIVERS INC	Turnkey Service Contract Labor		Various	3,916,687.34	
MAINTENANCE AND RESTORATION SERVICES MARK D WALSH MD	Other Contracts		Various	124,775.60	
MARMON WATER INC	Contract/Outside Services NLBR Baseload Contract Labor		Various	68,118.00	
MASTEC NORTH AMERICA INC	Baseload Contract Labor		Various Various	278,815.49 8,223,883.29	
MATRIX SERVICE INC	Baseload Contract Labor		0593000	394,742.74	
MAXIM CRANE WORKS LP	Turnkey Service Contract Labor		Various	89.758.30	
MAXLITE INC	Other Contracts		Various	540,115.55	
MAXSON & ASSOCIATES INC	Turnkey Service Contract Labor		Various	139,795.00	
MB HAYNES CORP	Baseload Contract Labor		Various	148,200.05	
MB HAYNES CORPORATION	Other Contracts		Various	99,145.86	
MCCALL BROTHER DIVING INC	Baseload Contract Labor		Various	90,540.00	
MCDANIEL CONSTRUCTION OF CHEROKEE CTY	Baseload Contract Labor		0107000	64,968.00	
MCDONOUGH CONSTRUCTION RENTALS INC	Turnkey Service Contract Labor		Various	222,953.59	
MCG MECHANICAL MCGUIRE WOODS LLP	Turnkey Service Contract Labor Other Contracts		Various Various	847,946.91	
MCKIM & CREED INC	Baseload Contract Labor		Various	3,695,522.24 7,658,049.08	
MCKINSEY & COMPANY INC - UNITED STATES	Turnkey Service Contract Labor		Various	2,366,666.67	
MCR PERFORMANCE SOLUTIONS LLC	Staff Augmentation		Various	478,773.40	
MEADE INC	Turnkey Service Contract Labor		0593000	73,949.87	
MEARS GROUP INC	Baseload Contract Labor		0107000	1,620,810.76	
MECHANICAL ADVANTAGE INC	Baseload Contract Labor		Various	835,893.86	
MECHANICAL DYNAMICS & ANALYSIS LLC	Other Contracts		Various	1,607,233.70	
MECHANICAL DYNAMICS & ANALYSIS LLC MECHANICAL EQUIPMENT COMPANY	Turnkey Service Contract Labor Baseload Contract Labor		Various	797,651.50	
MERRICK GROUP	Peak/Unplanned Contract Labor		0107000 Various	112,927.80 981,012.87	
MERRILL COMMUNICATIONS LLC	Other Contracts		Various	344,657.46	
MESA ASSOCIATES INC	Turnkey Service Contract Labor		Various	962,040.83	
MESA ASSOCIATES LLC	Baseload Contract Labor		Various	9,757,611.59	

	Description of Services and Project	Basis of	T	
Name (a) (Note 1)	or Case (b)	Charge	Account Charged	Aggregate Paymer
ESSAGEBROADCAST LLC	Other Contracts	(c)	Various	865,864.5
GAD LLC	Other Contracts		Various	110,500.0
GX EQUIPMENT SERVICES LLC	Other Contracts		Various	84,178.8
ICHAELS ENERGY INC	Other Contracts		Various	996,792.5
ICROSOFT/CDW	Turnkey Service Contract Labor		0528000	99,351.3
ILLER INDUSTRIAL SUPPLY INC	Baseload Contract Labor		Various	115,651.3
ILLER TRANSFER	Turnkey Service Contract Labor		Various	184,934.2
ILLIKEN & COMPANY	Other Contracts		0557000	56,470.6
IIRION TECHNOLOGIES CANBERRA INC IISTRAS GROUP INC	Other Contracts		Various	5,165,203.4
ITSUBISHI POWER AMERICAS INC	Turnkey Service Contract Labor Turnkey Service Contract Labor		Various Various	299,116.1
IXONSITE USA INC	Turnkey Service Contract Labor		0108600	11,760,025.0 308,854.6
OBILE COMMUNICATIONS AMERICA INC	Turnkey Service Contract Labor		Various	3,212,020.5
OBYDICK TOTAL SOLUTIONS LLC	Turnkey Service Contract Labor		Various	70,408.
ODERN HIRE INC	Contract/Outside Services NLBR		Various	81,700.0
ODERN PLUMBING & BACKFLOW LLC	Other Contracts		Various	484,732.8
OHR SEPARATIONS RESEARCH INC	Baseload Contract Labor		0107000	60,825.2
OLE MASTER SERVICES CORP	Turnkey Service Contract Labor		Various	115,969.
ORETECH INC	Other Contracts		Various	76,854.
ORGAN CORP	Turnkey Service Contract Labor		Various	23,283,671.
ORGAN LEWIS	Other Contracts		0107000	227,314.
ORGAN LEWIS & BOCKIUS LLP	Other Contracts		Various	166,784.
ORRIS & ASSOCIATES	Turnkey Service Contract Labor		0530000	20,900.
ORRIS & ASSOCIATES	Turnkey Service Contract Labor		0532100	64,823.
ORRIS & ASSOCIATES INC	Turnkey Service Contract Labor		Various	144,415.
ORRIS MECHANICAL INC	Turnkey Service Contract Labor		Various	95,290.
OUNTAIN ENVIRONMENTAL SERVICES INC	Baseload Contract Labor		Various	133,880.
PR ASSOCIATES INC SS SOLUTIONS LLC	Turnkey Service Contract Labor		Various	1,025,281.
USGROVE CONSTRUCTION INC	Baseload Contract Labor Baseload Contract Labor		Various	214,520.
WRESOURCE INC	Baseload Contract Labor		Various Various	320,136.
AC INTERNATIONAL	Turnkey Service Contract Labor		Various	1,907,409.
ALCO COMPANY LLC	Turnkey Service Contract Labor		Various	89,211. 2,359,955.
ASS	Peak/Unplanned Contract Labor		Various	379,750.
ATIONAL HEAT EXCHANGE CLEANING CORP	Turnkey Service Contract Labor		0512100	79,437.
ATIONAL HEAT EXCHANGER	Turnkey Service Contract Labor		Various	50,000.
CS CORP	Contract/Outside Services NLBR		Various	556,389
ELSON TREE SERVICE LLC	Baseload Contract Labor		0593000	100,012.
EMEC INDUSTRIES LLC	Turnkey Service Contract Labor		0107000	71,050.
ETCO INC	Contract/Outside Services NLBR		0107000	93,500.
ETCO INC	Contract/Outside Services NLBR		0524000	9,426
ETZERO USA HOLDING INC	Other Contracts		Various	305,497
W MARKET WASTE SOLUTIONS LLC	Turnkey Service Contract Labor		Various	74,279
W RIVER ELECTRICAL CORPORATION	Baseload Contract Labor		Various	9,759,635
EXTAXIOM TECHNOLOGY	Contract/Outside Services NLBR		Various	146,934
EXTERA ENERGY CAPITAL HOLDING INC	Baseload Contract Labor		0107000	112,945
EXUS SOLUTIONS USA INC DRTH AMERICA SUBSTATION	Baseload Contract Labor		Various 0532100	516,265
ORTH AMERICA SUBSTATION ORTH AMERICAN SUBSTATION SERVICES LLC	Turnkey Service Contract Labor Other Contracts		Various	193,200
ORTH CAROLINA WILDLIFE RESOURCES	Turnkey Service Contract Labor		Various	762,307 537,651
ORTH CAROLINA 811 INC	Baseload Contract Labor		Various	502,757
ORTH CAROLINA ADVANCED ENERGY CORP	Turnkey Service Contract Labor		Various	309,380
RTH CAROLINA COMMUNITY ACTION ASSOC	Other Contracts		Various	1,959,424
ORTH CAROLINA DEPARTMENT OF	Other Contracts		Various	73,376
ORTH CAROLINA RAILROAD HOLDINGS I LLC	Baseload Contract Labor		0107000	2,372,000
RTH CAROLINA STATE UNIVERSITY	Other Contracts		Various	169,800
RTH INDUSTRIAL MACHINE LLC	Staff Augmentation		Various	491,452
RTH STATE ENVIRONMENTAL INC	Baseload Contract Labor		Various	2,488,158
PRTHERN STAR INDUSTRIES INC	Baseload Contract Labor		Various	1,476,301
VACHARGE INC	Other Contracts		Various	1,784,305
OVACHARGE LLC	Other Contracts		Various	1,672,183
C PAYELLO	Other Contracts		0107000	783,168
G PAYS LLC	Other Contracts		0557000	66,372
ICLEAR ENERGY INSTITUTE	Turnkey Service Contract Labor		Various	541,939
IMERICAL ADVISORY SOLUTIONS LLC	Turnkey Service Contract Labor		Various	83,271
ITSHELL LLC '5 GEOSPATIAL INC	Turnkey Service Contract Labor		Various	269,326
75 GEOSPATIAL INC VS	Staff Augmentation		Various	151,615
WS WS TECHNOLOGIES LLC	Turnkey Service Contract Labor		Various	165,916
L PARKER & SON GRADING CO	Turnkey Service Contract Labor		Various	342,922
BERMEYER HYDRO ACCESSORIES INC	Baseload Contract Labor Baseload Contract Labor		Various	151,645
PUMP LEVILLANO MODESSONIES INC	Daseload Contract Labor		Various Various	489,496

CHARGES FOR OUTSIDE	PROFESSIONAL AND OTHER CONSU	JLTATIVE S	ERVICES	
Name (a) (Note 1)	Description of Services and Project or Case	Basis of Charge	Account Charged	Aggregate Payments
****	(b)	(c)		d)
OFFICE ENVIRONMENTS INC	Turnkey Service Contract Labor		Various	659,138.71
ONECBI LLC	Turnkey Service Contract Labor		Various	14,345,192.57
ONECIS	Turnkey Service Contract Labor		Various	568,895.00
ONECIS INSURANCE COMPANY	Turnkey Service Contract Labor		Various	776,732.05
ONESOURCE RESTORATION LLC	Turnkey Service Contract Labor		0593000	509,041.58
ONLINE INFORMATION SERVICES INC	Contract/Outside Services NLBR		Various	1,097,148.66
ONSHORE QUALITY CONTROL SPECIALISTS INC	Baseload Contract Labor		Various	211,668.72
OPEN ACCESS TECHNOLOGY INTERNATIONAL INC	Turnkey Service Contract Labor		Various	383,115.88
OPEN ENERGY SOLUTIONS INC	Contract/Outside Services NLBR		Various	1,116,562.97
OPEN TEXT INC	Other Contracts		Various	142,299.37
OPERATIONAL TECHNOLOGY INTEGRATORS	Turnkey Service Contract Labor		Various	225,000.00
OPEX CORPORATION	Other Contracts		0903200	240,196.25
OPINION DYNAMICS CORPORATION	Other Contracts		Various	354,280.00
OPTIKA SCENICWORKS INC	Other Contracts		Various	181,035.00
DRANO USA LLC	Other Contracts		Various	9,586,605.79
ORBITAL ENERGY	Baseload Contract Labor		Various	165,819.37
ORC UTILITY&INFRASTRUCTURE LAND SERVICES	Turnkey Service Contract Labor		Various	500,385.39
ORR PROTECTION SYSTEMS INC	Baseload Contract Labor		Various	76,950.06
OTIS ELEVATOR COMPANY	Baseload Contract Labor		Various	290,726.41
DUTAGE SOLUTIONS LLC	Contract/Outside Services NLBR		Various	2,376,169.25
OVERLAND CONTRACTING INC	Other Contracts		Various	4,980,689.71
OWEN LOCKSMITH SERVICES LLC	Turnkey Service Contract Labor		Various	55,250.00
P CASSELS LAW PLLC	Other Contracts		Various	187,521.50
PACE ANALYTICAL SERVICES LLC	Other Contracts		Various	4,721,540.16
PACIFIC NETTING PRODUCTS INC	Turnkey Service Contract Labor		0107000	75,000.00
PALMETTO ASPHALT MAINTENANCE	Baseload Contract Labor		Various	100,092.00
PALMETTO UTILITY PROTECTION SERVICE INC	Baseload Contract Labor		Various	314,124.03
PAR WESTERN LINE CONTRACTORS LLC	Baseload Contract Labor		Various	9,603,855.17
PARAGON ENERGY SOLUTIONS LLC	Turnkey Service Contract Labor		Various	
PARAGON SYSTEMS INC	Baseload Contract Labor			246,210.02
PARK STREET STRATEGIES	Other Contracts		Various	9,665,466.04
PARKER POE ADAMS & BERNSTEIN LLP	· ·		Various	525,331.40
PARTNERS COMMUNICATIONS SERVICES INC	Other Contracts		Various	631,851.69
PATRICK ENGINEERING INC	Turnkey Service Contract Labor		Various	1,787,763.93
PATTERSON POPE	Staff Augmentation		Various	610,122.67
	Turnkey Service Contract Labor		0107000	53,608.00
PATTERSON POPE INC	Other Contracts		Various	127,895.18
PAYPAL KARENGEIGER	Other Contracts		0524000	55,235.90
PB PARENT HOLDCO LP	Baseload Contract Labor		Various	205,782.73
PCI	Peak/Unplanned Contract Labor		0531100	108,499.28
PENHALL COMPANY	Turnkey Service Contract Labor		Various	67,974.63
PERCHERON PROFESSIONAL SERVICES LLC	Turnkey Service Contract Labor		Various	3,581,213.19
PERFECTGIFT LLC	Other Contracts		Various	289,100.00
PERFORMANCE CONTRACTING GROUP INC	Baseload Contract Labor		Various	886,195.43
PERFORMANCE CONTRACTORS INC	Peak/Unplanned Contract Labor		Various	5,513,036.00
PERFORMANCE DESIGN TECHNOLOGIES INC	Turnkey Service Contract Labor		Various	79,700.00
PETERS EQUIPMENT COMPANY LLC	Turnkey Service Contract Labor		0107000	213,396.52
PHILLIP J MUNGO CO INC	Baseload Contract Labor		Various	1,222,895.35
PHILLIPS INDUSTRIAL SERVICES CORP	Turnkey Service Contract Labor		Various	305,170.00
PHILLIPS RECOVERIES INC	Turnkey Service Contract Labor		0107000	61,800.00
PHOENIX INDUSTRIAL SERVICES LLC	Turnkey Service Contract Labor		Various	204,558.08
PHOENIX SPIRIT GROUP LLC	Baseload Contract Labor		Various	2,123,956.06
PICKETT & ASSOCIATES LLC	Baseload Contract Labor		Various	267,238.33
PIEDMONT MAINTENANCE & SERVICES	Turnkey Service Contract Labor		Various	826,317.09
PIKE CORPORATION	Baseload Contract Labor		Various	4,274,470.63
PIKE ELECTRIC LLC	Baseload Contract Labor		Various	165,959,866.06
PILLSBURY WINTHROP SHAW PITTMAN LLP	Other Contracts		Various	78,660.25
PIONEER MOTOR BEARING	Turnkey Service Contract Labor		0107000	67,703.00
PIONEER MOTOR BEARING	Turnkey Service Contract Labor		0531100	14,277.00
PLANK ROAD FORESTRY LLC	Baseload Contract Labor		Various	1,043,843.45
PLASTOCOR INC	Turnkey Service Contract Labor		Various	1,872,600.00
PLUS FINANCE INC	Baseload Contract Labor		0593000	114,813.99
PME OF OHIO INC	Turnkey Service Contract Labor		Various	245,393.05
POWELL ELECTRICAL SYSTEMS INC	Turnkey Service Contract Labor		Various	562,370.63
POWER DELIVERY ALLIANCE LLC	Turnkey Service Contract Labor		0593000	1,355,805.08
POWER ENGINEERS INC	Baseload Contract Labor		Various	143,164.55
POWER GRID ENGINEERING LLC	Baseload Contract Labor		Various	8,036,066.74
POWER LINE SERVICES INC	Baseload Contract Labor		Various	
POWER RELAYING SOLUTIONS PLLC	Turnkey Service Contract Labor		Various	7,552,788.20
POWER SERVICES GROUP INC			Various Various	121,398.72
POWER SYSTEM SENTINEL TECHNOLOGIES LLC	Turnkey Service Contract Labor			983,929.22
OVILA OTOTEW SENTINEL TECHNOLOGIES LLC	Turnkey Service Contract Labor		Various	57,950.00
POWER TECHNICAL SERVICES LLC	Turnkey Service Contract Labor		Various	216,433.97

CHARGES FOR OUTSID	E PROFESSIONAL AND OTHER CONS	ULTATIVE SI	ERVICES	
Name (a) (Note 1)	Description of Services and Project or Case (b)	Basis of Charge	Account Charged	Aggregate Payments
POWERGRID SERVICES LLC	Turnkey Service Contract Labor	(c)	Various	d) 550,385.36
POWERHOUSE RECYCLING INC	Turnkey Service Contract Labor		0108600	107,853.60
POWERSECURE INC	Other Contracts		Various	52,693.93
PRECISE WELDING SERVICE LLC	Peak/Unplanned Contract Labor		Various	2,998,090.07
PRECISION VALVE GROUP INC	Baseload Contract Labor		Various	59,106.51
PREMIER CORROSION PROTECTION SERVICE INC	Turnkey Service Contract Labor		0107000	81,146.10
PRICE WATERHOUSE COOPERS LLP	Contract/Outside Services NLBR		Various	253,050.81
PRIMORIS T&D SERVICES LLC	Baseload Contract Labor		Various	15,291,728.62
PRIVATE PROFESSIONAL SERVICES INC	Turnkey Service Contract Labor		Various	316,663.91
PROCESS EQUIPMENT INC	Turnkey Service Contract Labor		Various	282,775.80
PROCUTTERS LAWNSCAPES INC	Baseload Contract Labor		Various	199,348.15
PROFESSIONAL LIGHTING & SUPPLY INC	Other Contracts		Various	118,745.38
PROGRESSIVE SOLUTIONS LLC	Baseload Contract Labor		Various	2,732,882.96
PROJECT RESOURCES GROUP INC	Baseload Contract Labor		Various	384,841.09
PROJECTILE TUBE CLEANING INC	Baseload Contract Labor		0513100	61,860.00
PROMODULAR LLC	Turnkey Service Contract Labor		Various	64,400.00
PRO-SEAL INC	Baseload Contract Labor		Various	84,330.00
PTI TRANSFORMERS LP	Baseload Contract Labor		0107000	90,000.00
PUREFLOW INC	Baseload Contract Labor		Various	914,132.88
QCS ACQUISITION CORP	Turnkey Service Contract Labor		Various	353,217.50
QSI INC	Baseload Contract Labor		Various	69,908,595.54
QUALITY OIL COMPANY LLC	Baseload Contract Labor		Various	185,959.82
QUALITY SITE SOLUTIONS	Turnkey Service Contract Labor		Various	57,951.58
QUALTEK RECOVERY LOGISTICS LLC	Baseload Contract Labor		Various	373,757.33
QUALTRICS LLC	Other Contracts		Various	671,658.00
QUALUS LLC	Baseload Contract Labor		Various	4,491,493.57
QUANTUM SPATIAL INC	Staff Augmentation		Various	1,339,785.43
QUASAR RESOURCES PTY LTD	Other Contracts		Various	6,671,500.00
QUEEN LIGHTING LLC	Other Contracts		Various	118,069.24
QUEST DIAGNOSTICS	Other Contracts		Various	236,313.48
QUESTLINE INC	Other Contracts		Various	53,804.11
QUINN EMANUEL URQUHART & SULLIVAN LLC	Other Contracts		Various	79,748.15
R AND D STRATEGIC SOLUTIONS LLC	Other Contracts		0923000	109,772.09
R E DUPILL & ASSOCIATES LTD	Other Contracts		Various	95,003.95
RADIATION SAFETY & CONTROL SERVICES INC	Turnkey Service Contract Labor		Various	53,273.66
RADIOSOFT INC	Contract/Outside Services NLBR		0107000	104,875.00
RADIX LOT LLC	Other Contracts		Various	73,971.27
RAMCO FABRICATORS INC	Baseload Contract Labor		Various	77,482.98
RANDOLPH COUNTY	Baseload Contract Labor		0107000	600,000.00
RANDY COBB GRADING LLC	Turnkey Service Contract Labor		Various	108,571.70
RE MASON	Turnkey Service Contract Labor		Various	698,334.00
REAGENT CHEMICAL & RESEARCH INC	Turnkey Service Contract Labor		Various	103,356.67
REARDEN CONSULTING LLC	Peak/Unplanned Contract Labor		0107000	95,666.48
REGIONAL UTILITY SERVICES INC	Baseload Contract Labor		Various	1,476,346.63
REI CONSTRUCTION SERVICES INC	Turnkey Service Contract Labor		Various	4,182,482.75
REI ENGINEERS INC	Other Contracts		Various	483,014.25
REINHAUSEN MANUFACTURING INC	Baseload Contract Labor		0107000	469,317.79
RELADYNE LLC	Other Contracts		0531100	314,500.00
RELADYNE RELIABILITY SERVICES INC	Baseload Contract Labor		Various	188,562.00
REMBCO GEOTECHNICAL CONTRACTORS INC	Turnkey Service Contract Labor		0108600	57,113.00
RENEWABLE DESIGN ASSOCIATES LLC	Turnkey Service Contract Labor		Various	468,677.61
RENTZ EDEN OIL LLC	Baseload Contract Labor		Various	86,988.67
RESDENTIAL GRADINNG & SEPTIC LLC	Turnkey Service Contract Labor		Various	66,000.00
RESEARCH TRIANGLE INSTITUTE	Turnkey Service Contract Labor		Various	206,000.75
RESERVOIR ENVIRONMENTAL MANAGEMENT INC	Other Contracts		Various	152,195.78
RESOURCE ASSET MANAGEMENT SOLUTIONS LLC	Baseload Contract Labor		Various	750,807.86
RESOURCE INNOVATIONS INC	Other Contracts		Various	819,205.17
RETUBECO INC	Other Contracts		0107000	150,167.00
REVENEW INTERNATIONAL LLC	Baseload Contract Labor		0593000	123,452.26
REXEL USA INC	Baseload Contract Labor		Various	300,951.97
RILEY POWER INC	Baseload Contract Labor		0512100	57,429.00
RIMMER SERVICES LLC	Baseload Contract Labor		Various	96,359.50
RIVERHILL PSYCHOLOGICAL ASSOCIATES SC	Turnkey Service Contract Labor		Various	84,825.15
RJ LEE GROUP INC	Other Contracts		Various	146,855.80
RJ LEEPER CONSTRUCITON LLC	Turnkey Service Contract Labor		Various	2,376,661.46
RJK PROPERTY LLC	Other Contracts		0557000	57,523.31
ROANOKE CEMENT 0000192629	Turnkey Service Contract Labor		Various	1,058,020.87
ROBERT E MASON & ASSOCIATES INC	Turnkey Service Contract Labor		Various	3,630,958.10
ROBINSON GRAY STEPP & LAFFITTE LLC	Other Contracts		Various	193,044.49
ROBISON CONTRACTING INC	Turnkey Service Contract Labor		Various	799,457.40
ROOFERS SUPPLY OF GREENVILLE INC ROTATING EQUIPMENT REPAIR INC	Other Contracts Turnkey Service Contract Labor		Various Various	478,855.86

	DE PROFESSIONAL AND OTHER CONSU	JLTATIVE SI	ERVICES	
Name (a) (Note 1)	Description of Services and Project or Case	Basis of Charge	Account Charged	Aggregate Payme
***	(b)	(c)		(d)
OYSTER OIL CO INC	Baseload Contract Labor		Various	101,259
SI	Turnkey Service Contract Labor		0530000	135,000
-V INDUSTRIES INC	Turnkey Service Contract Labor		Various	342,680
&ME INC	Turnkey Service Contract Labor		Various	2,436,686
AEDACCO INC	Turnkey Service Contract Labor		Various	187,264
ALISBURY STREET HOTEL LLC	Other Contracts		0186195	75,200
ANBORN HEAD ENGINEERING PC	Other Contracts		Various	244,911
ARENS NUCLEAR & INDUSTRIAL SERVICES LLC	Turnkey Service Contract Labor		Various	59,572
ARGENT & LUNDY ENGINEERS	Baseload Contract Labor		Various	416,761
ARGENT & LUNDY LLC	Contract/Outside Services NLBR		Various	1,666,893
AVAGE SERVICES CORPORATION	Baseload Contract Labor		Various	1,591,976
CHNABEL ENGINEERING SOUTH PC	Other Contracts		Various	68,047
CHNEIDER ELECTRIC ENGINEERING LLC CHNEIDER ELECTRIC GRID AUTOMATION INC	Baseload Contract Labor		0107000	508,399
CHNEIDER ELECTRIC GRID ACTOMATION INC CHNEIDER ENGINEERING CORPORATION	Other Contracts Baseload Contract Labor		Various Various	187,438
				4,144,067
CHWEITZER ENGINEERING LABORATORIES INC COPE SERVICES INC	Baseload Contract Labor		Various	461,947
D MYERS LLC	Baseload Contract Labor Baseload Contract Labor		Various 0513100	540,327
ECURITAS CRITICAL INFRASTRUCTURE SERV	Baseload Contract Labor Baseload Contract Labor		Various	189,194 480,784
ECURMAR LLC	Turnkey Service Contract Labor		Various	629,519
EL ENGINEERING SERVICES INC	Baseload Contract Labor		Various	353,228
ENIOR FLEXONICS PATHWAY	Turnkey Service Contract Labor		0107000	488,162
ENTRY EQUIPMENT CORP	Baseload Contract Labor		Various	53,857
EQUOIA SERVICES LLC	Turnkey Service Contract Labor		Various	17,389,746
ERVICE ELECTRIC COMPANY	Turnkey Service Contract Labor		0593000	255,823
EVERE SERVICE SPECIALISTS INC	Turnkey Service Contract Labor		Various	117,444
EWELL CONTRACTORS INC	Baseload Contract Labor		Various	1,773,147
GC ENGINEERING LLC	Turnkey Service Contract Labor		Various	464,155
GH	Turnkey Service Contract Labor		Various	75,395
GS NORTH AMERICA INC	Other Contracts		Various	174,024
IDLEY AUSTIN LLP	Other Contracts		Various	60,258
EMENS:	Contract/Outside Services NLBR		Various	109,992
EMENS ENERGY INC	Turnkey Service Contract Labor		Various	39,892,384
IEMENS HP TURBINE	Turnkey Service Contract Labor		0532100	610,189
EMENS INDUSTRY INC	Baseload Contract Labor		Various	910,935
EMENS LARGE DRIVES LLC	Baseload Contract Labor		Various	673,380
IGNATURE UTILITY SERVICES LLC	Baseload Contract Labor		Various	728,590
IGNIFY NORTH AMERICA CORPORATION	Other Contracts		Various	269,128
IJ HOLDINGS LLC	Other Contracts		Various	57,053
IMPSON GUMPERTZ & HEGER INC	Turnkey Service Contract Labor		Various	1,068,768
ITETRACKER INC	Other Contracts		Various	102,10
MART ENERGY SYSTEMS INC	Other Contracts		Various	243,122
MARTLING INC	Contract/Outside Services NLBR		Various	77,488
MITH ANDERSON BLOUNT DORSETT	Baseload Contract Labor		Various	864,100
MITH SERVICES LLC	Baseload Contract Labor		Various	95,95
OLI ORGANIC INC	Other Contracts		0557000	716,46
OLIDSTATE CONTROLS LLC	Turnkey Service Contract Labor		Various	235,146
ONIC SYSTEMS INTERNATIONAL INC	Staff Augmentation		Various	257,324
OUTHEAST INDUSTRIAL EQUIPMENT INC	Contract/Outside Services NLBR		Various	128,86
OUTHEAST POWER CORP	Baseload Contract Labor		Various	54,563,22
OUTHEAST VALVE INC	Baseload Contract Labor		Various	768,609
OUTHEAST WOODLAND SERVICES	Baseload Contract Labor		Various	4,303,27
OUTHEASTERN AUTOMATION INC	Other Contracts		Various	339,20
OUTHEASTERN DOCK & DOOR	Baseload Contract Labor		Various	165,288
OUTHEASTERN LAND COMPANY INC	Turnkey Service Contract Labor		Various	3,703,38
OUTHERN ELEVATOR	Turnkey Service Contract Labor		Various	88,29
OUTHERN ELEVATOR CO INC	Turnkey Service Contract Labor		Various	2,218,274
OUTHERN FIELD MAINTENANCE AND	Baseload Contract Labor		0512100	76,520
OUTHERN INDUSTRIAL CONSTRUCTORS INC OUTHLAND EXCAVATING LLC	Baseload Contract Labor		Various	162,88
OUTHLAND EXCAVATING LLC OUTHWEST RESEARCH INSTITUTE	Turnkey Service Contract Labor		Various	1,237,92
	Other Contracts		Various	174,858
OUTHWESTERN BELL TELEPHONE COMPANY	Baseload Contract Labor		Various	145,31
OUTHWIRE COMPANY LLC PARKS ENERGY INC	Turnkey Service Contract Labor		0107000	70,07
TARNO ENERGI ING	Turnkey Service Contract Labor		0593000	84,27
	Other Contracts		Various Various	136,31
PARTANBURG COUNTY SCHOOL DISTRICT NO 7	Passiand Casterat at a		A A CONTINUE	495,23
PARTANBURG COUNTY SCHOOL DISTRICT NO 7 PECIALIZED RIGGERS & ERECTORS INC	Baseload Contract Labor			
PARTANBURG COUNTY SCHOOL DISTRICT NO 7 PECIALIZED RIGGERS & ERECTORS INC PECTRO ANALYTICAL INSTRUMENTS INC	Other Contracts		0186480	81,977
PARTANBURG COUNTY SCHOOL DISTRICT NO 7 PECIALIZED RIGGERS & ERECTORS INC PECTRO ANALYTICAL INSTRUMENTS INC PHERIS GALLERY INC	Other Contracts Turnkey Service Contract Labor		0186480 Various	81,977 423,508
PARTANBURG COUNTY SCHOOL DISTRICT NO 7 PECIALIZED RIGGERS & ERECTORS INC PECTRO ANALYTICAL INSTRUMENTS INC PHERIS GALLERY INC PRINKLR INC	Other Contracts Turnkey Service Contract Labor Other Contracts		0186480 Various Various	81,97 423,50 533,54
PARTANBURG COUNTY SCHOOL DISTRICT NO 7 PECIALIZED RIGGERS & ERECTORS INC PECTRO ANALYTICAL INSTRUMENTS INC PHERIS GALLERY INC	Other Contracts Turnkey Service Contract Labor		0186480 Various	81,97 423,50

Name (a) (Note 1) ITE LINE LIGHTING INC IEAVER LLC IPTOE & JOHNSON LLP IRLING INFOSYSTEMS INC IVE WOODSON INCORPORATED IWART ENGINEERING INC IWARTS GRADING HAULING INC IPM SERVICES LLC INCHANICAL LLC INCUTURAL INTEGRITY ASSOCIATES INCTURAL PRESERVATION SYSTEMS LLC IDSVIK	or Case (b) Other Contracts Baseload Contract Labor Other Contracts Other Contracts Baseload Contract Labor Turnkey Service Contract Labor Baseload Contract Labor Baseload Contract Labor Baseload Contract Labor Turnkey Service Contract Labor Turnkey Service Contract Labor	Charge (c)	Account Charged (Various Various Various Various Various Various	Aggregate Payme d) 255,310. 97,049. 102,615.
REAVER LLC RPTOE & JOHNSON LLP RELING INFOSYSTEMS INC RELING INFOSYSTEMS INC REVE WOODSON INCORPORATED REVART ENGINEERING INC REWARTS GRADING HAULING INC REM SERVICES LLC REMECHANICAL LLC RUCTURAL INTEGRITY ASSOCIATES RUCTURAL INTEGRITY ASSOCIATES RUCTURAL PRESERVATION SYSTEMS LLC	Other Contracts Baseload Contract Labor Other Contracts Other Contracts Baseload Contract Labor Turnkey Service Contract Labor Baseload Contract Labor Baseload Contract Labor Baseload Contract Labor Baseload Contract Labor Turnkey Service Contract Labor	<u>(c)</u>	Various Various Various Various	255,310. 97,049. 102,615.
EPTOE & JOHNSON LLP ERLING INFOSYSTEMS INC EVE WOODSON INCORPORATED EWART ENGINEERING INC EWARTS GRADING HAULING INC EWARTS GRADING HAULING INC EWARTS GRADING HAULING INC EWARTS GRADING HAULING INC EWARTS GRADING HAULING INC EWARTS GRADING HAULING INC EWECTURAL INTEGRITY ASSOCIATES EWECTURAL INTEGRITY ASSOCIATES INC EWECTURAL PRESERVATION SYSTEMS LLC	Other Contracts Other Contracts Baseload Contract Labor Turnkey Service Contract Labor Baseload Contract Labor Baseload Contract Labor Baseload Contract Labor Turnkey Service Contract Labor		Various Various	97,049. 102,615.
ERLING INFOSYSTEMS INC EVE WOODSON INCORPORATED EWART ENGINEERING INC EWARTS GRADING HAULING INC DRM SERVICES LLC EMECHANICAL LLC EUCTURAL INTEGRITY ASSOCIATES EUCTURAL INTEGRITY ASSOCIATES INC EUCTURAL PRESERVATION SYSTEMS LLC	Other Contracts Baseload Contract Labor Turnkey Service Contract Labor Baseload Contract Labor Baseload Contract Labor Baseload Contract Labor Turnkey Service Contract Labor		Various	
EVE WOODSON INCORPORATED EWART ENGINEERING INC EWARTS GRADING HAULING INC DRM SERVICES LLC EMECHANICAL LLC EUCTURAL INTEGRITY ASSOCIATES EUCTURAL INTEGRITY ASSOCIATES INC EUCTURAL PRESERVATION SYSTEMS LLC	Baseload Contract Labor Turnkey Service Contract Labor Baseload Contract Labor Baseload Contract Labor Baseload Contract Labor Turnkey Service Contract Labor			
EWART ENGINEERING INC EWARTS GRADING HAULING INC IRM SERVICES LLC IN MECHANICAL LLC IUCTURAL INTEGRITY ASSOCIATES IUCTURAL INTEGRITY ASSOCIATES INC IUCTURAL PRESERVATION SYSTEMS LLC	Turnkey Service Contract Labor Baseload Contract Labor Baseload Contract Labor Baseload Contract Labor Turnkey Service Contract Labor			92,850.
WARTS GRADING HAULING INC DRM SERVICES LLC MECHANICAL LLC SUCTURAL INTEGRITY ASSOCIATES SUCTURAL INTEGRITY ASSOCIATES INC SUCTURAL PRESERVATION SYSTEMS LLC	Baseload Contract Labor Baseload Contract Labor Baseload Contract Labor Turnkey Service Contract Labor		Various	220,769. 55,830.
MECHANICAL LLC RUCTURAL INTEGRITY ASSOCIATES RUCTURAL INTEGRITY ASSOCIATES INC RUCTURAL PRESERVATION SYSTEMS LLC	Baseload Contract Labor Baseload Contract Labor Turnkey Service Contract Labor		Various	500,077.
RUCTURAL INTEGRITY ASSOCIATES RUCTURAL INTEGRITY ASSOCIATES INC RUCTURAL PRESERVATION SYSTEMS LLC	Turnkey Service Contract Labor		0593000	116,037.
RUCTURAL INTEGRITY ASSOCIATES INC RUCTURAL PRESERVATION SYSTEMS LLC			Various	181,074.
RUCTURAL PRESERVATION SYSTEMS LLC	Trurnkey Service Contract Labor		0107000	65,000.
			Various	1,811,353
	Turnkey Service Contract Labor Turnkey Service Contract Labor		Various Various	667,152
IDSVIK SCANDPOWER INC	Turnkey Service Contract Labor		Various	123,547 79,822
BGRID SOLUTIONS LLC	Baseload Contract Labor		Various	917,155
SSTATION CONCRETE SERVICES INC	Baseload Contract Labor		Various	25,434,636
Z WTS USA INC	Turnkey Service Contract Labor		Various	70,803
LIVAN & CROMWELL LLP	Other Contracts		Various	574,850
MMIT ENVIRONMENTAL SERVICES LLC MMIT SOLUTIONZ INC	Contract/Outside Services NLBR Other Contracts		Various	1,298,562
ATER UTILITIES INC	Baseload Contract Labor		Various Various	196,935 109,043,635
BELT RENTALS	Rent		Various	218,11
IBELT RENTALS #000	Rent		Various	232,513
IBELT RENTALS INC	Other Contracts		Various	2,891,67
PERBOLT INC	Turnkey Service Contract Labor		0107000	216,375
PERIOR CRANES INC	Baseload Contract Labor		Various	934,906
PERIOR ENVIRONMENTAL SOLUTIONS LLC PERIOR FORESTRY SERVICES INC	Turnkey Service Contract Labor Baseload Contract Labor		Various 0571000	682,29
PERIOR INDUSTRIAL MAINTENANCE CO	Turnkey Service Contract Labor		Various	185,007 1,406,212
PERIOR PIPING FABRICATORS & ERECTORS	Turnkey Service Contract Labor		Various	798,14
PERIOR SOUND & CONSULTING LLC	Turnkey Service Contract Labor		Various	627,257
ITERRA CORP	Baseload Contract Labor		Various	3,608,366
TEM ONE HOLDINGS LLC	Peak/Unplanned Contract Labor		Various	3,486,839
TEM ONE LLC	Turnkey Service Contract Labor		0107000	235,235
LAWN CARE INC INER INDUSTRIES INC	Baseload Contract Labor Turnkey Service Contract Labor		Various Various	180,738 80,446
ROGGE AMERICA CORP	Turnkey Service Contract Labor		Various	128,664
ENERGY INC	Baseload Contract Labor		Various	199,819
HYDRO SP Z OO	Turnkey Service Contract Labor		Various	219,53
ASSOCIATES II LLC	Baseload Contract Labor		Various	51,948
M INDUSTRIAL	Turnkey Service Contract Labor		0530000	27,05
.M INDUSTRIAL .M INDUSTRIAL SERVICES INC	Turnkey Service Contract Labor Turnkey Service Contract Labor		0531100 Various	27,05
INDUSTRIAL LLC	Turnkey Service Contract Labor		Various	726,724 228,91
H ASSOC	Turnkey Service Contract Labor		Various	53,25
CH USA LLC	Staff Augmentation		Various	877,05
HSERV CONSULTING AND TRAINING LTD	Baseload Contract Labor		Various	1,279,84
CONSTRUCTION SERVICES INC	Turnkey Service Contract Labor		Various	1,471,61
-AFFECTS LLC	Other Contracts		Various	2,893,38
EDYNE LECROY INC EDYNE TECHNOLOGIES	Turnkey Service Contract Labor Turnkey Service Contract Labor		Various 0107000	329,38- 130,000
ICARVA MACHINERY COMPANY	Turnkey Service Contract Labor		Various	436,13
IEX JOINT-STOCK COMPANY	Other Contracts		Various	31,846,976
IEX-USA INCORPORATED	Other Contracts		Various	6,700,000
OPCO LLC	Turnkey Service Contract Labor		Various	3,999,16
RACON CONSULTANTS INC	Baseload Contract Labor		Various	1,808,61
RASOURCE GLOBAL CORPORATION RY F HAYES MD	Baseload Contract Labor		Various	199,30
SCO TECHNOLOGIES INC	Contract/Outside Services NLBR Turnkey Service Contract Labor		Various Various	64,839 785,289
ATLANTIC GROUP INC	Staff Augmentation		Various	79,743,70
BABCOCK & WILCOX COMPANY	Turnkey Service Contract Labor		Various	776,52
BOSTON CONSULTING GROUP INC	Turnkey Service Contract Labor		Various	480,00
COLT GROUP INTERMEDIATE HOLDINGS LLC	Other Contracts		Various	90,770
DIVERSIFIED UTILITY GROUP LLC	Turnkey Service Contract Labor		Various	2,711,05
ENVOY GROUP LLC F A BARTLETT TREE EXPERT COMPANY	Turnkey Service Contract Labor Baseload Contract Labor		Various 0571000	258,96
FISHEL CO	Other Contracts		Various	51,050 14,235,860
GEL GROUP INC	Other Contracts		Various	563,07
HILLER COMPANIES INC	Turnkey Service Contract Labor		Various	57,64
JOHN R MCADAMS COMPANY INC	Turnkey Service Contract Labor		Various	454,112
LYON FIRM PA	Other Contracts		Various	114,887
MERRICK GROUP	Turnkey Service Contract Labor		0532100	844,23

nts	
40 17 03 01 00 66 28	

Name	Description of Services and Project	Basis of	Account Charact	Aggregata Davis
Name (a) (Note 1)	or Case	Charge	Account Charged	Aggregate Paymen
HE MERRICK GROUP INC	(b) Turnkey Service Contract Labor	(c)	Various	(d) 6,593,399.8
HE METROLINA LANDSCAPE COMPANY	Other Contracts		Various	324,103.9
HE NATIONAL THEATRE FOR CHILDREN INC	Other Contracts		Various	369,500.2
HE SEFA GROUP	Turnkey Service Contract Labor		Various	9,545,782.9
HE SELECT GROUP US LLC	Contract/Outside Services NLBR		Various	268,920.5
HE STRESS CENTER CORP HE TURNING POINT GROUP LLC	Turnkey Service Contract Labor Contract/Outside Services NLBR		Various Various	109,529.4 139,937.1
HE UX CONSULTING COMPANY LLC	Other Contracts		Various	55,850.0
HEOREM GEO ASSOCIATES ENGINEERING PLLC	Turnkey Service Contract Labor		Various	615,994.9
HEOREM GEO INC	Baseload Contract Labor		Various	321,956.6
HERMAL ENGINEERING INTERNATIONAL	Turnkey Service Contract Labor		Various	7,980,350.0
HINK POWER SOLUTIONS LLC HOMAS BROOKS WOODLIEF	Baseload Contract Labor Turnkey Service Contract Labor		Various Various	5,627,460.5 185,725.0
HOMAS LAND CARE	Other Contracts		Various	57,284.5
IDAL ELECTRICAL SVCS INC	Other Contracts		Various	203,635.6
IGERTEK INDUSTRIAL SERVICES INC	Turnkey Service Contract Labor		Various	62,056.0
IMKEN MOTOR & CRANE SERVICES LLC	Turnkey Service Contract Labor		Various	1,954,957.4
LT-TURBO INC N SOLUTIONS INC	Turnkey Service Contract Labor		Various Various	890,061.4
N SOLUTIONS INC OL-CO INC	Turnkey Service Contract Labor Turnkey Service Contract Labor		Various Various	551,958.1 51,039.0
OTAL ENERGY CLAIM LLC	Other Contracts		Various	234,322.0
OWN OF SALEM	Turnkey Service Contract Labor		Various	85,000.0
RACY MACDOUGALL -	Other Contracts		Various	170,031.6
RAFFIC CONTROL SERVICES LLC	Baseload Contract Labor		Various	11,740,242.2
RANE COMFORT SOLUTIONS RANE US INC	Turnkey Service Contract Labor Turnkey Service Contract Labor		Various Various	621,923.9
RANS ASH INC	Turnkey Service Contract Labor		Various	151,284.5 79,472,169.7
RC ENGINEERS INC	Other Contracts		Various	737,564.8
RC ENVIRONMENTAL CORPORATION	Baseload Contract Labor		Various	107,526.3
RESCAL INC	Baseload Contract Labor		Various	51,425.1
RIDENT NEXT GEN SERVICE LLC RIDENT NGS	Turnkey Service Contract Labor		Various	398,317.5
RIDENT POWER SUPPORT SERVICES LLC	Turnkey Service Contract Labor Turnkey Service Contract Labor		0532100 Various	123,225.0 432,811.1
RIFECTA SERVICES COMPANY	Turnkey Service Contract Labor		Various	212,935.0
RILLIUM VALVES USA	Turnkey Service Contract Labor		Various	1,479,884.8
RIPLE J SOLUTIONS	Baseload Contract Labor		Various	318,831.5
ROUTMAN PEPPER HAMILTON SANDERS LLP	Other Contracts		Various	3,891,273.4
RUE NORTH CONSULTING LLC SG SOLUTIONS INC	Turnkey Service Contract Labor Turnkey Service Contract Labor		Various Various	505,778.8
URBINE GENERATOR CONSULTING INC	Turnkey Service Contract Labor		Various	1,407,255.9
URBINEPROS LLC	Baseload Contract Labor		Various	397,825.0
WG HOME WARRANTY SERVICES	Other Contracts		Various	287,905.4
YNDALE ENTERPRISES INC	Baseload Contract Labor		Various	230,373.
NIFIRST CORP NION TURF & LANDSCAPE INC	Baseload Contract Labor Baseload Contract Labor		Various Various	108,244.4
NITED CONVEYOR SUPPLY CO	Turnkey Service Contract Labor		Various	551,483. 682,946.
NITED ELECTRICAL CONTRACTORS INC OF	Baseload Contract Labor		Various	226,923.3
NITED ENERGY SERVICES LLC	Baseload Contract Labor		Various	58,419.6
NITED ENGINEERS & CONSTRUCTORS INC	Other Contracts		Various	29,883,769.
NITED MAIL NITED RENTALS	Other Contracts Rent		Various	84,923.
NITED RENTALS NORTH AMERICA INC	Turnkey Service Contract Labor		Various Various	358,444.0 692,015.2
NITED SITE SERVICES OF FLORIDA LLC	Turnkey Service Contract Labor		Various	63,197.
NITED STATES ENRICHMENT CORPORATION	Other Contracts		Various	8,482,889.
NITED UTILITY SERVICES HOLDINGS LP	Baseload Contract Labor		Various	106,409.
NIVAR SOLUTIONS USA INC	Baseload Contract Labor		Various	469,090.
NIVERSAL CONVEYOR RENTAL & LEASING INC NIVERSAL VOICE DATA	Turnkey Service Contract Labor Turnkey Service Contract Labor		Various Various	144,742. 5,147,670.
NIVERSAL VOICE DATA NIVERSITY OF NORTH CAROLINA	Other Contracts		Various	383,147.
PLIGHT INC	Other Contracts		Various	808,900.
RENCO LIMITED	Other Contracts		0120100	36,418,937.
S NUCLEAR REG COMM SIC HOLDING INC	Other Contracts		Various	120,470.
SIC HOLDING INC	Baseload Contract Labor Baseload Contract Labor		Various Various	3,697,458. 11,050,123.
TILI-SERVE LLC	Baseload Contract Labor		Various	35,541,909.
TILITY LINES CONSTRUCTION SERVICES INC	Baseload Contract Labor		Various	5,000,835.
TILITY LINES CONSTRUCTION SVC	Baseload Contract Labor		Various	246,081,873.
TILITY PARTNERS OF AMERICA LLC	Baseload Contract Labor		Various	10,761,056.
TILITYPOWER LLC ACUUM TRUCK RENTAL LLC	Turnkey Service Contract Labor Baseload Contract Labor		0593000 Various	150,176.
ALVE & ACTUATION SERVICES LLC	Turnkey Service Contract Labor		Various	66,600. 355,485.
ANQUISH FENCING INC	Baseload Contract Labor		Various	12,167,812.
	I		1	1

NTURESIM CORPORATION OLIA NORTH AMERICA INC OLIA WATER TECHNOLOGIES INC OLIA WATER TECHNOLOGIES INC OLIA WATER TECHNOLOGIES INC OLIA WATER TECHNOLOGIES INC OLIA WATER TECHNOLOGIES INC OLIA WATER TECHNOLOGIES INC OLIA WATER TECHNOLOGIES INC OLIA WATER TECHNOLOGIES INC OLIA WATER TECHNOLOGIES INC OLIA WATER TECHNOLOGIES INC OLIA WATER TECHNOLOGIES INC OLIA WATER TECHNOLOGIES INC OLIA WATER TECHNOLOGIES INC OLIA WATER TECHNOLOGIES INC OHOR Contracts Turniey Service Contract Labor OHOR Contracts OHOR CONTRACTS OHOR CONTRACTS OHOR CONTRACTS OHOR CONTRACTS OHOR CONTRACTS OHOR CONTR	Name	Description of Services and Project	Basis of	Account Charged	Aggregate Paymo
NITURESWIN CORPORATION	(a) (Note 1)	or Case	Charge		1
OLIA NORTH AMERICA INC OLIA WITTER TECHNOLOGIES INC OLIA WITTER TECHNOLOGIES INC OLIA WITTER TECHNOLOGIES INC OLIA WITTER TECHNOLOGIES INC OLIA WITTER TECHNOLOGIES INC OLIA WITTER TECHNOLOGIES INC OLIA WITTER TECHNOLOGIES INC Turnley Service Contract Labor ORTHOCORPORATION STA SFS JY LLC ORTHOCORPORATION	NTURESUM CORPORATION		(0)		
OLIA WATER TECHNOLOGIES INC OLIA WATER SEAN COUNTY SOLUTIONS LLC DOUBLA WATE BLASH CONTRACTORS INC SESCIOLA WATER SEAN CONTRACTORS INC SESCIOLA WATER SEAN CONTRACTORS INC STA INDUSTRIAL CONTRACTORS INC STA INDUSTRIAL CONTRACTORS INC STA SEAN FULL SEAN SEAN FULL O MARKET INC OTHER CONTRACTORS INC SESCIOLA SEAN CONTRACTORS INC SESCIOLA SEAN CONTRACTORS INC SESCIOLA SEAN CONTRACTORS INC SESCIOLA SEAN CONTRACTORS INC SESCIOLA SEAN CONTRACTORS INC SESCIOLA SEAN CONTRACTORS INC TURNEY SERVICE CONTRACT Labor TURNEY SERVICE CONTRACT Labor SESCIOLA SERVICE SEAN CONTRACTORS INC SESCIOLA SEAN CONTRACTORS INC SESCIOLA SEAN CONTRACTORS INC SESCIOLA SEAN CONTRACTORS INC SESCIOLA SEAN CONTRACTORS INC SESCIOLA SEAN CONTRACTORS INC SESCIOLA SEAN CONTRACTORS INC SESCIOLA SEAN CONTRACTORS INC SESCIOLA SEAN CONTRACTORS INC SESCIOLA SEAN CONTRACTORS INC SESCIOLA SEAN CONTRACTORS INC SESCIOLA SEAN CONTRACTORS INC SESSION CO	EOLIA NORTH AMERICA INC				1
OLIA WTS USA INC MICROTY TECHNOLOGY SOLUTIONS LLC DIRECTOR TECHNOLOGY SOLUTIONS LLC DIRECTOR TECHNOLOGY SOLUTIONS LLC DIRECTOR TO CONTROL SERVICES DIRECTOR TO CONTROL SERVICES SIT ASES AY LLC OMERCETING OMERCE	EOLIA WATER TECHNOLOGIES INC	Other Contracts			1,145,240
RIFFABLE RESULTS LLC Other Contracts Other Contracts Various STA ANDUSTRIAL CONTRACTORS INC Baseload Contract Labor STA ANDUSTRIAL CONTRACTORS INC Baseload Contract Labor Other Contracts Various STA ANDUSTRIAL CONTRACTORS INC Baseload Contract Labor Other Contracts Various STA ANDUSTRIAL CONTRACTORS INC Other Contracts Uniform Various STA ANDUSTRIAL CONTRACTORS INC Other Contracts Baseload Contract Labor Turnivey Service Contract Labor Various STA ANDUSTRIAL REPRESENT INC Baseload Contract Labor Turnivey Service Contract Labor Various STA ANDUSTRIAL REPRESENT INC OTHER STANDARD INC OTHER STANDAR	EOLIA WTS USA INC	Turnkey Service Contract Labor		0511000	64,782
RITY CORPORATION STA MOUSTRAL CONTRACTORS INC Baseboad Contract Labor OMARKET INC OMARKET IN					223,092
## STA INDUSTRIAL CONTRACTORS INC ## Sta SPIS JUL C ## O MARKET INC ## O WRIGHT CONTRACTING INC ## O					63,500
STA SFS JV LLC					130,240
OMARKET INC					600,982
TORTY POWERLINE SERVICES Tumkey Service Contract Labor Various 2,751,25		l l			
SING TURBINE SERV INC		[]			
GINIATRANSFORMER CORP					
THI HYDRO INC					
X ENTERPRISES LLC		1			
AKENDALL AND COMPANY LLC Baseload Contract Labor Various 34,844.02 Various 3					
O WRIGHT CONTRACTING INC					1
O GRUBB STEEL ERECTION INC Turmkey Service Contract Labor Other Contracts 588,70 (Arrious) 588,70 (Arrious) 204,88 (Arrious) 204,88 (Arrious) 204,88 (Arrious) 204,88 (Arrious) 204,88 (Arrious) 204,88 (Arrious) 204,88 (Arrious) 204,88 (Arrious) 204,88 (Arrious) 204,88 (Arrious) 204,10 (Arrious) 204,18 (Arrious) 204,18 (Arrious) 204,18 (Arrious) 204,18 (Arrious) 204,18 (Arrious) 204,10 (Arrious) 204,10 (Arrious) 204,18 (Arrious) 204,10 (Arrious) 204,18 (Arrious) 204,10 (Arrious) 204,18 (Arrious) 204,10 (Arrious) 204,18 (Arrious) 204,10 (Arrious) 204,10 (Arrious) 204,10 (Arrious) 204,10 (Arr	D WRIGHT CONTRACTING INC	j i			
W.GRAINGER INC Other Contracts Various 204,88 Various 55,46 Various 55,46 Various 55,46 Various 55,46 Various 55,46 Various 55,46 Various 55,46 Various 55,46 Various 55,46 Various 55,46 Various 55,46 Various 55,46 Various 55,46 Various 55,46 Various 55,46 Various 378,22 Various 378,22 Various 378,22 Various 378,22 Various 378,22 Various 378,22 Various 378,22 Various 378,22 Various 378,22 Various 378,22 Various 378,22 Various 378,22 Various 378,22 Various 378,22 Various 378,22 Various 379,22 Various	O GRUBB STEEL ERECTION INC				1
DEWORTH INSPECTION SERVICES INC					204,88
Agricult August					55,46
STE HARMONICS LLC					
STE MANAGEMENT OF CAROLINAS INC		, , , , , , , , , , , , , , , , , , , ,			
STE MANAGEMENT OF SOUTH CAROLINA INC Cher Contracts Cher Contract Labor Various From Contract Cher					378,22
TER ENVIRONMENT CONSULTANTS ILC Baseload Contract Labor Various 3.20					
STER PURIFICATION CONSULTANTS INC Baseload Contract Labor Various 1.883.28					
VAME BROTHERS INC					
VPOINT ANALYTICAL LLC					
ATHERGARD INC					
Turnkey Service Contract Labor		1			· ·
Common C		1			
EBD CONTROL INC Baseload Contract Labor Various 1,46,44					
SELECTRIC CORP		1			
STECHNOLOGY INC Other Contracts Various 1,834,67	EG ELECTRIC CORP	•			
SECO Turnkey Service Contract Labor Various 1,834,01	ELLS TECHNOLOGY INC				
SECO DISTRIBUTION INC Baseload Contract Labor Various 578,25 SST MONROE HOLDINGS LLC Other Contracts Various S37,61 STERN CAROLINA ELECTRICAL SUPPLY Other Contracts Various 186,13 STERRN CAROLINA ELECTRICAL SUPPLY Other Contracts Various 186,13 STERRN CAROLINA ELECTRICAL SUPPLY COMPANY Turnkey Service Contract Labor Various 186,13 STINGHOUSE CRDM Turnkey Service Contract Labor Various 1,738,33 STINGHOUSE CRDM Turnkey Service Contract Labor Various 25,651,68 STINGHOUSE ELECTRIC LLC Turnkey Service Contract Labor Various 109,58 STINGHOUSE ELECTRIC LLC Turnkey Service Contract Labor Various 109,58 STINGHOUSE ELECTRIC LLC Turnkey Service Contract Labor Various 109,58 STINGHOUSE ELECTRIC LLC Baseload Contract Labor Various 109,58 STINGHOUSE ELECTRIC LLC Turnkey Service Contract Labor Various 109,58 STINGHOUSE ELECTRIC LLC Turnkey Service Contract Labor Various 1,600,56 STINGHOUSE ELECTRIC LLC Turnkey Service Contract Labor Various 1,600,56 STINGHOUSE ELECTRIC LLC Turnkey Service Contract Labor Various 1,710,77 STINGHOUSE ELECTRIC LLC Turnkey Service Contract Labor Various 1,710,77 STINGHOUSE ELECTRIC LLC Turnkey Service Contract Labor Various 1,710,77 STINGHOUSE ELECTRIC LLC Turnkey Service Contract Labor Various 1,710,77 STINGHOUSE ELECTRIC LLC Turnkey Service Contract Labor Various 10,55,92 STINGHOUSE ELECTRIC LLC Turnkey Service Contract Labor Various 10,55,92 STINGHOUSE ELECTRIC LLC Turnkey Service Contract Labor Various 1,710,77 STINGHOUSE ELECTRIC LLC Turnkey Service Contract Labor Various 1,710,77 STINGHOUSE ELECTRIC LLC Turnkey Service Contract Labor Various 1,710,77 STINGHOUSE ELECTRIC LLC Turnkey Service Contract Labor Various 1,710,71 STINGHOUSE ELECTRIC LLC Turnkey Service Contract Labor Various 1,710,71 STINGHOUSE ELECTRIC LLC Turnkey Service Contract Labor Various 1,710,71 STINGHOUSE ELECTRIC LLC	ESCO	Turnkey Service Contract Labor		Various	
STECH INC Turnkey Service Contract Labor Various S37,81	ESCO DISTRIBUTION INC	Baseload Contract Labor		Various	
STERN CAROLINA ELECTRICAL SUPPLY Other Contracts Various 186,13	EST MONROE HOLDINGS LLC			Various	201,00
STERN OILFIELDS SUPPLY COMPANY Turnkey Service Contract Labor Turnkey Service Contract Labor Turnkey Service Contract Labor Turnkey Service Contract Labor STINGHOUSE CRDM Turnkey Service Contract Labor STINGHOUSE ELECTRIC LLC Turnkey Service Contract Labor STINGHOUSE ELECTRIC LLC Turnkey Service Contract Labor Various 109,58		1 .			
Turnkey Service Contract Labor Turnkey Service Contract Labor Turnkey Service Contract Labor Saz100 300,00 505,00 5					
SETINGHOUSE CRDM					
STINGHOUSE ELECTRIC LLC					
HALEY ASPHALT SERVICE INC HITING HITING HITING HITING HITING HITING HITING HITING HITING HITING HITING HITING HITING HITING HITING SERVICES INC HITING SERVICES HITING SERVICES INC HITING SERVICES HITING SERVICES HITING SERVICE SERVICES HITING SERVICE HITING SERVICE HITING SERVICE HITING SERVICE HITING SERVICE HITING SERVICES HITING SERVICE HITI					
ITING					
HITING CORP HITING SERVICES INC LOLANDS HOLDINGS III LLC Turnkey Service Contract Labor Other Contracts Unique		1			
HITING SERVICES INC LDLANDS HOLDINGS III LLC LDLANDS HOLDINGS III LLC LUDAN ENERGY SOLUTIONS INC LLIAM RYAN ENTERPRISES INC LLIAM RYAN ENTERPRISES INC LLIAM RYAN ENTERPRISES INC LLIAM RYAN ENTERPRISES INC LLIAM RYAN ENTERPRISES INC LLIAM SELECTRIC UTILITY SERVICES LLC LLIAM SINDUSTRIAL SERVICES LLC LLIAMS INDUSTRIAL SERVICES LLC LLIAMS INDUSTRIAL SERVICES LLC LLIAMS SCOTSMAN INC LLIAMS SCOTSMAN INC Turnkey Service Contract Labor LLIAMS SCOTSMAN INC ND RIVER ENVIRONMENTAL LLC Turnkey Service Contract Labor ND RIVER ENVIRONMENTAL LLC Turnkey Service Contract Labor ND RIVER ENVIRONMENTAL LLC Turnkey Service Contract Labor Other Contracts Other Contracts Other Contracts Other Contracts Other Contracts Other Contract Other Contracts Other Contract Oth					•
LDLANDS HOLDINGS III LLC LLDAN ENERGY SOLUTIONS INC LLIAM RYAN ENTERPRISES INC LLIAM RYAN ENTERPRISES INC LLIAM RYAN ENTERPRISES INC LLIAM RYAN ENTERPRISES INC LLIAM SELECTRIC UTILITY SERVICES LLC LLIAMS SELECTRIC UTILITY SERVICES LLC LLIAMS SCOTSMAN INC ND RIVER ENVIRONMENTAL LLC Turnkey Service Contract Labor ND RIVER ENVIRONMENTAL LLC Turnkey Service Contract Labor ND RIVER ENVIRONMENTAL LLC Turnkey Service Contract Labor Other Contracts Turnkey Service Contract Labor ND RIVER ENVIRONMENTAL LLC Turnkey Service Contract Labor ND MBLE BOND DICKINSON US LLP Other Contracts DRLD WIDE INSULATION LLC Turnkey Service Contract Labor Turnkey Service		1 · · · · · · · · · · · · · · · · · ·		A	
LLIDAN ENERGY SOLUTIONS INC Other Contracts Other Contract Labor Various Other Contract Labor Various Other Contract Labor Various Other Contract Labor Various Other Contract Labor Various Other Contract Labor Various Other Contract Labor Various Other Contract Labor Various Other Contract Labor Other Contra		1			
LLIAM RYAN ENTERPRISES INC Other Contracts Other Contracts Other Contracts Other Contracts Other Contracts Other Contracts Other Contracts Other Contract Labor Unifully SERVICES LLC LLIAMS ELECTRIC UTILITY SERVICES LLC LLIAMS INDUSTRIAL SERVICES LLC LLIAMS INDUSTRIAL SERVICES LLC LLIAMS SCOTSMAN INC Turnkey Service Contract Labor ND RIVER ENVIRONMENTAL LLC Turnkey Service Contract Labor Other Contracts Other Contract Labor Ot					
LLIAM RYAN ENTERPRISES INC Uther Contracts Baseload Contract Labor Turnkey Service Contract Labor ND RIVER ENVIRONMENTAL LLC Turnkey Service Contract Labor Turnkey Service Contract Lab					
LIAMS ELECTRIC UTILITY SERVICES LLC LIAMS INDUSTRIAL SERVICES LLC LIAMS SCOTSMAN INC Turnkey Service Contract Labor Turnkey Service Contract Labor Turnkey Service Contract Labor Turnkey Service Contract Labor Turnkey Service Contract Labor MC ENERGY BV IC WHITE CORPORATION Baseload Contract Labor Other Contracts Other Contracts Other Contracts Other Contract Labor Other Contract					
LIAMS INDUSTRIAL SERVICES LLC LIAMS SCOTSMAN INC Turnkey Service Contract Labor Turnkey Ser	LIAMS ELECTRIC UTILITY SERVICES LLC				
ND RIVER ENVIRONMENTAL LLC				Various	
Other Contracts					989,78
C WHITE CORPORATION Baseload Contract Labor O107000 77,00					
DMBLE BOND DICKINSON US LLP Other Contracts Various 417,40 DRLD WIDE INSULATION LLC Turnkey Service Contract Labor 0108640 54,86 DRLD WIDE TECHNOLOGY LLC Turnkey Service Contract Labor Various 1,214,79 RIGHT TREE SERVICE INC Baseload Contract Labor Various 7,935,10 BI CORP Turnkey Service Contract Labor 0530000 50,000 BI CORP Turnkey Service Contract Labor 0530000 31,08 BI CORP Turnkey Service Contract Labor 0531100 31,08 BIP USA ENVIRONMENT & INFRASTRUCTURE INC Turnkey Service Contract Labor Various 4,732,99 BP USA INC Turnkey Service Contract Labor Various 254,83 CO UTILITY SERVICES LLC Baseload Contract Labor Various 264,01 RA COMPANIES INC Turnkey Service Contract Labor Various 53,15 LEM DEWATERING SOLUTIONS INC Turnkey Service Contract Labor Various 4,289,24		1			
ORLD WIDE INSULATION LLC Turnkey Service Contract Labor 0108640 54,86 ORLD WIDE TECHNOLOGY LLC Turnkey Service Contract Labor Various 1,214,79 RIGHT TREE SERVICE INC Baseload Contract Labor Various 7,935,10 SI CORP Turnkey Service Contract Labor 0530000 50,00 SI CORP Turnkey Service Contract Labor 0530000 31,08 SI CORP Turnkey Service Contract Labor 0531100 31,08 SI CORP Turnkey Service Contract Labor Various 4,732,99 SI USA ENVIRONMENT & INFRASTRUCTURE INC Turnkey Service Contract Labor Various 254,83 SIP USA INC Turnkey Service Contract Labor Various 264,01 CO UTILITY SERVICES LLC Baseload Contract Labor Various 53,15 RA COMPANIES INC Turnkey Service Contract Labor Various 53,15 LEM DEWATERING SOLUTIONS INC Turnkey Service Contract Labor Various 4,289,24		1			
Turnkey Service Contract Labor Various 1,214,79		4			
Baseload Contract Labor					
Turnkey Service Contract Labor 0530000 50,000 31,080000 31,080000 31,080000 31,080000 31,080000 31,080000 31,0800000 31,0800000000000000000000000000000000000					
Turnkey Service Contract Labor 0530000 31,08 CORP					
Turnkey Service Contract Labor DEP USA ENVIRONMENT & INFRASTRUCTURE INC Turnkey Service Contract Labor Various 4,289,24					
SP USA ENVIRONMENT & INFRASTRUCTURE INC Turnkey Service Contract Labor Various 4,732,99 IP USA INC Turnkey Service Contract Labor Various 254,83 CC UTILITY SERVICES LLC Baseload Contract Labor Various 264,01 Turnkey Service Contract Labor Various 53,15 LEM DEWATERING SOLUTIONS INC Turnkey Service Contract Labor Various 106,45 LEM INC Baseload Contract Labor Various 4,289,24					
SP USA INC Turnkey Service Contract Labor Various 254,83 C UTILITY SERVICES LLC Baseload Contract Labor Various 264,01 RA COMPANIES INC Turnkey Service Contract Labor Various 53,15 LEM DEWATERING SOLUTIONS INC Turnkey Service Contract Labor Various 106,45 LEM INC Baseload Contract Labor Various 4,289,24					
C UTILITY SERVICES LLC Baseload Contract Labor Turnkey Service Contract Labor Various 53,15 LEM DEWATERING SOLUTIONS INC Turnkey Service Contract Labor Turnkey Service Contract Labor Various 106,45 Various 4,289,24					
RA COMPANIES INC Turnkey Service Contract Labor Various 53,15 LEM DEWATERING SOLUTIONS INC Turnkey Service Contract Labor Various 106,45 LEM INC Baseload Contract Labor Various 4,289,24	TC UTILITY SERVICES LLC				
LEM DEWATERING SOLUTIONS INC Turnkey Service Contract Labor Various 106,45 LEM INC Baseload Contract Labor Various 4,289,24	RA COMPANIES INC				
1,0,	LEM DEWATERING SOLUTIONS INC			Various	
LEM WATER SOLUTIONS USA INC Other Contracts Various 59,75	LEM INC				4,289,24
	LEM WATER SOLUTIONS USA INC	Other Contracts		Various	59,75

Name	Description of Services and Project	Basis of	Account Charged	Aggregate Paymer
(a) (Note 1)	or Case (b)	Charge (c)		d)
ARBROUGH LANDSCAPING	Baseload Contract Labor	(0)	Various	53,133.0
OUNG OFFICE ENVIRONMENTS INC	Turnkey Service Contract Labor		Various	163,817.9
DUNT CONSTRUCTION CO INC	Turnkey Service Contract Labor		Various	153,762.0
ACHRY NUCLEAR ENGINEERING INC	Turnkey Service Contract Labor		Various	3,814,195.9
APATA GROUP INC	Turnkey Service Contract Labor		Various	275,082.4
EBRA RECOVERY LLC	Turnkey Service Contract Labor		Various	635,772.3
C) 1020 CED	Baseload Contract Labor			1,447.8
00001224840 BT QUALITY AIR INC	Turnkey Service Contract Labor			7,990.6
10 EAST TRADE STREET HOLDINGS LLC	Baseload Contract Labor Other Contracts			15,258.5 37,876.2
HR GARAGE DOOR SERV	Other Contracts		1	1,723.0
HR GARAGE DOOR SERVICE	Baseload Contract Labor		i	22,580.
21 EQUIPMENT CO	Turnkey Service Contract Labor		1	17,937.
FLOW INC	Turnkey Service Contract Labor		ľ	3,075.
& B PORTABLE TOLIETS INC	Turnkey Service Contract Labor			47,241.
K O INC	Turnkey Service Contract Labor			2,040.
STEP ABOVE HOME & TREE LLC	Staff Augmentation			2,600.
SA CARPORTS LLC	Other Contracts			5,241.
SA FIRE PROTECTION LLC	Turnkey Service Contract Labor			1,108.
SK PAINTING COMPANY INC	Turnkey Service Contract Labor			34,820.
1 FENCE COMPANY INC	Baseload Contract Labor		1	12,885.
AA CITY PLUMBING, INC	Other Contracts			658.
BC BANNERS SIGNS INC BRAMS WIRELESS INC	Other Contracts			1,683.
BSG CONSULTING INC	Staff Augmentation			43,437.
C CONTROLS COMPANY INC	Baseload Contract Labor Turnkey Service Contract Labor			39,761
C MARRIOTT ASHVLE DTW	Rent			11,920
CCION GROUP LLC	Turnkey Service Contract Labor			1,972 22,686
CE PLUMBING	Other Contracts			850
CME INDUSTRIAL PIPING INC	Turnkey Service Contract Labor		1	3,129
CRONYM MEDIA INC	Other Contracts			1,295
CT COMPOSITE TIMBERS LLC	Turnkey Service Contract Labor			10,013
DDITEL CORPORATION	Turnkey Service Contract Labor			4,480.
DVANCED APPLIANCE SERVICE INC	Other Contracts			40,330.
DVANCED CALIBRATION DESIGNS INC	Turnkey Service Contract Labor			5,030.
DVANCED INSPECTION TECHNOLOGIES INC	Baseload Contract Labor			3,050
DVANTAGE RESEARCH MONITORING INC	Other Contracts			5,868
ECOM TECHNICAL SERVICES OF NORTH	Contract/Outside Services NLBR			44,048
ERO	Turnkey Service Contract Labor			27,990
FC URGENT CARE AND FAMILY CARE OF	Other Contracts			990
GGREKO HOLDINGS INC	Other Contracts			37,642
GILENT TECHNOLOGIES, GT	Other Contracts			8,677
R HYGIENE INTERNATIONAL INC	Turnkey Service Contract Labor			40,543
R MONITOR CORPORATION	Baseload Contract Labor Baseload Contract Labor			4,760
RCLEAN TECHNOLOGIES INC	Other Contracts			4,254 16,692
RGAS SPECIALTY PRODUCTS INC	Baseload Contract Labor			14,406
RITE INC	Baseload Contract Labor			39,694
EX RAMSEY	Baseload Contract Labor			1,800
EX TURNER JR	Baseload Contract Labor			1,500
EXIS AILEEN MCNABB	Staff Augmentation			1,710
K INVESTMENTS LLC	Other Contracts			18,165
LIED UNIVERSAL	Turnkey Service Contract Labor			1,500
LIED UNIVERSAL TECHNOLOGY SERVICES	Turnkey Service Contract Labor			843
L-OVER TOWING	Baseload Contract Labor			1,200
TEC INDUSTRIES INC	Baseload Contract Labor			13,288
TERNATIVE SUPPORT APPARATUS	Other Contracts			19,102
A CONSERVATION GROUP INC	Other Contracts			38,837
MERICAN 00179640148365 MERICAN COMPLIANCE TE	Baseload Contract Labor Other Contracts			613
MERICAN EQUIPMENT CO INC	Other Contracts Other Contracts			1,484 10,652
MERICAN METAL FABRICATORS INC	Baseload Contract Labor			3,278
MERICAN TOWER CORPORATION	Turnkey Service Contract Labor			19,900
MERICAN WELDING & GAS INC	Other Contracts			17,195
·· ·· · · · · · · · · · · ·	Other Contracts			658
MERICH CORPORATION	l l		1	12,378
	Baseload Contract Labor			
MERICH CORPORATION METEK ARIZONA INSTRUMENT LLC MPHION ANALYTICAL ENGINEERING PA	Baseload Contract Labor			3,800
METEK ARIZONA INSTRUMENT LLC				3,800 45,000
METEK ARIZONA INSTRUMENT LLC MPHION ANALYTICAL ENGINEERING PA	Baseload Contract Labor			
METEK ARIZONA INSTRUMENT LLC MPHION ANALYTICAL ENGINEERING PA MS TESTING	Baseload Contract Labor Turnkey Service Contract Labor			45,000

Case Charge Cha	Name	Description of Services and Project	Basis of		
DERSON FIRE AND SAFE		or Case			
DERSON PIRE AND SAFE OPEN UNIVERSITY OFFICE OF THE AND SAFE OPEN UNIVERSITY OFFICE OF THE AND SAFE OPEN UNIVERSITY OFFICE	IDERSON COUNTY		(0)		5,183.
DREWL LTHOMPSON	IDERSON FIRE AND SAFE	l i			1,700.
INTER INC					744.
THOMY IBENFIELD TIMENY Service Contract Labor EX STIES OLUTIONS LLC EX STERS OLUTIONS LLC CHECK STERS OLUTIONS LLC CHECK STERS OLUTIONS LLC CHECK STERS OLUTIONS LLC CHECK STERS OLUTIONS LLC CHECK STERS OLUTIONS LLC CHECK STERS OLUTIONS LLC CHECK STERS OLUTIONS LLC CHECK STERS OLUTIONS LLC CHECK STERS OLUTIONS LLC CHECK STERS OLUTIONS LLC CHECK STERS OLUTIONS CHECK STERS CHECK STERS OLUTIONS CHECK					1,000.
EX EMBIGNEERING SERVICES INC EX 9YSTEMS LLC EX 9YSTEMS LLC EX 9YSTEMS LLC CX 9YSTEMS LLC CX 9YSTEMS LLC CX 9YSTEMS LLC CX 9YSTEMS LLC CX 9YSTEMS LLC CX 9YSTEMS LLC CX 9YSTEMS LLC CX 9YSTEMS LLC CX 9YSTEMS LLC CX 9YSTEMS LX CX 9YSTEMS CX 9YSTEMS CX 9YSTEMS CX 9YSTEMS CX 9YSTEMS CX 9YSTEMS CX 9YSTEMS CX 9YSTEMS CX 9YSTEMS CX 9YSTEMS CX 9YSTEMS CX 9YSTEMS CX 9YSTEMS CX 9YSTEMS CX 9XSTEMS LX 9YSTEMS CX 9XSTEMS LX 9XSTEMS CX 9XSTE					7,355.
EX SITES GLUTIONS LLC					
EX SYSTEMS LLC ANALOCHAN OUTHOUSES INC PALACHAN OUTHOUSES INC PALACHAN OUTHOUSES INC PALACHAN OUTHOUSES INC PALACHAN OUTHOUSES INC PALACHAN STEWNOR INC PLE COMUS PLE OUTHOUSE SINC PLE OUTHOUSE SINC PLE OUTHOUSE SINC PLE DOLANGE SYSTEMS INC PLED POLYMER SYSTEMS Baseload Contract Labor Sasebact Contract Labor Sasebact Contract Labor Sasebact Contract Labor Turnkey Service Contract Labor Turnkey Service Contract Labor Turnkey Service Contract Labor Turnkey Service Contract Labor Other Contract Labor Other Contract Labor Turnkey Service Contract Labor Other Contract Labor Other Contract Labor Turnkey Service Contract Labor Other Contract Labor Other Contract Labor Turnkey Service Contract Labor Other Contract Labor Other Contract Labor Other Contract Labor Turnkey Service Contract Labor Other Contract Labor Sasebact Contract Labor Other Contract Labor Turnkey Service Contract Labor Sasebact Contract Labor Turnkey Service Contract Labor Sasebact Contract Labor Turnkey Service Contract Labor Sasebact Contract Labor Sasebact Contract Labor Sasebact Contract Labor Turnkey Service Contract Labor Sasebact Contract Labor Turnkey Service Contract Labor Turnkey Service Contract Labor Turnkey Service Contract Labor Turnkey Service Contract Labor Turnkey Service Contract Labor Sasebact Contract Labor Sasebact Contract Labor Sasebact Contract Labor Sasebact Contract Labor Sasebact Contract Labor Sasebact Contract Labor Sasebact Contract Labor Sasebact Contract Labor Sasebact Contract Labor Sasebact Contract L					
PALACHIAN OUTHOUSES	EX SYSTEMS LLC				28,017
PALACHAN SITEWORK INC	PALACHIAN OUTHOUSES	Other Contracts			6,534.
PLE. ONAWIS					26,460.
PLIED INSPECTION SYSTEMS INC Baseload Contract Labor 3,39 PLIED TECHNICAL SERVICES LLC Baseload Contract Labor 4,188 XINC AMARK UNFORM & CAREER APPAREL GROUP Turnkey Service Contract Labor 27,303 CHACOLOGICAL CONSULTANTS OF THE Turnkey Service Contract Labor 27,303 CHACOLOGICAL CONSULTANTS OF THE Turnkey Service Contract Labor 27,303 CHACOLOGICAL CONSULTANTS OF THE Turnkey Service Contract Labor 27,303 CHACOLOGICAL CONSULTANTS OF THE Turnkey Service Contract Labor 3,293 CHACOLOGICAL CONSULTANTS OF THE Turnkey Service Contract Labor 6,303 CHACOLOGICAL CONTRACTING CO INC Baseload Contract Labor 6,303 CHACOLOGICAL CONTRACTING CO INC Baseload Contract Labor 6,303 CHACOLOGICAL CONTRACTING CO INC Baseload Contract Labor 6,303 CANTAR PALLET RACK Baseload Contract Labor 6,303 CANTAR PALLET RACK Baseload Contract Labor 6,303 LANTA PALLET RACK Baseload Contract Labor 6,203 LANTA PALLET RACK Baseload Contract Labor 6,203 LAS TECHNICAL CONSULTANTS LLC Staff Augmentation 1,905 LAS TECHNICAL CONSULTANTS LLC Staff Augmentation 1,905 LAS TECHNICAL CONSULTANTS LLC Staff Augmentation 1,905 LAS TECHNICAL CONSULTANTS LLC Staff Augmentation 1,905 LAS TECHNICAL CONSULTANTS LLC Staff Augmentation 1,905 LAS TECHNICAL CONSULTANTS LLC Staff Augmentation 1,905 LAS TECHNICAL CONSULTANTS LLC Staff Augmentation 1,905 LAS TECHNICAL CONSULTANTS LLC Staff Augmentation 1,905 LAS TECHNICAL CONSULTANTS LLC Staff Augmentation 1,905 LAS TECHNICAL CONSULTANTS LLC Staff Augmentation 1,905 LAS TECHNICAL CONSULTANTS LLC Staff Augmentation 1,905 LAS TECHNICAL CONSULTANTS LLC Staff Augmentation 1,905 LAS TECHNICAL CONSULTANTS LLC Staff Augmentation 1,905 LAS TECHNICAL CONSULTANTS LLC Staff Augmentation 1,905 LAS TECHNICAL CONSULTANTS LLC Staff Augmentation 1,905 LAS TECHNICAL CONSULTANTS LLC Staff Augmentation 1,905 LAS TECHNICAL CONSULTANTS LLC Staff Augmentation					27,116
PLIED POLYMER SYSTEMS Baseload Contract Labor					689
PLIED TECHNICAL SERVICES LLC			1		
A 13		l l			
AMARK UNIFORM & CAREER APPAREL GROUP C C C C C C C C C C C C C C C C C C C	XINC	1			
PeakUnplanned Contract Labor CALAGOLOGICAL CONSULTANTS OF THE Turnkey Service Contract Labor CALAGOLOGICAL CONSULTANTS OF THE Turnkey Service Contract Labor CALAGOLOGICAL CONSULTANTS OF THE CALAGOLOGICAL CONSULTA	AMARK UNIFORM & CAREER APPAREL GROUP	1			
CHAEOLOGICAL CONSULTANTS OF THE	C C				24,000
SUB GROUP HOLDINGS LLC	CHAEOLOGICAL CONSULTANTS OF THE	Turnkey Service Contract Labor			7,150
REGAS LAWN CARE PLUS Baseload Contract Labor C LLC Other Contracts HEVILLE CONTRACTING CO INC Baseload Contract Labor Baseload Contract Labor 98 HEVILLE CONTRACTING CO INC Baseload Contract Labor Baseload Contract Labor 6,23 ACT Baseload Contract Labor C GROUP SERVICES LLC Staff Augmentation LANTA PALLET RACK Rent LANTIC ULTRAVIOLET CORPORATION Baseload Contract Labor LANTIC ULTRAVIOLET CORPORATION Baseload Contract Labor LAS TECHNICAL CONSULTANTS LLC Staff Augmentation LAS TECHNICAL CONSULTANTS LLC Staff Augmentation TODBKS SHOWCASE RENTA Rent TEC INC Turnkey Service Contract Labor TEC INC Turnkey Service Contract Labor TEC INC Turnkey Service Contract Labor TEC INC Turnkey Service Contract Labor CANNON INC Baseload Contract Labor CANNON INC Baseload Contract Labor CANNON INC Baseload Contract Labor CARRICA TURNET LLC Turnkey Service Contract Labor	EA WIDE PROTECTIVE	Other Contracts			651
CLLC	GUS GROUP HOLDINGS LLC				15,694
HCROFT INC					
HEVILLE CONTRACTING CO INC					
SOCIATED SCAFFOLDING CO INC Baseload Contract Labor S.28 T Baseload Contract Labor S.28 S.28 S.28 S.29					
Baseload Contract Labor Cardon Star Augmentation Cardon Star Augmenta					
C GROUP SERVICES LLC	&T				
ANTA PALLET RACK	C GROUP SERVICES LLC				
LAS COPCO COMPRESSOR	LANTA PALLET RACK	Rent			656
LAS TECHNICAL CONSULTANTS LLC TOBKS SHOWCASE RENTA Rent TOBKS SHOWCASE RENTA Rent TURkey Service Contract Labor TURKey Service Contract Labor TURKey Service Contract Labor TURKey Service Contract Labor TURKey Service Contract Labor TURKey Service Contract Labor TURKey Service Contract Labor TURKEY SERVICES TURKEY SERVICES TURKEY SERVICES TURKEY SERVICES TURKEY SERVICES TURKEY SERVICES TURKEY SERVICES TURKEY SERVICES TURKEY SERVICES TURKEY SERVICES TURKEY SERVICES TURKEY SERVICE CONTRACT Labor TURKEY SERVICE CONTRACT LABOR TURKEY SERVICE CON	LANTIC ULTRAVIOLET CORPORATION	Baseload Contract Labor			19,063
TOBKS SHOWCASE RENTA Rent					1,950
TOMA TECH INC Turnkey Service Contract Labor 7,865 7,8					2,754
FOODSYSTEMS INC		i i			
TEC INC				İ	
A SAFETY					
CANNON COMPANY INC Baseload Contract Labor 3,000 25,630 3,00		1 - 1			
CANNON INC	CANNON COMPANY INC				
GRANING LANDSCAPES INC	CANNON INC			İ	
KER TESTING SERVICES Other Contracts 800 KER TESTING SERVICES INC Turnkey Service Contract Labor 29,255 RAPAR W MURPHY Turnkey Service Contract Labor 1,000 RCO INC Turnkey Service Contract Labor 20,931 RNHART Turnkey Service Contract Labor 14,600 RRIER ISLAND CONSULT Other Contracts 9,255 RTLETT CONTROLS LLC Baseload Contract Labor 9,898 RUCH ENTERPRISES LLC Other Contracts 33,766 SIC CONCEPTS INC Turnkey Service Contract Labor 45,99 TIFELLE Other Contracts 5,001 TIFELLE MEMORIAL INSTITUTE Other Contracts 7,800 TIFELIES PLUS HOLDING CORPORATION Other Contracts 1,861 TERRIES PLUS HOLDING CORPORATION Other Contracts 3,703 TERRIES PLUS HOLDING CORPORATION Other Contract 1,861 P SALES LLC Turnkey Service Contract Labor 3,03 TERRIES PLUS HOLDING CORPORATION Turnkey Service Contract Labor 1,524 AMEX INC Turnkey Service Contract Labor 1,524	H GRANING LANDSCAPES INC	Turnkey Service Contract Labor			
XER TESTING SERVICES INC Turnkey Service Contract Labor 1,000	KER BOHNERT LLC				11,044
RBARA W MURPHY					
RCO INC					
RNHART RRIER ISLAND CONSULT RRIER ISLAND CONSULT RRIER ISLAND CONSULT RRIER ISLAND CONSULT RUCH ENTERPRISES LLC Other Contracts Saseload Contract Labor Other Contracts SIC CONCEPTS INC TURNEY Service Contract Labor Other Contracts TTELLE Other Contracts TTELLE MEMORIAL INSTITUTE Other Contracts TERIES PLUS HOLDING CORPORATION OTHER CONTRACTS OTHER CONTRACTS OTHER SERVICES INC TURNEY Service Contract Labor Other Contracts Other Contracts TURNEY Service Contract Labor Other Contracts Other Contracts Other Contracts Other Contracts Other Contracts Other Contracts Other Contracts Other Contracts Other Contracts Other Contracts Other Contract Labor Other Contract Labor Other Contracts Other Contract Labor Other Contrac					
RRIER ISLAND CONSULT RTLETT CONTROLS LLC Baseload Contract Labor SIC CONCEPTS INC TUTRICEY Service Contract Labor THELLE Other Contracts TTELLE Other Contracts TITELLE MEMORIAL INSTITUTE Other Contracts TUTRICES PLUS HOLDING CORPORATION P SALES LLC SOLUTIONS LLC Other Contracts Tutricey Service Contract Labor Other Contracts Tutricey Service Contract Labor SOLUTIONS LLC Other Contracts Tutricey Service Contract Labor SOLUTIONS LLC Other Contracts Tutricey Service Contract Labor Tutricey Service Contract Labor ARDEN PALLETS Tutricey Service Contract Labor Servicey Contract Labor Tutricey Service Contract Labor Tutricey Service Contract Labor Tutricey Service Contract Labor Tutricey Service Contract Labor Servicey Contract Labor Tutricey Service Contract Labor Tutricey Service Contract Labor Servicey Contract Labor Tutricey Service Contract Labor Tutricey Service Contract Labor Servicey Contract Labor Tutricey Serv					
Baseload Contract Labor 9,696 896 897		1 1			
RUCH ENTERPRISES LLC SIC CONCEPTS INC Turnkey Service Contract Labor Other Contracts TTELLE Other Contracts Other Contracts TTELLE MEMORIAL INSTITUTE Other Contracts Other Contracts Other Contracts TTERIES PLUS HOLDING CORPORATION Other Contracts Turnkey Service Contract Labor SOLUTIONS LLC SOLUTIONS LLC Turnkey Service Contract Labor AMEX INC ARDEN PALLETS Turnkey Service Contract Labor ARDEN PALLETS Turnkey Service Contract Labor Other Contracts Turnkey Service Contract Labor ARDEN PALLETS Turnkey Service Contract Labor Turnkey Service Contract Labor Other Contracts Turnkey Service Contract Labor Turnkey Servic	RTLETT CONTROLS LLC				
SIC CONCEPTS INC TTELLE Other Contracts Other Contracts TTELLE MEMORIAL INSTITUTE Other Contracts Other Contracts TTELLE MEMORIAL INSTITUTE Other Contracts TTERIES PLUS HOLDING CORPORATION Other Contracts TURKEY Service Contract Labor SOLUTIONS LLC Other Contracts Turnkey Service Contract Labor Other Contracts Turnkey Service Contract Labor AMEX INC ARDEN PALLETS Turnkey Service Contract Labor ARDEN PALLETS TURKEY Service Contract Labor Other Contracts Turnkey Service Contract Labor TURKEY Service Contract Labo	RUCH ENTERPRISES LLC				
TTELLE MEMORIAL INSTITUTE Other Contracts 7,80 TTERIES PLUS HOLDING CORPORATION Other Contracts 1,86 P SALES LLC Turnkey Service Contract Labor 38,70 SOLUTIONS LLC Other Contracts 3,03 P TECHNICAL SERVICES INC Turnkey Service Contract Labor 21,524 AMEX INC Baseload Contract Labor 15,24 ARDEN PALLETS Turnkey Service Contract Labor 4,56 CKMAN COULTER INC Other Contracts 5,61 CO INC Baseload Contract Labor 1,47 DNASH CONSULTING INC Turnkey Service Contract Labor 11,15 NFIELD SANITATION SERVICES INC Turnkey Service Contract Labor 90 NJAMIN TRENT BARKER Other Contracts 16,49 NNETT EQUIPMENT & SU Rent 2,074 NNICK ENTERPRISES LLC Turnkey Service Contract Labor 13,39 VERAGE SOUTH INC Baseload Contract Labor 25,66 W GROWTH SERVICES Other Contracts 1,76 W GROWTH SERVICES LLC Staff Augmentation 5,66 C TRUCKING INC B	SIC CONCEPTS INC	Turnkey Service Contract Labor			
TTERIES PLUS HOLDING CORPORATION P SALES LLC Turnkey Service Contract Labor Other Contracts Turnkey Service Contract Labor Other Contracts Turnkey Service Contract Labor AMEX INC ARDEN PALLETS Turnkey Service Contract Labor Turnkey Service Contract Labor Turnkey Service Contract Labor Turnkey Service Contract Labor Turnkey Service Contract Labor Turnkey Service Contract Labor Other Contracts Service Contract Labor Turnkey Service Contract Labor Turnkey Service Contract Labor Turnkey Service Contract Labor Turnkey Service Contract Labor NJAMIN TRENT BARKER Other Contracts Turnkey Service Contract Labor NJAMIN TRENT BARKER Other Contracts Turnkey Service Contract Labor Turnkey Service Contract Labor Turnkey Service Contract Labor Turnkey Service Contract Labor Turnkey Service Contract Labor Turnkey Service Contract Labor Turnkey Service Contract Labor Turnkey Service Contract Labor Service Contract Labor Turnkey Service Contract Labor Turnkey Service Contract Labor Turnkey Service Contract Labor Service Contract Labor Turnkey Service Contract Labor Service Contract Labor Turnkey Service Contract Labor Service Contract Labor Turnkey Service Contract Labor Service Contrac	TTELLE	Other Contracts			
P SALES LLC					7,80
SOLUTIONS LLC					
P TECHNICAL SERVICES INC Turnkey Service Contract Labor 21,52 AMEX INC Baseload Contract Labor 15,24 ARDEN PALLETS Turnkey Service Contract Labor 4,56 CKMAN COULTER INC Other Contracts 5,61 CO INC Baseload Contract Labor 11,47 DNASH CONSULTING INC Turnkey Service Contract Labor 11,15 NFIELD SANITATION SERVICES INC Turnkey Service Contract Labor 90 NJAMIN TRENT BARKER Other Contracts 16,49 NNETT EQUIPMENT & SU Rent 2,07 NNICK ENTERPRISES LLC Turnkey Service Contract Labor 13,39 NGE GENGINEERING AND SALES COMPANY INC Turnkey Service Contract Labor 4,61 VERAGE SOUTH INC Baseload Contract Labor 25,66 W GROWTH SERVICES Other Contracts 1,76 W GROWTH SERVICES LLC Staff Augmentation 5,66 C TRUCKING INC Baseload Contract Labor 88					
AMEX INC ARDEN PALLETS Turnkey Service Contract Labor CKMAN COULTER INC CO INC DNASH CONSULTING INC NFIELD SANITATION SERVICES INC NJAMIN TRENT BARKER NNETT EQUIPMENT & SU NNICK ENTERPRISES LLC RG ENGINEERING AND SALES COMPANY INC VERAGE SOUTH INC W GROWTH SERVICES W GROWTH SERVICES W GROWTH SERVICES Baseload Contract Labor Turnkey Service Contract Labor Turnkey Service Contract Labor Turnkey Service Contract Labor Turnkey Service Contract Labor Turnkey Service Contract Labor Saseload Contract Labor Turnkey Service Contract Labor Turnkey Service Contract Labor Turnkey Service Contract Labor Saseload Contract Labor Turnkey Service Contract Labor Saseload Contract Labor Turnkey Service Contract Labor Saseload Contract Labor Turnkey Service Contract Labor Saseload Contract Labor Turnkey Service Contract Labor Saseload Contract Labor Turnkey Service Contract Labor Saseload Contract Labor Turnkey Service Contract Labor Saseload Contract Labor Turnkey Service Contract Labor Saseload Contract Labor Turnkey Service Contract Labor Saseload Contract Labor Saseload Contract Labor Saseload Contract Labor					
ARDEN PALLETS CKMAN COULTER INC Other Contracts Saseload Contract Labor NFIELD SANITATION SERVICES INC NIGHT CONTRACTS NNETT EQUIPMENT & SU NNETT EQUIPMENT & SU NNICK ENTERPRISES LLC RG ENGINEERING AND SALES COMPANY INC VERAGE SOUTH INC W GROWTH SERVICES LLC Staff Augmentation W GROWTH SERVICES LLC Staff Augmentation Saseload Contract Labor Staff Augmentation Saseload Contract Labor Staff Augmentation Saseload Contract Labor Staff Augmentation Saseload Contract Labor Staff Augmentation Saseload Contract Labor Staff Augmentation Saseload Contract Labor Staff Augmentation Saseload Contract Labor Staff Augmentation Saseload Contract Labor Staff Augmentation Saseload Contract Labor Staff Augmentation Saseload Contract Labor					
CKMAN COULTER INC Other Contracts 5,61 CO INC Baseload Contract Labor 1,47 DNASH CONSULTING INC Turnkey Service Contract Labor 11,15 NFIELD SANITATION SERVICES INC Turnkey Service Contract Labor 90 NJAMIN TRENT BARKER Other Contracts 16,49 NNETT EQUIPMENT & SU Rent 2,07 NNICK ENTERPRISES LLC Turnkey Service Contract Labor 13,39 RG ENGINEERING AND SALES COMPANY INC Turnkey Service Contract Labor 4,61 VERAGE SOUTH INC Baseload Contract Labor 25,66 W GROWTH SERVICES Other Contracts 1,76 W GROWTH SERVICES LLC Staff Augmentation 5,66 C TRUCKING INC Baseload Contract Labor 88					
CO INC					
DNASH CONSULTING INC Turrkey Service Contract Labor 11,15 NFIELD SANITATION SERVICES INC Turrkey Service Contract Labor 90 NJAMIN TRENT BARKER Other Contracts 16,49 NNETT EQUIPMENT & SU Rent 2,07 NNICK ENTERPRISES LLC Turnkey Service Contract Labor 13,39 RG ENGINEERING AND SALES COMPANY INC Turrkey Service Contract Labor 4,61 VERAGE SOUTH INC Baseload Contract Labor 25,66 W GROWTH SERVICES Other Contracts 1,76 W GROWTH SERVICES LLC Staff Augmentation 5,66 C TRUCKING INC Baseload Contract Labor 88	CO INC	Baseload Contract Labor			1.47
NFIELD SANITATION SERVICES INC Turnkey Service Contract Labor 900 NJAMIN TRENT BARKER Other Contracts 16,490 NNETT EQUIPMENT & SU Rent 2,070 NNICK ENTERPRISES LLC Turnkey Service Contract Labor 13,390 RG ENGINEERING AND SALES COMPANY INC Turnkey Service Contract Labor 4,610 VERAGE SOUTH INC Baseload Contract Labor 25,660 W GROWTH SERVICES Other Contracts 1,760 W GROWTH SERVICES LLC Staff Augmentation 5,660 C TRUCKING INC Baseload Contract Labor 880	DNASH CONSULTING INC	Turnkey Service Contract Labor			11,15
NNETT EQUIPMENT & SU Rent 2,07* NNICK ENTERPRISES LLC Turnkey Service Contract Labor 13,39* RG ENGINEERING AND SALES COMPANY INC Turnkey Service Contract Labor 4,61* VERAGE SOUTH INC Baseload Contract Labor 25,66* W GROWTH SERVICES Other Contracts 1,76* W GROWTH SERVICES LLC Staff Augmentation 5,66* C TRUCKING INC Baseload Contract Labor 88*	NFIELD SANITATION SERVICES INC				908
NNICK ENTERPRISES LLC Turnkey Service Contract Labor 13,39 RG ENGINEERING AND SALES COMPANY INC Turnkey Service Contract Labor 4,61 VERAGE SOUTH INC Baseload Contract Labor 25,66 W GROWTH SERVICES Other Contracts 1,76 W GROWTH SERVICES LLC Staff Augmentation 5,66 C TRUCKING INC Baseload Contract Labor 88					
RG ENGINEERING AND SALES COMPANY INC VERAGE SOUTH INC W GROWTH SERVICES W GROWTH SERVICES LLC Staff Augmentation C TRUCKING INC Turnkey Service Contract Labor Baseload Contract Labor 4,61 25,66 25					
VERAGE SOUTH INC Baseload Contract Labor 25,668 W GROWTH SERVICES Other Contracts 1,768 W GROWTH SERVICES LLC Staff Augmentation 5,666 C TRUCKING INC Baseload Contract Labor 888				[
W GROWTH SERVICES Other Contracts 1,76- W GROWTH SERVICES LLC Staff Augmentation 5,666 C TRUCKING INC Baseload Contract Labor 888					
W GROWTH SERVICES LLC Staff Augmentation 5,666 C TRUCKING INC Baseload Contract Labor 888	W GROWTH SERVICES				
C TRUCKING INC Baseload Contract Labor 888	W GROWTH SERVICES LLC				
	C TRUCKING INC				888
	I-WE 04/23	Staff Augmentation			38,158
				I	1

M NG NEWSPAPERS ADV ON CREEK WATER AND SEWERAGE DIST ROCK PIPELINE (U.C.) Baseload Contract Labor Baseload Contract Labor Baseload Contract Labor Baseload Contract Labor Baseload Contract Labor Baseload Contract Labor Baseload Contract Labor Baseload Contract Labor Baseload Contract Labor Baseload Contract Labor Baseload Contract Labor Baseload Contract Labor Baseload Contract Labor Baseload Contract Labor Baseload Contract Labor Both Contracts Both	Name	Description of Services and Project	Basis of	Account Charged	Aggregate Payme
M. R. KEWSPAPERS-ADV CREEK WATER AND SEWERAGE DIST ROCK PELINE LLC SIR C. CREEK WATER AND SEWERAGE DIST ROCK PELINE LLC SIR C. CREEK WATER AND SEWERAGE DIST ROCK PELINE LLC SIR C. CREEK WATER AND SEWERAGE DIST ROCK PELINE CONTROL CONTROL CONTROL CONTROL Labor SIR C. CREEK WATER AND SEWERAGE DIST SIR C. CREEK WATER AND SEWERAGE DIST SIR C. CREEK WATER AND SEWERAGE DIST SIR C. CREEK WATER AND SEWERAGE DIST SIR C. CREEK WATER AND SEWERAGE DIST Other Contracts Other Contracts Other Contracts Other Contracts Other Contracts Other Contracts Other Contracts Other Contracts SIR CREEK STATES INCUSTRIC Beseload Contract Labor Other Contracts Other Contract			-		
CAREEK WATER AND SEWERAGE DIST Turkey Service Contract Labor 9,00	M NC NEWSPAPERS-ADV		(0)		42,203.
ISLOK & KEE	CREEK WATER AND SEWERAGE DIST			ļ	47,847.
SWANGER HOLDING CORPORATION Other Contracts 0.033	ROCK PIPELINE LLC			·	9,000
Other Schedule	LS LOK & KEE				4,468
MAGELIC Other Contracts 8,707					10,337
Simple					
CAMPOOD SOLUTIONS INC					
SSSMAN GAS SSSMAN GAS Turkey Service Contract Labor SSSMAN GAS SSSMAN GAS Turkey Service Contract Labor SSSMAN GAS SSSMAN GAS Turkey Service Contract Labor SSSMAN GAS SSSMAN GAS Turkey Service Contract Labor SSSMAN GAS SSSMA					
SSBMAN GAS INC SSBMAN GAS INC SSBMAN GAS INC SENTERPRISES INC Other Contracts 1,800 SSBMAN GAS INC ENTERPRISES INC Seaseload Contract Labor 1,440 Lexicology 1,440 L					
Design D	OSSMAN GAS				800
JE AND CO	DSSMAN GAS INC	Other Contracts			1,609
JERIOGE LIGHTING SUPPLY INC		Baseload Contract Labor			1,498
JEGRASS CONCRETE CUTTING INC		1 -			2,447
STHECOMPANY LLC					1
SHYDRAULICS INC SecREOR PORTABLE TOIL Rent 1,555 SOREROR PORTABLE TOIL Rent 1,756 SOREROR PORTABLE TOIL RENT Rent 1,756 SOREROR PORTABLE TOIL RENT Rent 1,756 SOREROR PORTABLE TOIL RENT Rent 1,756 SOREROR PORTABLE TOIL RENT Rent 1,756 SORE PORTABLE TOIL RENT RENT Rent 1,756 SORE PORTABLE TOIL RENT REN					
SGEROS PORTABLE TOIL		1			
NITZ INC NITZ INC NITZ INC NINE LINGLE SECHLER Baseload Contract Labor ROFER STATES INDUSTRI ROFER STATES INDUSTRI ROSE SECRET BASELOAD CONTRACT LABOR A 22.037. ADDOCK METALLURGIGAL INC - CHARLOTTE Baseload Contract Labor Baseload Contract Labor 24.036. ADLEY NEWTON Baseload Contract Labor 1.95. ADLEY SERVICE INC Other Contracts 3.470 AKEFIELD AT RIVERWAL Rent FINANCEY Other Contracts 1.27. AKEFIELD AT RIVERWAL Rent Inurkey Service Contract Labor 1.87. AN KIELLY REAGAN AN KIELLY REAGAN AN KIELLY REAGAN Staff Augmentation DEGTOWER EVENT PART TAX CHILD SAFETY INC Other Contracts 1.27. Other Contracts OLD RIVER EVENT PART TAX CHILD SAFETY INC OLD ROSE OCCUPERATIVE INC DIE METER CO LIC Baseload Contract Labor 1.28. DOUBLE METER CO LIC Baseload Contract Labor 3.28. SAIM FOR PRENT Rent 1.28. DOUBLE METER CO LIC Baseload Contract Labor 3.29. SAIM FOR PRENT Rent 1.28. DOWNS BACKHOE AND GRADIING LIC Baseload Contract Labor 3.29. SAIM FOR RENT REAL VERTAS COMMODITIES AND TRADE INC Baseload Contract Labor 5.24. DIER CONTROL SAIM SAIM SAIM SAIM SAIM SAIM SAIM SAIM					1
NNIE LINGLE SECHLER Baselead Contract Labor 1,88		1 -			
Baseload Contract Labor 4,32					
Paseload Contract Labor 20,374 ADDOCK METALURGICAL INC - CHARLOTTE Baseload Contract Labor 24,086 ADLEY SCREEN PRINTI Other Contracts 34,707 AND JENS SCREEN PRINTI Other Contracts 34,707 AND SALES & SERVICE INC Other Contracts 34,707 AND SALES & SERVICE INC Other Contracts 34,707 AND SALES & SERVICE INC Other Contracts 34,707 AND SELVEN SCREEN PRINTI Other Contracts 34,707 AND SELVEN SCREEN PRINTI Other Contracts 34,707 AND SELVEN SCREEN PRINTI Other Contracts 34,707 AND SELVEN SCREEN PRINTI Other Contracts 34,707 AND SELVEN SCREEN PRINTI Other Contracts 34,707 AND SELVEN SCREEN PRINTI Other Contracts 34,707 AND SELVEN SCREEN PRINTI Other Contracts 34,707 AND SELVEN SCREEN	RDER STATES INDUSTRI				
ADDOCK METALLURGICAL INC - CHARLOTTE Baselead Contract Labor 1,055 ADLEY'S SCREEN PRINTI Other Contracts 1,39 ADY SALE'S SERVICE INC Other Contracts 1,39 AVERYALE AND SERVICE INC Other Contracts 1,250 AKEFIELD AT RIVERWAL Rent 1,87 AKEFIELD AT RIVERWAL Rent 1,87 AKEFIELD AT RIVERWAL Rent 1,87 AKEFIELD AT RIVERWAL Rent 1,87 AKEFIELD AT RIVERWAL Rent 1,87 AKEFIELD AT RIVERWAL Turkey Service Contract Labor 1,80 AND VINCENT Turkey Service Contract Labor 1,80 AND VINCENT Turkey Service Contract Labor 1,80 AND VINCENT Rent 1,78 AND RIVER ELECTRIC COOPERATIVE INC Other Contracts 1,24 ADA RIVER ELECTRIC COOPERATIVE INC Baselead Contract Labor 24,23 ADE METER CO LLC Baselead Contract Labor 3,43 AND RIVER ELECTRIC COOPERATIVE INC Baselead Contract Labor 3,43 AND RIVER ELECTRIC COOPERATIVE INC Baselead Contract Labor 3,43 AND RIVER ELECTRIC COOPERATIVE INC Baselead Contract Labor 3,43 AND RIVER ELECTRIC COOPERATIVE INC Baselead Contract Labor 3,43 AND RIVER ELECTRIC COOPERATIVE INC Baselead Contract Labor 3,43 AND RIVER ELECTRIC COOPERATIVE INC Baselead Contract Labor 3,43 AND RIVER ELECTRIC COOPERATIVE INC Baselead Contract Labor 3,43 AND RIVER ELECTRIC COOPERATIVE INC Baselead Contract Labor 3,43 AND RIVER ELECTRIC COOPERATIVE INC Baselead Contract Labor 3,43 AND RIVER ELECTRIC COOPERATIVE INC Baselead Contract Labor 3,50 AND RIVER ELECTRIC COOPERATIVE INC Baselead Contract Labor 3,50 AND RIVER ELECTRIC COOPERATIVE INC Baselead Contract Labor 3,60 AND RIVER ELECTRIC COOPERATIVE INC Baselead Contract Labor 3,60 AND RIVER ELECTRIC COOPERATIVE INC Baselead Contract Labor 3,60 AND RIVER ELECTRIC COOPERATIVE INC Baselead Contract Labor 3,60 AND RIVER ELECTRIC COOPERATIVE INC Baselead Contract Labor 3,60 AND RIVER ELECTRIC COOPERATIVE INC Baselead Contract Labor 3,60 AND RIVER ELECTRIC COOPERATIVE INC Baselead Contract Labor	YER ENTERPRISES	· ·			1
ADLEY SEREN PRINTI Other Contracts ASEPTICE INC AND ADLEYS SEREN PRINTI Other Contracts ASEPTICE INC AND ADLEYS SEREN PRINTI Other Contracts ASEPTICAL PRINTI OTHER CONTRACTS AND ADLEYS SEREN PRINTI OTHER CONTRACTS AND ADLEYS SEREN PRINTI OTHER CONTRACTS AND ADLEYS SEREN PRINTI OTHER CONTRACTS AND ADLEYS SEREN PRINTI OTHER CONTRACTS AND ADLEYS SEREN PRINTI OTHER CONTRACTS AND ADLEYS SEREN PRINTI OTHER CONTRACTS AND ADLEYS SEREN PRINTI AND ADLEY SEREN PRINTI ADAD RIVER ELECTRIC COOPERATIVE INC OTHER CONTRACTS ODE METER CO LLC OTHER CONTRACTS ONNIS BACKHOOL ADLE GRADING LLC Baseload Contract Labor OTHER CONTRACTS AND ADLEYS SEREN PRINTI OTHER CONTRACTS AND ADLEYS SEREN PRINTI OTHER CONTRACTS BASELOAD CONTRACT LABOR OTHER CONTRACTS AND ADLEYS SEREN PRINTI OTHER CONTRACTS BASELOAD CONTRACT LABOR BASELOAD CONTRACT LABOR BASELOAD CONTRACT LABOR BASELOAD CONTRACT LABOR BASELOAD CONTRACT LABOR BASELOAD CONTRACT LABOR BASELOAD CONTRACT LABOR BASELOAD CONTRACT LABOR BASELOAD CONTRACT LABOR BASELOAD CONTRACT LABOR BASELOAD CONTRACT LABOR BASELOAD CONTRACT LABOR BASELOAD CONTRACT LABOR BASELOAD CONTRACT LABOR BASELOAD CONTRACT LABOR BASELOAD CONTRACT LABOR BASELOAD CONTRACT LABOR BASELOAD CONTRACT LABOR BASELOAD CONTRACT LABOR BASELOAD CON	ADDOCK METALLURGICAL INC - CHARLOTTE				
ADLEYS SCREEN PRINTI ADV SALES & SERVICE INC AKEFIELD AT RIVERWAL Rent COTHER CONTracts AND SALES & SERVICE INC AKEFIELD AT RIVERWAL Rent COTHER CONTRACTS AND SALES & SERVICE INC AKEFIELD AT RIVERWAL Rent COTHER CONTRACTS AND SALES & SERVICE INC AKEFIELD AT RIVERWAL Rent COTHER CONTRACTS AND SALES & SERVICE INC AND SALES & SERVICE INC COTHER EVENT PART Rent CONTRACTS CONTRA	ADLEY NEWTON				
AKEFIELD AT RIVERWAL ENTI MACKEY Other Contracts 1.27.50 IAN E HOXIT AM KELLY REAGAN IAN VINCENT Staff Augmentation Staff Augmentation Staff Augmentation Staff Augmentation Staff Augmentation Staff Augmentation Staff Augmentation Staff Augmentation Staff Augmentation Staff Augmentation Staff Augmentation 3.00 IOCETOWER EVENT PART Rent Staff Augmentation Staff Augmentation Staff Augmentation Staff Augmentation Staff Augmentation Staff Augmentation 3.178 Staff Augmentation 3.180 Staff Augmenta	ADLEYS SCREEN PRINTI				1,39
ENT MACKEY IAIN E HOXIT I Turkey Service Contract Labor I Staff Augmentation Staff Augmen	ADY SALES & SERVICE INC				
MAIL EHOXIT		· ·			1,874
MAIN KELLY REAGAN MAIN MINCENT Staff Augmentation Main MINCENT May NINCENT Staff Augmentation Main MINCENT May NINCENT Rent May NINCENT Rent May NINCENT					
AN VINCENT Staff Augmentation 1,78					
IDGETOWER EVENT PART TAX CHILD SAFETY INC Other Contracts 1,284					
TAX CHILD SAFETY INC					
OAD RIVER ELECTRIC COOPERATIVE INC Baseload Contract Labor 24,236 OCKINGTON AND ASSOCIATES INC Turnkey Service Contract Labor 3,433 DOILE METER CO LLC Baseload Contract Labor 3,433 DOINS BACKHOE AND GRADING LLC Baseload Contract Labor 5,494 LBS COM INC Other Contracts 42,36 LBS COM INC Other Contracts 42,36 LBS COM INC Other Contracts 9,500 REAU VERITAS NORTH AMERICA INC Other Contracts 2,21 REAU VERITAS NORTH AMERICA INC Other Contracts 2,21 ROESS SIALES & SUPLY INC Turnkey Service Contract Labor 7,08 RGESS SALES & SUPLY INC Turnkey Service Contract Labor 6,900 DRP SYNERGY JV LLC Other Contracts 2,000 V GRINDING SERVICES INC Baseload Contract Labor 10,33 DER LLC Other Contracts 10,566 LO BOILER SALES & SERVICE INC Baseload Contract Labor 11,299 LOY CONTRACT Baseload Contract Labor 11,299 LOY CONTRACT Baseload Contract Labor 15,566					
OCKINGTON AND ASSOCIATES INC Turrikey Service Contract Labor 3,433 DIE METER CO LLC Baseload Contract Labor 5,498 DIE METER CO LLC Baseload Contract Labor 5,498 S RAIN FOR RENT Rent 1,966 LBS COM INC Other Contracts 42,366 REAU VERITAS NAMERI Other Contracts 9,500 REAU VERITAS NAMERI Other Contracts 5,222 REAU VERITAS NORTH AMERICA INC Other Contracts 7,344 RGESS INC Other Contracts 7,344 RGESS SALES & SUPPLY INC Turrikey Service Contract Labor 7,346 ROESS SALES & SUPPLY INC Turrikey Service Contract Labor 6,900 DRP SYMERGY JV LLC Other Contracts 0,900 V GRINDING SERVICES INC Baseload Contract Labor 10,333 DIEDER SALES & SERVICE INC Baseload Contract Labor 15,666 IN C & BOILER SALES & SERVICE INC Baseload Contract Labor 19,899 I HOLT REFIREDRATION INC Other Contracts 12,290 I DIEU TREE EXPERTS INC Baseload Contract Labor 5,856		1		İ	
DOIE METER CO LLC	OCKINGTON AND ASSOCIATES INC	1			
SPAIN FOR RENT	ODIE METER CO LLC				
A	OWNS BACKHOE AND GRADING LLC	Baseload Contract Labor			
REAU VERITAS COMMODITIES AND TRADE INC REAU VERITAS NAMERI Other Contracts Other Contracts Other Contracts Other Contracts REAU VERITAS NORTH AMERICA INC OTHER CONTRACTS REAU VERITAS NORTH AMERICA INC OTHER CONTRACTS REAU VERITAS NORTH AMERICA INC OTHER CONTRACTS RESS INC ROESS INC TUrnkey Service Contract Labor TUrnkey Service Contract Labor TURNEY SERVICE LABOR TURNEY SERVICE INC OTHER CONTRACTS OTHER CONTRAC					1,965
REAU VERITAS NAMERI REAU VERITAS NORTH AMERICA INC Other Contracts REAU VERITAS NORTH AMERICA INC Other Contracts COTHER CONTRACTS COTH					
REAU VERITAS NORTH AMERICA INC ROESS INC Other Contracts Other Contracts Other Contracts Other Contracts Other Contracts Other Contract Labor ROESS SALES & SUPPLY INC Turnkey Service Contract Labor ORP SYNERGY JV LLC Other Contracts Other Contract Labor Other Contract Labor Other Contract Labor Other Contract Labor Other Contract Labor Other Contract Labor Other Contract Labor Other Contract Labor Other Contract Labor Other Contract Labor Other Contract Labor Other Contract Labor Other Contract Labor Other Contract Labor Other Contract Labor Other Contract Labor Other Contracts Other Contracts Other Contracts Other Contract Labor Other Contracts					
RGESS INC RGESS SALES & SUPPLY INC RGESS SALES & SUPPLY INC TURK Service Contract Labor TCHS BARBEQUE & BREA Baseload Contract Labor Other Contracts U GRINDING SERVICES INC U GRINDING SERVICES INC U GRINDING SERVICE SERVICE INC U GRINDING SERVICE SERVICE INC U GRINDING SERVICE SERVI					
RGESS SALES & SUPPLY INC TURNEY Service Contract Labor TCHS BARBEQUE & BREA Baseload Contract Labor DRP SYNERGY JV LLC VIGRINDING SERVICES INC VIGRINDING SERVICES INC VIGRINDING SERVICES INC VIGRINDING SERVICES INC VIGRINDING SERVICE VIGRINDING SERVICE VIGRINDING SERVICE VIGRINDING SERVICE VIGRING					
Baseload Contract Labor Contracts Contract Labor Contracts					
DRP SYNERGY JV LLC Other Contracts 2,000 V GRINDING SERVICES INC Baseload Contract Labor 10,333 NDER LLC Other Contracts 15,660 LO BOILER SALES & SERVICE INC Baseload Contract Labor 19,59 HOLT REFRIGERATION INC Other Contracts 1,29 MY KENNEDY Other Contracts 10,49 NORTH CAROLINA HOLDINGS INC Other Contracts 11,70 DIEU TREE EXPERTS INC Baseload Contract Labor 5,85 DIEU TREE EXPERTS INC Baseload Contract Labor 2,500 DIEU TREE EXPERTS INC Baseload Contract Labor 2,500 DIEU TREE EXPERTS INC Baseload Contract Labor 2,500 MBRIDGE ACQUISITIONS LLC Rent 3,000 MP CREEK TECHNOLOGIES INC Turnkey Service Contract Labor 26,75 MPBELL SCIENTIFIC IN Turnkey Service Contract Labor 2,840 MPBELL SCIENTIFIC INC Baseload Contract Labor 2,840 PEF FEAR COMMUNITY CO DIE GONTACT LABOR 15,640 MPER FEAR COMMUNITY CO Other Contracts 15,640 PITAL MAC					
Marticle Marticle	DRP SYNERGY JV LLC				
15,660	V GRINDING SERVICES INC				
C BOILER SALES & SERVICE INC	NDER LLC				
HOLT REFRIGERATION INC AY KENNEDY Other Contracts Other Contracts Other Contracts Other Contracts Other Contracts Other Contracts Other Contracts Other Contracts Other Contracts Other Contracts Other Contracts Other Contracts Other Contracts Other Contracts Other Contracts Other Contracts Other Contract Labor ESARS HEAD COMMUNITY CENTER INC ESARS HEAD COMMUNITY CENTER INC ESARS HEAD COMMUNITY CENTER INC ESARS HEAD COMMUNITY CENTER INC ESARS HEAD COMMUNITY CENTER INC ESTAT Augmentation MBRIDGE ACQUISITIONS LLC MP CREEK TECHNOLOGIES INC MPBELL INC MPBELL INC MPBELL SCIENTIFIC IN Turnkey Service Contract Labor MPBELL SCIENTIFIC IN Turnkey Service Contract Labor EF FEAR COMMUNITY CO Other Contracts Other Contracts Other Contracts Other Contracts DITAL MACHINERY SYSTEMS INC ESASOLOGICAL AND CONTRACT LABOR DITAL MAINTENANCE CO INC TURNKEY Service Contract Labor DITAL MAINTENANCE CO INC TURNKEY Service Contract Labor Other Contracts Other Contracts Other Contracts Other Contracts Other Contracts DITAL MAINTENANCE CO INC TURNKEY Service Contract Labor Other Contracts Other Cont	C BOILER SALES & SERVICE INC				
NORTH CAROLINA HOLDINGS INC	HOLT REFRIGERATION INC			1	
DIEU TREE EXPERTS INC	AY KENNEDY]	
Staff Augmentation Staff A					
Staff Augmentation 3,000					
MBRIDGE ACQUISITIONS LLC Rent 18,92 MP CREEK TECHNOLOGIES INC Turnkey Service Contract Labor 26,75 MPBELL INC Staff Augmentation 30,30 MPBELL SCIENTIFIC IN Turnkey Service Contract Labor 2,84 MPBELL SCIENTIFIC INC Baseload Contract Labor 2,84 PE FEAR COMMUNITY CO Other Contracts 15,77 PITAL LIGHTING & SUPPLY LLC Other Contracts 15,64 PITAL MACHINERY SYSTEMS INC Baseload Contract Labor 35,250 PITAL MAINTENANCE CO INC Turnkey Service Contract Labor 6,62 PTIVE-AIRE SYSTEMS INC Other Contracts 13,93 PTIVE-AIRE SYSTEMS INC Other Contracts 13,93 ROLINA AIR SOLUTIONS Other Contracts 1,74 ROLINA CAT CLT PARTS Rent 2,02 ROLINA CAT GBO RNT Rent 1,10 ROLINA CAT POWER SYS Other Contracts 3,66 ROLINA CAT RENTAL-HK Rent 4,63					
MP CREEK TECHNOLOGIES INC					1
MPBELL INC Staff Augmentation 30,306 MPBELL SCIENTIFIC IN Turnkey Service Contract Labor 2,886 MPBELL SCIENTIFIC INC Baseload Contract Labor 2,849 PE FEAR COMMUNITY CO Other Contracts 15,774 PITAL LIGHTING & SUPPLY LLC Other Contracts 15,644 PITAL MACHINERY SYSTEMS INC Baseload Contract Labor 35,256 PITAL MAINTENANCE CO INC Turnkey Service Contract Labor 6,627 PITIVE-AIRE SYSTEMS INC Other Contracts 13,938 ROLINA AIR SOLUTIONS Other Contracts 1,744 ROLINA CAT CLT PARTS Rent 2,024 ROLINA CAT GBO RNT Rent 1,100 ROLINA CAT POWER SYS Other Contracts 3,666 ROLINA CAT RENTAL-HK Rent 4,639					
MPBELL SCIENTIFIC IN Turnkey Service Contract Labor 2,880 MPBELL SCIENTIFIC INC Baseload Contract Labor 2,840 PE FEAR COMMUNITY CO Other Contracts 15,77- PITAL LIGHTING & SUPPLY LLC Other Contracts 15,644 PITAL MACHINERY SYSTEMS INC Baseload Contract Labor 35,256 PITAL MAINTENANCE CO INC Turnkey Service Contract Labor 6,62* PTIVE-AIRE SYSTEMS INC Other Contracts 13,93* ROLINA AIR SOLUTIONS Other Contracts 1,74* ROLINA CAT CLT PARTS Rent 2,02* ROLINA CAT GBO RNT Rent 1,10* ROLINA CAT POWER SYS Other Contracts 3,66* ROLINA CAT RENTAL-HK Rent 4,63*					
Baseload Contract Labor 2,849				1	
PE FEAR COMMUNITY CO	MPBELL SCIENTIFIC INC				
PITAL MACHINERY SYSTEMS INC Baseload Contract Labor 35,256 PITAL MAINTENANCE CO INC Turnkey Service Contract Labor 6,627 PTIVE-AIRE SYSTEMS INC Other Contracts 13,938 ROLINA AIR SOLUTIONS Other Contracts 1,749 ROLINA CAT CLT PARTS Rent 2,028 ROLINA CAT GBO RNT Rent 1,100 ROLINA CAT POWER SYS Other Contracts 3,669 ROLINA CAT RENTAL-HK Rent 4,639		l l			
Turnkey Service Contract Labor 6,627				1	
### Other Contracts Other Contracts 13,938 ROLINA AIR SOLUTIONS Other Contracts Other Contracts 1,748 ROLINA CAT CLT PARTS ROLINA CAT GBO RNT ROLINA CAT POWER SYS ROLINA CAT POWER SYS ROLINA CAT RENTAL-HK Rent Rent Rent 4,638		1		1	
ROLINA AIR SOLUTIONS Other Contracts 1,748 ROLINA CAT CLT PARTS Rent 2,028 ROLINA CAT GBO RNT Rent 1,103 ROLINA CAT POWER SYS Other Contracts 3,668 ROLINA CAT RENTAL-HK Rent 4,638				1	
ROLINA CAT CLT PARTS Rent 2,026 ROLINA CAT GBO RNT Rent 1,103 ROLINA CAT POWER SYS Other Contracts 3,668 ROLINA CAT RENTAL-HK Rent 4,638					
ROLINA CAT GBO RNT Rent 1,103 ROLINA CAT POWER SYS Other Contracts 3,669 ROLINA CAT RENTAL-HK Rent 4,639				1	
ROLINA CAT POWER SYS Other Contracts 3,669 ROLINA CAT RENTAL-HK Rent 4,639					
ROLINA CAT RENTAL-HK Rent 4,639				1	
	ROLINA CAT RENTAL-HK	1			4,635
	ROLINA CONCRETE COMP	1		1	3,572

ROLINA DOOR SPECIAL TIES BIC ROLINA EARTHSCAPES ROLINA EARTHSCAPES ROLINA EARTHSCAPES ROLINA ENTER COMMENTAL ECOPYMENT LLC ROLINA ROLINA EYECARE OF LI TURNEY SWANGE CONTRICA LBOY ROLINA ROLINA COUNTERL COUNTERLY ROLINA MOBILE ROLINA ROLINA ROLINA CONTROL CONTROL LBOY ROLINA ROLINA ROLINA CONTROL CONTROL LBOY ROLINA	Name	Description of Services and Project	Basis of	Account Ct	Angressta B
ROLINA DOOR SPECIALTIES INC ROLINA EARTH SCAPES ROLINA ENVIRONMENTAL EQUIPMENT LC ROLINA METAL BUILDINGS INC ROLINA METAL BUILDINGS INC ROLINA METAL BUILDINGS INC ROLINA METAL BUILDINGS INC ROLINA MOST OF NORTH CAROLINA INC ROLINA ROCTER OF NORTH CAROLINA INC ROLINA ROCTER OF NORTH CAROLINA INC ROLINA ROCTER OF NORTH CAROLINA INC ROLINA ROCTER OF NORTH CAROLINA INC ROLINA ROCTER OF ROCTER CONTROL ROLINA ROCTER OF NORTH CAROLINA INC ROLINA ROCTER OF ROCTER CONTROL ROLINA RACTOR & EQUIPMENT ROLINA TRACTOR & EQUIPMENT CO ROCTER OF ROCTER CONTROL ROCH CONTROL REFET RENTALS INC REPORT RENTALS INC REPORT RENTALS RENTALS RENTALS RENTALS RENTALS RENTALS RENTALS RENTALS RENT					1
ROLINA ENTRYCHILL COURSENC TEAM INC OTHER CONTROL Labor TOWN SERVICE OF THE CONTROL LABOR TOWN O	AROLINA DOOR SPECIALTIES INC		(c)		
ROLINA ENVIRONMENTAL RESPONSE TEAM INC ROLINA MUSUSTRIAL EQUIPMENT LLC Seeleled Contract Labor Other Contracts Seeleled Contract Labor Seelele	AROLINA EARTHSCAPES			į	28,766.
ROLINA MIDUSTRIAL EQUIPMENT LC ROLINA METAL BULDINOS INC ROLINA METAL BULDINOS INC ROLINA METAL BULDINOS INC ROLINA METAL BULDINOS INC ROLINA ROLINA ROTER OF NORTH CAROLINA INC ROLINA ROTER OF NORTH CAROLINA INC ROLINA SEALS INC ROLINA SEALS INC ROLINA SEALS INC ROLINA TRACTOR & EQUIPMENT CO ROLINA TRACTOR & EQUIPMENT CO ROLINA TRACTOR & EQUIPMENT CO ROTER INC ROLINA SEALS INC ROLINA SEALS INC ROLINA TRACTOR & EQUIPMENT CO ROTER INC ROLINA SEALS INC ROLINA SEALS INC ROLINA SEALS INC ROLINA SEALS INC ROLINA SEALS INC ROLINA SEALS INC ROLINA SEALS INC ROLINA SEALS INC ROLL SEALS ROLL SEALS RO	AROLINA ENVIRONMENTAL RESPONSE TEAM INC	Turnkey Service Contract Labor			9,739.
ROLINA METAL BUILDINGS INC ROLINA MOBILE ROLINA REMIER WINDOW FILMS ROLINA REMIER WINDOW FILMS ROLINA REMIER WINDOW FILMS ROLINA REMIER WINDOW FILMS ROLINA REMIER WINDOW FILMS ROLINA REMIER WINDOW FILMS ROLINA REMIER WINDOW FILMS ROLINA REMIER WINDOW FILMS ROLINA REMIER WINDOW FILMS ROLINA REMIER WINDOW FILMS ROLINA REMIER OF NORTH CARCILINA INC ROLINA TRACTOR & EQUIPMENT CO ROTEC NOR ROLINA TRACTOR & EQUIPMENT CO ROTE NOR FILMS ROLINA TRACTOR & EQUIPMENT CO ROTE NOR FILMS ROLL SIGNS & ADVERTISING OF NC LLC RETER BROWN REFET RENTALS INC FILMS REMIER WINDOW FILMS ROLL SIGNS & ADVERTISING OF NC LLC RETER BROWN REFET RENTALS INC FILMS WINDOW FILMS ROLL CENTER ROWN ROLL SIGNS & ADVERTISING OF NC LLC RETER BROWN ROLL CENTER ROWN ROLL CENTER ROWN ROLL CENTER ROWN ROLL CENTER ROWN ROLL CENTER ROWN ROLL CENTER ROWN ROLL CENTER ROWN ROLL CENTER ROWN ROLL CENTER ROWN ROLL CENTER ROWN ROLL CENTER ROLL ROLL CENTER ROLL ROLL CENTER ROLL ROLL CENTER ROLL ROLL CENTER ROLL ROLL CENTER ROLL ROLL CENTER ROLL ROLL CENTER ROLL ROLL ROLL CENTER ROLL ROLL CENTER ROLL ROLL CENTER ROLL ROLL CENTER ROLL ROLL CENTER ROLL ROLL CENTER ROLL ROLL CENTER ROLL ROLL CENTER ROLL ROLL CENTER ROLL ROLL CENTER ROLL ROLL CENTER ROLL ROLL ROLL ROLL ROLL ROLL ROLL ROL					823.
ROLINA MOBILE ROLINA PREMER WINDOW FILMS ROLINA ROCITER OF NORTH CAROLINA INC ROLINA SCALE INC ROLINA SCALE INC ROLINA SCALE INC ROLINA SCALE INC ROLINA SCALE INC ROLINA SCALE INC ROLINA SCALE INC ROLINA TRACE OF THE CAROLINA INC ROLINA TRACE OF THE CAROLINA INC ROLINA TRACE OF THE CAROLINA INC ROLINA TRACE OF THE CONTROL SCALE ROLL SCALE INC ROLL SCALE INC ROLL SCALE INC ROLL SCALE INC ROLL SCALE INC ROLL SCALE INC ROLL SCALE INC ROLL SCALE INC ROLL SCALE INC ROLL SCALE INC ROLL SCALE INC ROLL SCALE INC ROLL SCALE INC ROLL SCALE INC ROLL SCALE INC ROLL SCALE RESIDENCE INC ROLL SCALE RESIDENCE INC ROLL SCALE RESIDENCE INC ROLL SCALE RESIDENCE INC ROLL SCALE RESIDENCE INC ROLL SCALE RESIDENCE INC ROLL SCALE RESIDENCE INC ROLL SCALE RESIDENCE INC ROLL SCALE RESIDENCE INC ROLL SCALE RESIDENCE INC ROLL SCALE RESIDENCE INC ROLL SCALE RESIDENCE INC ROLL SCALE RESIDENCE INC ROLL SCALE RESIDENCE INC ROLL SCALE RESIDENCE INC ROLL SCALE RESIDENCE INC ROLL SCALE RESIDENCE INC ROLL SCALE RESIDENCE INC ROLL SCALE RESIDENCE ROLL SCALE RESIDENCE INC ROLL SCALE RESIDENCE ROLL SCALE RESIDENCE ROLL SCALE RESIDENCE ROLL SCALE ROLL SCA					2,706
ROLINA PREMIER WINDOW FILMS ROLINA ROTER OF NORTH CAROLINA INC ROLINA SCALE INC CONTROL SEQUIPMENT CONTROL SEQUIPMENT CONTROL SEQUIPMENT CONTROL SEQUIPMENT CONTROL SEQUIPMENT CONTROL SIGNES A SUDVENTISING OF NO LLC REFER REINTALS INC REFE REINTALS INC REFER REFER R					
ROLINA ROOTER OF NORTH CAROLINA INC ROLINA SEALE INC OTHER CONTROLE INC ROLINA SEALE INC OTHER CONTROLE SOUTHWENT CO OTHER CONTROLE SOUTHWENT CO OTHER CONTROLE SOUTHWENT CO OTHER CONTROLE SOUTHWENT CO OTHER CONTROLE SOUTHWENT CO OTHER CONTROLE SOUTHWENT CO OTHER CONTROLE SOUTHWENT CO OTHER CONTROLE SOUTHWENT CO OTHER CONTROLE SOUTHWENT CO OTHER CONTROLE SOUTHWENT CO OTHER CONTROLE SOUTHWENT CO OTHER CONTROLE SOUTHWENT CO OTHER CONTROLE SOUTHWENT CO OTHER CONTROLE SOUTHWENT CO TAMPO AVAILEY MEDICAL CENTER OTHER BROWN TAWBA VALLEY MEDICAL CENTER OTHER SOUTHWENT CONTROLE SOUTHWENT CONTROLE SOUTHWENT CONTROL Labor TAWBA VALLEY MEDICAL CENTER OTHER SOUTHWENT CONTROLE SOUTHWENT CONTROL LABOR TAWBA VALLEY MEDICAL CENTER OTHER SOUTHWENT CONTROL LABOR TAWBEN VALLEY MEDICAL CENTER OTHER CONTROL LABOR TAWBEN VALLEY MEDICAL CENTER OTHER CONTROL LABOR TURKEY SERVICE SINC JURIS SOUTHWENT CONTROL LABOR TURKEY SERVICE					
ROLINA SCALE INC ROLINA TRACTOR & EQUIPMENT OTHER CONTROLS SIGNAM TRACTOR & EQUIPMENT CO OTHER CONTROLS OTHER CONTROLS OTHER CONTROLS OTHER CONTROLS OTHER CONTROLS Susseled Contract Labor Throws OTHER STRING INC RICE BROWN ADJUST STRING OF NO LLC RICE BROWN ADJUST STRING SUCLEAR SERVICES INC JENSEN INC PINC JENSEN INC OTHER CONTROLS SUSSELED SUCLEAR SERVICES OTHER CONTROLS SUSSELED SUCLEAR SERVICES OTHER CONTROLS SUSSELED SUSSELED SUSSELED SUSSELED SUCLEAR SERVICES OTHER CONTROLS SUSSELED SUSSELED SUCLEAR SERVICES OTHER CONTROLS SUSSELED SUSSELE SUSSELED SUSSELED SUSSELED SUSSELED SUSSELED SUSSELED SUSSELED					1,076
ROLINA TRACTOR & EQUIPMENT O ROTEK INC ROTEK INC ROTEK INC ROTEK INC ROTEK INC ROTEK INC ROTEK INC ROTEK INC ROTEK INC ROTEK INC ROTEK INC ROTEK INC ROTEK INC ROTEK INC ROLLAR SADVERTISING OF NC LLC Turkey Service Contract Labor Turkey Service Contract Labor Turkey Service Contract Labor Turkey Service Contract Labor Turkey Service Contract Labor Sasclada Contract Labor Sasclada Contract Labor Turkey Service Contract Labor Sasclada Contract Labor Turkey Service Contract Labor Sasclada Contract Labor Sasclada Contract Labor Turkey Service Contract Labor Sasclada Contract Labor Sasclada Contract Labor Sasclada Contract Labor Turkey Service Contract Labor Sasclada Contract Labor Turkey Service Contract Labor Sasclada Contract Labor Turkey Service Co	ROLINA SCALE INC	Turnkey Service Contract Labor		İ	677
ROLINA TRACTOR & EQUIPMENT CO KOTEK INC ROTEK INC ROTER INC REPET REINTALS INC Turkey Service Contract Labor Turkey Service Contract Labor RERE RROWN REPET REINTALS INC REPET REINTALS INC Turkey Service Contract Labor RERE RROWN REPET REINTALS INC REPET REINTALS INC REPET REINTALS INC REPET REINTALS INC REPET REINTALS INC REPET REINTALS INC REPET REINTALS INC REPET REINTALS INC REPET REINTALS INC REPET REINTALS INC REPET REINTALS INC REPET REINTALS INC REPET REINTALS INC REPET REINTALS INC REPET REINTALS INC REPET REINTALS INC REPET REINTALS INC REPET REINTALS INC REPT REINTALS INC REPET REINTALS INC REPT REINTALS IN					34,995
ROTEK INC		1			2,356
REET RENTALS INC RROLL SIGNS & ADVERTISING OF NC LLC Turkey Service Contract Labor ARTER BROWN Baseload Contract Labor Contracts Contracts Contracts Contracts Contracts Contracts Contracts Contracts Contracts Contracts Contracts Contract Labor Contracts Contract Labor Contracts Contract Labor Contract Labor Contracts Contract Labor Contract Labor Contract Labor Contract Labor Contract Labor Contract Labor Contract Labor Contract Labor Contract Labor Contract Labor Contract Labor Contract Labor Contract Labor Contract Labor Contracts Contract Labor Contracts Contract Labor Contracts Contract Labor Contracts Contract Labor Contracts Contract Labor Contracts Contract Labor Contracts Contract Labor Contracts Contract Labor Contracts Contract Labor Contracts Contract Labor Contracts Contract Labor Contracts Contract Labor Contracts Contract Labor Contracts Contract Labor Contracts Contract Labor Contracts Contract Labor Contracts Contract Labor Contract Labor Contracts Contract Labor Co		1			8,191
RROLL SIGNS & ADVERTISING OF NC LLC TURKey Service Contract Labor TAWBA VALLEY MEDICAL CENTER Other Contracts Saeland Contract Labor TAWBA VALLEY MEDICAL CENTER Other Contracts Other Contracts SNUCLEAR SERVICES INC SERVICES INC SERVICES INC SERVICES INC SERVICES INC Other Contracts Saeland Contract Labor Saeland Contract Labor Other Contracts Other		1			
RTER BROWN AWBA VALLEY MEDICAL CENTER CHERNO BY SHERRY LAY Tumkey Service Contract Labor 1.44 AS SUCLEAR SERVICES INC Baseload Contract Labor 1.50 BASELOAD CONTRACT LABOR 1.60 BASELOAD CONTRACT LABOR 1.60 BASELOAD CONTRACT LABOR 1.60 BASELOAD CONTRACT LABOR 1.60 BASELOAD CONTRACT LABOR 1.60 BASELOAD CONTRACT LABOR 1.60 BASELOAD CONTRACT LABOR 1.60 BASELOAD CONTRACT LABOR 1.60					
TAWBA VALLEY MEDICAL CENTER					
Turnkey Service Contract Labor 1,40	TAWBA VALLEY MEDICAL CENTER				4,455
JENSEN INC Baseload Contract Lebor 9,84					1,400
PINC					3,65°
ATTURY III INC					9,84
RTIFIED MECHANICAL INC RTIREC CORPORATION Other Contracts Turnkey Service Contract Labor Other Contracts Other Contract Labor Other Contracts		,]	1,950
RTREC CORPORATION WHILL INC WHI					
2M HILL INC					
AMPION COMFORT EXPER AMPIONA LIC Other Contracts ARAH ARLES TOMBRAS ADVERTISING INC ARLES TOMBRAS ADVERTISING INC ARLES TOMBRAS ADVERTISING INC ARLES TOMBRAS ADVERTISING INC ARLES TOMBRAS ADVERTISING INC ARLES TOMBRAS ADVERTISING INC ARLES TOMBRAS ADVERTISING INC ARLES TOMBRAS ADVERTISING INC ARLES TOMBRAS ADVERTISING INC ARLES TOMBRAS ADVERTISING INC ARLES TOMBRAS ADVERTISING INC ARLES TOMBRAS ADVERTISING INC ARLES TOMBRAS ADVERTISING INC ARLES TOMBRAS ADVERTISING INC ARTIVELL INC ARTHER COMMUNICATIONS HOLDINGS LLC Baseload Contract Labor ARTHER COMMUNICATIONS HOLDINGS LLC ARTHER EXPERT SERVICES Other Contracts CHICAL WASTE MANAGEMENT INC BASELOAD CONTRACT Labor BANGLAL INC BASELOAD CONTRACT Labor BANGLAL ENGINES CHITRAC INC CHICAL WASTE MANAGEMENT INC BASELOAD CONTRACT Labor BANGLAL ENGINES CHITRAC INC CHICAL WASTE MANAGEMENT INC BASELOAD CONTRACT Labor CHICAL WASTE MANAGEMENT INC BASELOAD CONTRACT Labor CHICAL WASTE MANAGEMENT INC BASELOAD CONTRACT LABOR CHICAL WASTE MANAGEMENT INC BASEL					
AMPIONX LLC					894
ARLES TOMBRAS ADVERTISING INC ARLOTTE SCALE CO INC ARLOTTE SCALE CO INC ARLOTTE SYMPHONY ORCHESTRA SOCIETY INC ARLOTTE SYMPHONY ORCHESTRA SOCIETY INC ARTER COMMUNICATIONS HOLDINGS LLC Baseload Contract Labor Limitage Service Contract Labor Limitage Service Contract Labor Other Contracts Other Contracts Other Contracts Other Contracts Other Contracts Other Contract Labor 1,53 Baseload Contract Labor 22,56 EMICAL WASTE MANAGEMENT INC Baseload Contract Labor EMITRAC INC Other Contracts Other Contract Labor Other Contracts Other Contracts Other Contracts Other Contract Labor	AMPIONX LLC	Other Contracts			1,60
ARLOTTE SCALE CO INC ARTORY Service Contract Labor ARLOTTE SYMPHONY ORCHESTRA SOCIETY INC ARTER COMMUNICATIONS HOLDINGS LLC ARTER COMMUNICATIONS HOLDINGS LLC ARTER COMMUNICATIONS HOLDINGS LLC Other Contracts Other Contracts Other Contracts Other Contracts Other Contracts Other Contracts Other Contracts Other Contract Labor Other Contract Labor Other Contract Labor Other Contract Labor Other Contract Labor Other Contract Labor Other Contract Labor Other Contract Labor Other Contract Labor Other Contract Labor Other Contract Labor Other Contract Labor Other Contract Labor Other Contracts Other Contract Labor Othe					47,34
ARLOTTE SYMPHONY ORCHESTRA SOCIETY INC ARTER COMMUNICATIONS HOLDINGS LLC ARTWELL INC ARTWELL INC ARTWELL INC ASE REAL ESTATE SERVICES Other Contracts Other Contracts Other Contracts Other Contracts Other Contracts Other Contracts Other Contracts Other Contracts Other Contracts Other Contracts Other Contracts Other Contracts Other Contracts Other Contracts Other Contracts Other Contract Labor Saseload Contract Labor Other Contracts Other Contract Labor Other Contracts Other Contract Labor Other Contract Labor Other Contract Labor Other Contract Labor Other Contract Labor Other Contract Labor Other Contract Labor Other Contract Labor Other Contract Labor Other Contract Labor Other Contract Labor Other Contract Labor Other Contract Labor Other Contract Labor Other Contract Labor Other Contract Labor Other Contract Labor Other Contracts Other Contract Labor Other Contracts Other Contract Labor Other Contracts Other Contracts Other Contracts Other Contract Labor Other Contracts Other Contract Labor Other Contracts Other Contract Labor Other Contracts Other Contract Labor Other Contracts Other Contract Labor Other Contract Labor Other Contract Labor Other Contract Labor Other Contract Labor Other Contract Labor Other Contract Labor Other Contract Labor Other Contract Labor Other Contract Labor Other Contract Labor Other Contract Labor Other Contract Labor Other Contract Labor Other Contract Labor Ot					3,08
ARTER COMMUNICATIONS HOLDINGS LLC Baseload Contract Labor 15,84					
ARTWELL INC ASE REAL ESTATE SERVICES Other Contracts Turnkey Service Contract Labor Baseload Contract Labor Turnkey Service Contract Labor Baseload Contract Labor 11,58 EMICAL WASTE MANAGEMENT INC Baseload Contract Labor 11,68 EMITRAC INC Other Contracts 12,58 EMICAL WASTE MANAGEMENT INC Baseload Contract Labor Other Contracts 28,50 EMITRAC INC Other Contracts Other Contracts 11,00 ICK-FIL-A #01479 RIST OPHER CLANTON Baseload Contract Labor RISTOPHER G TREXLER AUSA Other Contracts Other Contracts Other Contracts Other Contracts Other Contracts 11,00 10,00 1					
ASE REAL ESTATE SERVICES Other Contracts Seminary		· · · · · · · · · · · · · · · · · · ·			
EMAQUA INC					
EMICAL WASTE MANAGEMENT INC Baseload Contract Labor 1,169 1,69	IEMAQUA INC				1,539
EMTREAT INC	IEMICAL WASTE MANAGEMENT INC	Baseload Contract Labor			22,56
EROKEE SMALL ENGINES Other Contracts Baseload Contract Labor 11,00	IEMTRAC INC				11,690
Baseload Contract Labor 11,00					28,50
ICK-FIL-A #01479 Rent					1
RISTOPHER CLANTON Baseload Contract Labor 90 MISTOPHER G TREXLER Baseload Contract Labor 90 MISTOPHER G TREXLER Baseload Contract Labor 90 MISTOPHER G TREXLER 90 MISTOPHER G TREXLER 91 MISTOPHER G TREXLER 91 MISTOPHER G TREXLER 91 MISTOPHER G TREXLER 92 MISTOPHER G TREXLER 92 MISTOPHER G TREXLER 92 MISTOPHER G TREXLER 92 MISTOPHER G TREXLER 92 MISTOPHER G TREXLER 92 MISTOPHER G TREXLER 92 MISTOPHER G TREXLER 92 MISTOPHER G TREXLER 92 MISTOPHER G TREXLER 92 MISTOPHER G TREXLER 93 MISTOPHER G TREXLER 94 MISTOPHER G TREXLER 95				İ	
RISTOPHER G TREXLER					
MUSA	RISTOPHER G TREXLER				
ACINNATI INC VICHARLOTTE TURKEY Service Contract Labor Other Contracts TURKEY Service Contract Labor Other Contracts TURKEY Service Contract Labor Other Contracts TURKEY Service Contract Labor TY OF EDEN TURKEY Service Contract Labor TY OF EDEN NC TY OF BASTONIA TURKEY Service Contract Labor TY OF MORGANTON Rent PY OF WINSTON - SALEM TY OF WINSTON - SALEM TY OF WINSTON SALEM TY OF WINSTON SALEM TY WORKS EQUIPMENT & SUPPLY LLC Baseload Contract Labor TY WORKS EQUIPMENT & SUPPLY LLC Baseload Contract Labor TURKEY Service Contract Labor TURKEY SERVICE TURKEY SE	MUSA	· ·			35,650
Y OF CHARLOTTE	NCINNATI INC	Other Contracts			14,369
Y OF EDEN Turnkey Service Contract Labor 35,43 34 35 34 34					16,79
TY OF EDEN NC TY OF GASTONIA TY OF MORGANTON TY OF MORGANTON TY OF WINSTON - SALEM TY OF WINSTON - SALEM TY OF WINSTON SALEM TY OF WINSTON SALEM OTHER CONTRACTS TY WORKS EQUIPMENT & SUPPLY LLC ARION EVENTS INC ARION EVENTS INC ARION EVENTS INC ARION EVENTS INC EAR CHOICE PLUMBING & DRAIN LLC EAVELAND PRICE INC EAVELAND PRICE INC UNE ACQUISITION CORP UNE ACQUISITION CORP UNE ACQUISITION CORP UNE ACQUISITION CORP UNE ACQUISITION CORP UNE ACQUISITION CORP UNE ACQUISITION CORP UNE ACQUISITION CORP UNE HOSE & HYDRAULICS LLC TURKEY Service Contract Labor 10,81 EASEload Contract Labor 11,27 INE HOSE & HYDRAULICS LLC TURKEY Service Contract Labor 10,81 EASEload Contract Labor 10,81 EASEload Contract Labor 10,81 EASEload Contract Labor 10,81 EASEload Contract Labor 10,81 EASEload Contract Labor 10,81 EASEload Contract Labor 10,81 EASEload Contract Labor 10,81 EASEload Contract Labor 10,81 EASEload Contract Labor 10,81 EASEload Contract Labor 10,81 EASEload Contract Labor 10,81 EASELOAD CONTRACT EADOR 10,81 EATOR 10,82 EASELOAD CONTRACT EADOR 10,81 EATOR 10,82 EATOR 10,83 EATOR 10,83 EATOR 10,83 EATOR 10,83 EATOR 10,83 EATOR 10,83 EATOR 10,83 EATOR 10,83 EATOR 10,83 EATOR 10,83 EATOR 10,83 EATOR 10,83 EATOR 10,83 EATOR 10,83 EATOR 10,83 EATOR 10,83 EATOR 10,83 EATOR 10,83 EATOR 11,83 EATOR 11,83 EATOR 11,83 EATOR 11,83 EATOR 11,83 EATOR 11,83 EATOR 11,83 EATOR 11,83 EATOR 11,83 EATOR 11,83 EATOR 11,83 EATOR 11,83 EATOR 11,83 EATOR 11,83 EATOR 11,83 EATOR 11,83 E		1			
TURKEY SERVICE CONTRACT Labor Y OF MORGANTON Rent Saseload Contract Labor Y OF WINSTON - SALEM Y WORKS EQUIPMENT & SUPPLY LLC Baseload Contract Labor Other Contracts Saseload Contract Labor Other Contracts Saseload Contract Labor Other Contracts Saseload Contract Labor Other Contracts Saseload Contract Labor EAN COMBUSTION & ENERGY INC EAR CHOICE PLUMBING & DRAIN LLC EASPAN FABRIC STRUCTURES INTL INC EARSPAN FABRIC STRUCTURES INTL INC EASVELAND PRICE INC INE ACQUISITION CORP Other Contracts INE HOSE & HYDRAULICS LLC Turnkey Service Contract Labor Saseload Contract Labor Display Service Contract Labor Other Contracts Other Contracts Saseload Contract Labor Other Contracts Other Contracts Other Contracts Saseload Contract Labor Other Contracts Other Contracts Saseload Contract Labor Other Contracts Other Contracts Saseload Contract Labor Saseload Contract Labor Other Contracts Other Contracts Saseload Contract Labor Other Contracts Saseload Contract Labor Other Contracts Saseload Contract Labor Other Contracts Other Contracts Saseload Contract Labor Other Contracts Other Contracts Saseload Contract Labor Other Contracts Other Contracts Saseload Contract Labor Other Contracts Other Contracts Saseload Contract Labor Other Contracts Saseload Contract Labor Other Contracts Saseload Contract Labor Other Contracts Saseload Contract Labor Other Contracts Saseload Contract Labor Other Contracts Saseload Contract Labor Other Contracts Saseload Contract Labor Other Contracts Saseload Contract Labor Other Contracts Saseload Contract Labor Other Contracts Saseload Contract Labor Other Contracts Saseload Contract Labor Other Contracts Saseload Contract Labor Other Contracts Saseload Contract Labor Other Contracts Saseload Contract Labor Other Contracts Saseload Contract Labor Other Contracts Saseload Contract Labor Other Contracts Saseload Contract Labor Other Contracts Saseload Contract Labor Other Contracts Saseload Contract Labor Other Contract Labor Other Contract Labor					
TY OF MORGANTON TY OF WINSTON - SALEM TY OF WINSTON SALEM TY OF WINSTON SALEM TY OF WINSTON SALEM TY OF WINSTON SALEM TY WORKS EQUIPMENT & SUPPLY LLC ARRION EVENTS INC Other Contracts AUDE B LINGLE JR EAN COMBUSTION & ENERGY INC EAN COMBUSTION & ENERGY INC EAR CHOICE PLUMBING & DRAIN LLC EAR SPAN FABRIC STRUCTURES INTL INC EARSPAN FABRIC STRUCTURES INTL INC EASeload Contract Labor EAVELAND PRICE INC INE ACQUISITION CORP INE ACQUISITION CORP INE HOSE & HYDRAULICS LLC TURNEY Service Contract Labor ING VENTURES II LLC IG VENTURES II LLC IG VENTURES II LLC IG VENTURES II LLC IG DOOR COMPANY Other Contracts Other Contracts Saseload Contract Labor Other Contract Labor Other Contract Labor Saseload Contract Labor Other Contract Labor Saseload Contract Labor Other Contract Labor Saseload Contract Labor Other Contract Labor Saseload Contract Labor Other Contracts Saseload Contract Labor Other Contracts Saseload Contract Labor Saseload Contract Labor Other Contracts Saseload Contract Labor Saseload Contract Labor Other Contracts Saseload Contract Labor Sas					
PY OF WINSTON - SALEM PY OF WINSTON SALEM Other Contracts Other Contracts Other Contracts ARION EVENTS INC OTHER CONTRACTS OTH					
TY OF WINSTON SALEM Y WORKS EQUIPMENT & SUPPLY LLC Baseload Contract Labor Other Contracts Other Contracts Other Contracts ARION EVENTS INC Other Contracts Other Contracts Saseload Contract Labor Other Contracts Other Contracts Other Contracts Other Contracts Other Contracts Other Contracts Other Contracts Other Contract Labor I,66 EAR CHOICE PLUMBING & DRAIN LLC Baseload Contract Labor EAR CHOICE PLUMBING & DRAIN LLC Baseload Contract Labor EARSPAN FABRIC STRUCTURES INTL INC EARSPAN FABRIC STRUCTURES INTL INC Baseload Contract Labor Other Contracts Other Contracts Other Contracts Other Contracts Other Contracts Other Contract Labor IO,81 GVENTURES II LLC Baseload Contract Labor Other Contracts Other Contracts Other Contracts Other Contracts Other Contracts Other Contracts Other Contracts Other Contracts Other Contracts Other Contracts Other Contracts Other Contract Labor Other Contract Labor Other Contracts Other Contract Labor Other					6,20
ARION EVENTS INC ARION EVENTS INC Other Contracts Baseload Contract Labor Other Contracts Baseload Contract Labor Other Contracts Baseload Contract Labor I,66 EAN COMBUSTION & ENERGY INC EAR CHOICE PLUMBING & DRAIN LLC Baseload Contract Labor EARSPAN FABRIC STRUCTURES INTL INC Baseload Contract Labor EARSPAN FABRIC STRUCTURES INTL INC Baseload Contract Labor EAVELAND PRICE INC INE ACQUISITION CORP INE HOSE & HYDRAULICS LLC Turnkey Service Contract Labor IG VENTURES II LLC Baseload Contract Labor IO,81 GVENTURES II LLC CDOOR COMPANY OTHER CONTRACTS OTH	Y OF WINSTON SALEM				4,29
AUDE B LINGLE JR EAN COMBUSTION & ENERGY INC EAR CHOICE PLUMBING & DRAIN LLC EARSPAN FABRIC STRUCTURES INTL INC EAVELAND PRICE INC INE ACQUISITION CORP INE HOSE & HYDRAULICS LLC G VENTURES II LLC G VENTURES II LLC C DOOR COMPANY AST INTERNATIONAL SERVICES INC ASTAL CAROLINA HEALTH CARE PA MMERCE DRIVE II LLC ITURKEY Service Contract Labor Baseload Contract Labor 1,27 Turnkey Service Contract Labor 924,41 10,81 10,					3,99
EAN COMBUSTION & ENERGY INC Turnkey Service Contract Labor 14,57 EAR CHOICE PLUMBING & DRAIN LLC Baseload Contract Labor 3,35 EARSPAN FABRIC STRUCTURES INTL INC Baseload Contract Labor 23,73 EAVELAND PRICE INC Baseload Contract Labor 15,00 INE ACQUISITION CORP Other Contracts 1,27 INE HOSE & HYDRAULICS LLC Turnkey Service Contract Labor 24,41 IYDE BERGEMANN INC Baseload Contract Labor 92 G VENTURES II LLC Baseload Contract Labor 92 C DOOR COMPANY Other Contracts 5,83 ALITION FOR RENEWABLE NATURAL GAS Other Contracts 15,00 AST INTERNATIONAL SERVICES INC Baseload Contract Labor 24,11 ASTAL CAROLINA HEALTH CARE PA Other Contracts 80 MBS CONSTRUCTION COMPANY INC Baseload Contract Labor 29,95 MMERCE DRIVE II LLC Turnkey Service Contract Labor 2,08					9,92
EAR CHOICE PLUMBING & DRAIN LLC Baseload Contract Labor 3,35 EARSPAN FABRIC STRUCTURES INTL INC Baseload Contract Labor 23,73 EAVELAND PRICE INC Baseload Contract Labor 15,00 INE ACQUISITION CORP Other Contracts 1,27 INE HOSE & HYDRAULICS LLC Turnkey Service Contract Labor 24,41 IYDE BERGEMANN INC Baseload Contract Labor 92 IG VENTURES II LLC Baseload Contract Labor 92 C DOOR COMPANY Other Contracts 5,83 ALITION FOR RENEWABLE NATURAL GAS Other Contracts 15,00 AST INTERNATIONAL SERVICES INC Baseload Contract Labor 24,11 ASTAL CAROLINA HEALTH CARE PA Other Contracts 80 MBS CONSTRUCTION COMPANY INC Baseload Contract Labor 29,95 MMERCE DRIVE II LLC Turnkey Service Contract Labor 2,08					1,66
EARSPAN FABRIC STRUCTURES INTL INC Baseload Contract Labor 23,73 EAVELAND PRICE INC Baseload Contract Labor 15,00 NE ACQUISITION CORP Other Contracts 1,27 NE HOSE & HYDRAULICS LLC Turnkey Service Contract Labor 24,41 YDE BERGEMANN INC Baseload Contract Labor 10,81 IG VENTURES II LLC Baseload Contract Labor 92 C DOOR COMPANY Other Contracts 5,83 ALITION FOR RENEWABLE NATURAL GAS Other Contracts 15,00 AST INTERNATIONAL SERVICES INC Baseload Contract Labor 24,11 ASTAL CAROLINA HEALTH CARE PA Other Contracts 80 MBS CONSTRUCTION COMPANY INC Baseload Contract Labor 29,95 MMERCE DRIVE II LLC Turnkey Service Contract Labor 2,08				1	14,57
Baseload Contract Labor					
NE ACQUISITION CORP		,			
NE HOSE & HYDRAULICS LLC					1,27
YDE BERGEMANN INC Baseload Contract Labor 10,81		Turnkey Service Contract Labor			24,41
C DOOR COMPANY Other Contracts 5,83 ALITION FOR RENEWABLE NATURAL GAS Other Contracts 15,00 AST INTERNATIONAL SERVICES INC Baseload Contract Labor 24,11 ASTAL CAROLINA HEALTH CARE PA Other Contracts 80 MBS CONSTRUCTION COMPANY INC Baseload Contract Labor 29,95 MMERCE DRIVE II LLC Turnkey Service Contract Labor 2,08					10,814
ALITION FOR RENEWABLE NATURAL GAS AST INTERNATIONAL SERVICES INC ASTAL CAROLINA HEALTH CARE PA MBS CONSTRUCTION COMPANY INC MMERCE DRIVE II LLC Other Contracts Baseload Contract Labor Baseload Contract Labor Tumkey Service Contract Labor 2,08					924
AST INTERNATIONAL SERVICES INC Baseload Contract Labor 24,11 ASTAL CAROLINA HEALTH CARE PA Other Contracts 80 MBS CONSTRUCTION COMPANY INC Baseload Contract Labor 29,95 MMERCE DRIVE II LLC Tumkey Service Contract Labor 2,08					5,83
ASTAL CAROLINA HEALTH CARE PA Other Contracts Baseload Contract Labor MMERCE DRIVE II LLC Turnkey Service Contract Labor 29,95		***			
MBS CONSTRUCTION COMPANY INC Baseload Contract Labor 29,95 MMERCE DRIVE II LLC Turnkey Service Contract Labor 2,08					
MMERCE DRIVE II LLC Turnkey Service Contract Labor 2,08	OMBS CONSTRUCTION COMPANY INC				
	MMERCE DRIVE II LLC	· ·			2,086
	DMMERCE DRIVE WAREHOUSE GROUP LLC				834
				1	

Name	Description of Services and Project	Basis of	Assert Charact	Language Baymanta
(a) (Note 1)	or Case	Charge	Account Charged	Aggregate Payments
COMMERICAL INDUSTRIAL LIGHTING	(b) Other Contracts	(c)		d) 39,758.70
COMMONWEALTH EQUIPMENT CORPORATION	Baseload Contract Labor			19,278.92
COMMUNICATORS INC.	Rent			2,367.67
COMP-CAL	Other Contracts			1,612.80
COMPUMERIC-BEARSAVER	Turnkey Service Contract Labor			10,284.55
CONCO SERVICES CONCO SERVICES LLC	Turnkey Service Contract Labor Turnkey Service Contract Labor			49,953.00 8,981.00
CONCRETE REPAIR & RESTORATION	Turnkey Service Contract Labor	•		32,500.00
CONCRETE SUPPLY CO LLC	Baseload Contract Labor			3,177.88
CONFIDENTIAL SERVICES INC	Turnkey Service Contract Labor			29,012.64
CONSOLIDATED PIPE & SUPPLY CO INC CONSTRUCTCONNECT INC	Turnkey Service Contract Labor Other Contracts			18,800.00
CONTERRA ULTRA BROADBAND HOLDINGS INC	Turnkey Service Contract Labor			1,925.69 1,621.50
CONTROL AUTOMATION	Other Contracts			2,121.81
CONTROL STOP	Other Contracts			786.62
CONVERGINT TECHNOLOGIES LLC	Turnkey Service Contract Labor			21,310.46
COOK ELECTRIC OF MEBANE INC COOKE RENTALS	Contract/Outside Services NLBR			27,144.62 3,391.50
COOKE RENTALS INC	Turnkey Service Contract Labor			14,830.75
COOKE RENTALS-DENVER	Rent			6,182.06
COOKS LAWN CARE & M	Other Contracts			4,950.00
COOKS LAWN CARE & MAINTENANCE LLC	Other Contracts			7,450.00
COPERION K-TRON SALINA INC COPPERLEAF TECHNOLOGIES INC	Turnkey Service Contract Labor			5,402.00
CORRPRO COMPANIES INC	Turnkey Service Contract Labor Baseload Contract Labor			28,125.64 17,819.00
COUCOU CORP	Turnkey Service Contract Labor			3,938.00
COUNTRY GARDENS GARDEN CENTER INC	Baseload Contract Labor			14,887.56
COVANTA HOLDING CORPORATION COWLES MURPHY GLOVER & ASSOCIATES INC	Turnkey Service Contract Labor			6,133.33
CP	Turnkey Service Contract Labor Peak/Unplanned Contract Labor			3,255.00 48,634.10
CPI SECURITY SYSTEMS I	Other Contracts			1,484.73
CR ELECTRICAL DISTRIBUTION SERVICES INC	Baseload Contract Labor			16,000.00
CRACKER BARREL #625 SA	Rent			1,797.87
CRAIG H BENSON PHD PE CRANE & RIGGING CORPORATION	Other Contracts Baseload Contract Labor			20,000.00
CRANE 1 SERVICES INC	Baseload Contract Labor		i	8,723.18 4,440.00
CRANE NUCLEAR PFT CORP	Turnkey Service Contract Labor			14,172.00
CREDITRISKMONITOR.COM INC	Contract/Outside Services NLBR			5,600.00
CRESCENT SUPPLY CO INC CRIMSON ENGINEERED SOLUTIONS LLC	Other Contracts			42,280.86
CROWN CASTLE GT CORP	Other Contracts Turnkey Service Contract Labor			19,390.00 40,668.75
CSC CORPORATE DOMAINS INC	Contract/Outside Services NLBR			27,950.64
CSI	Turnkey Service Contract Labor			45,227.00
CSX TRANSPORTATION INC	Rent			30,644.04
CU MBA PROGRAM CULVER COMPANY INC	Rent Turnkey Service Contract Labor			2,250.00 30,745.32
CURTIN CONVENTION & EX	Other Contracts			632.66
CURTIS WRIGHT	Turnkey Service Contract Labor			28,174.99
CURTIS WRIGHT/AP SERVICES	Peak/Unplanned Contract Labor			21,019.05
CUSHMAN & WAKEFIELD OF NORTH CAROLINA CUSTOM CABLE	Turnkey Service Contract Labor			9,500.00
D & D ASPHALT PAVING & TRUCKING INC	Other Contracts Baseload Contract Labor			3,315.77 5,381.00
D & K JACKSON FARMS LLC	Baseload Contract Labor			9,946.00
D&E DISTRIBUTING INC	Baseload Contract Labor			4,661.73
DANIEL L & BEVERLY A WILLIG DANNY DAVIS ELECTRICAL	Other Contracts Other Contracts			2,275.00
DANNY R PELFREY	Baseload Contract Labor			15,100.00 32,725.00
DARBY ELECTRIC CO INC	Baseload Contract Labor			12,676,22
DARRELL WAYNE MCATEER JR	Staff Augmentation			1,500.00
DAVID FAHY AND ASSOCIATES LLC	Other Contracts			5,660.12
DAVIS MARTIN POWELL & ASSOC INC DAYSTAR MACHINING TECHNOLOGIES INC	Turnkey Service Contract Labor Turnkey Service Contract Labor			9,435.00 11,945.00
DBJ CORPORATION	Turnkey Service Contract Labor			35,038.77
DEACON DUMPSTERS LLC	Rent			3,861.00
DEANS INC	Other Contracts			3,990.00
DEBORAH C BURNS DEFAULT	Other Contracts Turnkey Service Contract Labor			4,666.00 7,816.50
DEHN INC	Turnkey Service Contract Labor			8,800.00
DELL MARKETING LP	Baseload Contract Labor			1,345.27
DELTA 00678880206852	Turnkey Service Contract Labor			818.80
DENVER PLUMBING CO INC DEPENDABLE DOCK AND DOOR SERVICE LLC	Turnkey Service Contract Labor Turnkey Service Contract Labor			12,268.02 5,238.07
22. 2.15/15/2 5001/AND BOOK GERVICE LLO	Turnicey Cervice Conduct Expor			3,230.07
				1
				1
	<u>.</u>		L	<u> </u>

Name	Description of Services and Project	Basis of	Account Charged	Aggregate Payme
(a) (Note 1)	or Case (b)	Charge (c)		d)
TEK	Other Contracts	(0)	 	12,698
WESOFT LLC	Contract/Outside Services NLBR			7,110
AMOND GROUND PRODUCT	Other Contracts		ļ	662
AMOND T PROMOTIONAL	Other Contracts			6,611
GITAL WORKPLACE GROUP USA INC	Other Contracts			4,200
LO COMPANY INC TECH INDUSTRIES LLC	Turnkey Service Contract Labor Baseload Contract Labor			9,857
VERSIFIED INFORMATION SOURCES INC	Turnkey Service Contract Labor			43,114
KIE ELECTRO MECHANICAL SERVICES INC	Turnkey Service Contract Labor			12,054 49,162
P PERSON URGENT CARE LLLC	Other Contracts		ŀ	3,80
SUPPLY	Baseload Contract Labor			1,04
BBS EQUIPMENT	Other Contracts			1,372
CKMASTERS INCORPORATED	Turnkey Service Contract Labor			11,28
OC-NIST 301-975-3880	Other Contracts			6,19
CTORS CARE PA	Other Contracts			2,030
DSON BROS EXTERMINATING CO INC	Baseload Contract Labor		l .	3,426
OGGETT COMMERCIAL CON	Other Contracts			2,658
OGWOOD FARMS BELEWS CREEK LLC	Other Contracts			7,150
MINION OSAN HF CONTROLS CORPORATION	Turnkey Service Contract Labor		1	33,000
BOSE INDUSTRIAL & FAMILY MEDICINE PLL	Baseload Contract Labor Other Contracts		1	43,34
ACOOL - USA	Baseload Contract Labor		1	2,29
MILLCO NATIONAL GROUP	Turnkey Service Contract Labor		1	8,256 12,756
X HIGH POINT PLLC	Other Contracts		1	12,75
N LLC	Other Contracts		1	30,58
V DIRECTV SERVICE	Other Contracts		1	1,53
KE ENERGY CAROLINAS	Baseload Contract Labor			1,26
KE ENERGY CORPORATION	Other Contracts			9,83
RHAM PUBLIC SCHOOLS	Other Contracts		1	14,758
ISTIN DYSON	Staff Augmentation			2,300
ERS INC	Turnkey Service Contract Labor		1	20,603
ATLANTIC GROUP INC	Baseload Contract Labor			21,73
-WE 04/23	Staff Augmentation		ļ	6,172
PAGE LEGGETT	Other Contracts			2,098
ST COAST VALVE SERVICES INC	Baseload Contract Labor		1	12,66
NS GLOBAL CONSULTANTS PLLC	Other Contracts		1	7,59
OMPANYSTORE ODYFI CORP	Baseload Contract Labor Other Contracts			72
DISON ELECTRIC INSTITUTE INC	Baseload Contract Labor			32,71
UARDO RIVERA	Staff Augmentation			4,125 1,595
WARDS MOVING AND RIGGING INC	Turnkey Service Contract Labor		1	18,11
WACHS	Rent		ĺ	8,98
ECTRIC SUPPLY & EQUIPMENT COMPANY	Turnkey Service Contract Labor			3,10
ECTRICAL ENGINEERING CONSULTING &	Other Contracts			17,57
ECTRICAL TEST INSTRUMENTS LLC	Turnkey Service Contract Labor			11,12
IJAH EAST	Staff Augmentation		ł	2,530
ITE CUSTOM SIGNS INC	Other Contracts		i	2,84
IZABETH LOFTS 0	Baseload Contract Labor			793
LINGER & CARR PLLC	Other Contracts		!	5,77
MORE ENGINEERING	Turnkey Service Contract Labor		1	10,000
IBASSY SUITES GREENVI	Rent		1	750
ID MILLIPORE CORPORATION IERSON PROCESS MANAGEMENT	Other Contracts			46,44
IERSON PROCESS MANAGEMENT IERSON PROCESS MANAGEMENT LLLP	Turnkey Service Contract Labor Contract/Outside Services NLBR		1	9,10
I DIAGNOSTIC SERVICES	Turnkey Service Contract Labor		1	14,33 23,85
MET MARVIN & MARTIN LLP	Other Contracts		1	23,85
S SOLUTIONS INC	Other Contracts		1	84
ISL ANALYTICAL INC	Other Contracts		1	24.96
ENGINEERING	Other Contracts		i	6,30
SPECIALTY SERVICES LLC	Baseload Contract Labor		I	2,11
ERGY PRODUCTS DISTRIBUTION	Other Contracts		1	1,66
ERGY RESOURCES INTERNATIONAL INC	Peak/Unplanned Contract Labor		1	1,776
ERGY TECHNOLOGIES INC	Peak/Unplanned Contract Labor		1	24,21
ERGYSOLUTIONS SERVICES INC	Turnkey Service Contract Labor			41,21
ERPHASE INDUSTRIAL SOLUTIONS INC GINE SYSTEMS INC	Baseload Contract Labor Other Contracts		1	2,50
GINEERED MONITORING SOLUTIONS	Baseload Contract Labor		1	8,000
TERPRISE HOLDINGS INC	Other Contracts		1	1,292
VIRO-EQUIPMENT INC	Other Contracts Other Contracts		1	21,133 4,194
IVIRONMENT ONE CORPORATION	Staff Augmentation		1	30,468
IVIRONMENTAL FABRICS INCORPORATED	Baseload Contract Labor		1	2,675
IVIRONMENTAL PROCESS SYSTEMS INC	Turnkey Service Contract Labor		1	15,100

N	Description of Services and Project	Basis of	1	1
Name (a) (Note 1)	or Case	Charge	Account Charged	Aggregate Paym
IVIRONMENTAL SYSTEMS CORPORATION	(b) Baseload Contract Labor	(c)		(d) 23,352
IVIRONMENTAL TESTING SOLUTIONS INC	Other Contracts			18,575
DS GROUP INC	Baseload Contract Labor			25,950
PRI	Turnkey Service Contract Labor			10,700
QUINOX ENVIRONMENTAL CONSULTATION	Turnkey Service Contract Labor		ļ	18,999
RA - A WATERS COMPANY	Other Contracts			76
STATE OF BRANDON M COFER	Other Contracts			1,51
TES MECHANICAL INC.	Other Contracts		†	1,76
'S INC	Baseload Contract Labor		1	5,24
T ENVIRONMENTAL INC	Other Contracts			23,85
PROFINS CEI INC	Other Contracts		İ	18,19
ROFINS ENVIRONMENT TESTING NORTHEAST CONNECT INC	Other Contracts			3,31
'ANCO ENVIRONMENTAL TECHNOLOGIES INC	Other Contracts			1,45
ANS POWER CONSULTING INC	Turnkey Service Contract Labor Other Contracts			22,76 15,00
APTECH	Peak/Unplanned Contract Labor			15,00
ERBRIDGE INC	Other Contracts			16,92
ÆRSHEDS SUTHERLAND USA LLP	Contract/Outside Services NLBR			38,12
IDENT SCIENTIFIC INC	Turnkey Service Contract Labor			19,18
CEL SERVICES CORPORATION	Contract/Outside Services NLBR			12,50
PERIAN EXP PAY CC	Other Contracts			13,74
PERIAN INFORMATION SOLUTIONS INC	Other Contracts			28,99
POSURE CONTROL TECHNOLOGIES	Other Contracts			7,97
PRESS CARE OF YADKIN	Other Contracts			1,15
XONMOBIL OIL CORPORATION	Turnkey Service Contract Labor			22,51
'E CONTACT EXPRESS	Other Contracts			68
CATERCITY BARBEQUE	Rent			94
CATERFATZ CAFE CATERSALSARITAS FRE	Rent Rent			2,48
CATEROALSANTAS FRE	Rent			1,24
CATERWHICH WICH	Other Contracts			67
M MAFCO INC	Turnkey Service Contract Labor			71 62
I FINANCIAL ACCOUNTING INSTITUTE	Other Contracts			17,50
RO TECHNOLOGIES INC	Baseload Contract Labor			2,72
STENAL COMPANY	Baseload Contract Labor			2,68
STMED URGENT CARE	Other Contracts		:	7,96
STSIGNS	Other Contracts			7,06
STSIGNS OF DURHAM	Other Contracts			99
TZ GREER	Rent			82
DERAL RENT-A-FENCE	Baseload Contract Labor			2,67
DEX OFFIC17900017988	Other Contracts			75
DEX OFFICE 800000836	Other Contracts			4,49
RGUSON ENTERPRISES LLC	Turnkey Service Contract Labor			13,29
.NOR INC .TER SPECIALTY	Baseload Contract Labor			2,10
RE AND RESCUE CONCEPTS LLC	Turnkey Service Contract Labor			11,02
RECHECK CO2 SERVICE	Other Contracts Baseload Contract Labor			2,50
RSTHEALTH OF THE CAROLINAS INC	Other Contracts			31,93
SERVINC	Other Contracts			1,23
ZPATRICK ENGINEERING GROUP PLLC	Turnkey Service Contract Labor			9,75
RABON CONSTRUCTION	Other Contracts			65
RABON CONSTRUCTION INC	Baseload Contract Labor			1,35
OW SYSTEMS	Baseload Contract Labor			4,46
OWSERVE US INC	Contract/Outside Services NLBR			22,80
UKE CORPORATION	Other Contracts			78
W SOUTHEAST INC	Baseload Contract Labor			17,76
OTHILLS CONSERVANCY OF NORTH CAROLINA	Turnkey Service Contract Labor			4,32
RD MOTOR COMPANY	Other Contracts			37,53
RMAGRID INC RSYTH MEMORIAL HOSPITAL INC	Other Contracts			25,38
RTILINE INC	Other Contracts			14,64
RZA PIZZA LLC	Turnkey Service Contract Labor Other Contracts			3,43 2,10
STER LAKE & POND MGM	Turnkey Service Contract Labor			3,58
A INC	Other Contracts			6,92
AMATOME INC.	Other Contracts			11,18
HAM SAFETY PRODUCTS INC	Other Contracts			6,19
-COMPRESSION CO LLC	Baseload Contract Labor			9,70
BRIELLE CLARK	Turnkey Service Contract Labor			47,64
LA AFFAIRS	Rent			97
N GREENVILENEWS-CCC	Other Contracts			7,41
NNETT GEORGIA-SOUTH CAROLINA	Other Contracts			2,88
R ENGINEERING INC	Turnkey Service Contract Labor			35,59
			i	1

Name	Description of Services and Project	Basis of	Account Charged	Aggregate Payment
(a) (Note 1)	or Case (b)	Charge (c)		(d)
GARDNER DENVER NASH LLC	Peak/Unplanned Contract Labor		-	5,140.8
GARY EAST	Staff Augmentation			5,995.0
GASTON SKILLS INCORPORATED GASTON SPRINKLER INC	Other Contracts Baseload Contract Labor			2,984.8
GATEWAY CONSULTING GROUP INC	Staff Augmentation			44,270.5 25,918.7
GE ENERGY SERVICES INC	Baseload Contract Labor			46,826.0
GE GRID SOLUTIONS US LLC	Baseload Contract Labor		1	889.5
GE GRID SOLUTIONS LLC GENERAL DYNAMICS MISSION SYSTEMS INC	Baseload Contract Labor Other Contracts			2,668.5
GENERATING SOLUTIONS LLC	Contract/Outside Services NLBR			10,748.0 15,540.0
GEONUCLEAR INC	Other Contracts			49,590.0
GEOPHYSICAL SURVEY SYSTEMS INC	Turnkey Service Contract Labor			3,900.0
GEORGE BURNETT BROCKENBROUGH GEORGE PRUITT PLUMBING	Other Contracts Other Contracts			7,000.0
GEORGE PROTITIFICATION GEORGIA TECH RESEARCH CORPORATION	Baseload Contract Labor			1,945.3 18,000.0
GEOSYNTEC CONSULTANTS OF NC PC	Staff Augmentation			21,999.5
GFL ENVIRONMENTAL HOLDINGS INC	Other Contracts			3,535.5
GLASDON INC	Turnkey Service Contract Labor			892.2
GLOBAL COOLING INC GLOBAL CREDIT SERVICES LLC	Other Contracts Contract/Outside Services NLBR			4,000.0
GLOBAL CREDIT GERVICES LLC	Contract/Outside Services NLBR			6,835.0 3,500.0
GO SMART ENERGY INC	Other Contracts			43,472.7
GO-FORTH SERVICES INC	Baseload Contract Labor			16,516.0
GOLDEN TRIANGLE 3 LLC GOLDER ASSOCIATES NC INC	Baseload Contract Labor			30,375.0
GOODWAY TECHNOLOGIES CORPORATION	Baseload Contract Labor Baseload Contract Labor			26,418.2 1,252.0
GOOSE BUSTERS INC	Contract/Outside Services NLBR			4,800.0
GOTYOUCOVERED	Rent			22,504.6
GOVTPERMITS/CERTIFICAT	Other Contracts			3,441.0
GRAINGER GRAND RENTAL STATION	Baseload Contract Labor Rent			706.1
GREEN LIGHT ENERGY SOLUTIONS INC	Other Contracts			23,821.9 6,664.5
GREEN RESOURCE LLC	Turnkey Service Contract Labor			22,602.0
GREENSBORO REFRIGERATION SERVICES INC	Turnkey Service Contract Labor			2,385.6
GREENSTONE CONSTRUCTION LLC GREENTECH SOLUTIONS GROUP LLC	Turnkey Service Contract Labor Other Contracts			19,032.0
GREENVILLE MOB OWNERS LLC	Other Contracts			35,543.00 23,598.23
GREENVILLE SCALE CO	Turnkey Service Contract Labor			3,290.3
GREENWAY WASTE SOLUTIONS OF HARRISBURG	Baseload Contract Labor			6,473.5
GREENWOOD ROCK & MULCH GREGORY LANCASTER	Baseload Contract Labor			775.2
GREGORY PEST	Staff Augmentation Turnkey Service Contract Labor			1,710.0 3,279.0
GREGORY PEST CONTROL	Other Contracts			25,688.9
GRID SOLUTIONS US LLC	Baseload Contract Labor			2,668.5
GRIFFIN WASTE SERVICES	Rent			2,121.4
GRIFFIN WASTE UPSTATE GTC CONTROL SOLUTIONS INC	Other Contracts Baseload Contract Labor			2,629.9 15,452.7
GTG ENGINEERING, INC.	Other Contracts			1,457.0
GUARDWAY CORPORATION	Turnkey Service Contract Labor			37,918.8
GUILDLINE INSTRUMENTS LTD	Turnkey Service Contract Labor		•	11,835.0
GUILFORD COUNTY GULF COAST BEARING & SEAL INC	Other Contracts Contract/Outside Services NLBR			1,100.0
GULFSTREAM STEEL & SUPPLY	Contract/Outside Services NLBR		1	11,782.7 38,400.0
GUY M TURNER CRANE & RIGGING INC	Baseload Contract Labor			27,642.2
HALEY & ALDRICH CONSTRUCTION SERVICES	Other Contracts			16,815.7
HALLAM ASSOCIATES INC HANCO INTERNATIONAL' -	Other Contracts		1	1,800.0
HARDEN RENTALS	Other Contracts Rent			4,968.0
HARNESS HEALTH PARTNERS	Other Contracts		1	780.9 4,349.0
HARNESS HEALTH PARTNERS LLC	Other Contracts		1	9,263.0
HAROLD BECK & SONS	Baseload Contract Labor		l	12,289.7
HART HALSEY LLC HARVEY D LEGRANT JR	Baseload Contract Labor Staff Augmentation			30,864.0 990.0
HASTINGS FIBER GLASS PRODUCTS INC	Turnkey Service Contract Labor			1,348.6
HATCH ASSOCIATES CONSULTANTS INC	Baseload Contract Labor			2,751.5
HAZ MAT ENVIRONMENTAL	Other Contracts			5,680.1
HBA WORLDWIDE HBK ENGINEERING LLC	Turnkey Service Contract Labor Baseload Contract Labor			3,249.0
HELLOLANDING.COM	Rent			7,814.0 6,526.6
HENRY GRAY JR	Staff Augmentation			1,100.0
HENRYS ELECTRIC MOTOR SERVICE INC	Turnkey Service Contract Labor			27,936.8
HERC RENTALS	Rent			48,675.90

Name	Description of Services and Project	Basis of	Account Charged	Aggregate Paymer
(a) (Note 1)	or Case	Charge		1 33 5
XAGON MANUFACTURING INTELLIGENCE INC	(b) Baseload Contract Labor	(c)		(d) 4,416.9
XAGON METROLOGY INC	Turnkey Service Contract Labor			7,211.3
CO AMERICA SALES AND TECHNOLOGY INC	Baseload Contract Labor			4,598.0
3H DENSITY POLY ENTERPRISES INC	Turnkey Service Contract Labor			12,010.2
SH PERFORMANCE FAN CO LLC	Other Contracts			1,100.0
GH TEMPERATURE TECHNOLOGIES INC	Turnkey Service Contract Labor			29,040.
GHLANDESTCOF CAFEQPS	Other Contracts			35,342.
CO TRANSPORT INC	Baseload Contract Labor			46,570.
L FIRE PROTECTION LLC	Turnkey Service Contract Labor			6,770
.TON CHARLOTTE AIRPT .TON GARDEN INN ORLA	Rent Rent			18,044
TON GARDEN INN OREA	Baseload Contract Labor			1,592 4,500
NSON BROTHERS PLUMBI	Other Contracts			675
IT LLC	Baseload Contract Labor			5,660
DLIDAY ICE INC	Turnkey Service Contract Labor			20,184
LIDAY INN ASHEVILLE	Rent			2,885
PLLAND & HART LLP	Other Contracts			5,193
NEYWELL	Turnkey Service Contract Labor			10,350
NEYWELL INTERNATIONAL	Turnkey Service Contract Labor			15,806
NEYWELL INTERNATIONAL INC	Contract/Outside Services NLBR			3,978
PRIZON HYDRAULIC SALES & SERVICE INC	Turnkey Service Contract Labor			2,034
TEL GREENVILLE VENTURE LLC	Rent			32,822
WARD BROTHERS ELECTRIC OF CHARLOTTE	Other Contracts			6,490
DSPETH GRADING INC	Turnkey Service Contract Labor			18,647
INT ELECTRIC SUPPLY COMPANY INC INTER MADISON BACORN	Other Contracts			39,671
ISEBY INC	Staff Augmentation Other Contracts			990
ITTER ENTERPRISES INC	Contract/Outside Services NLBR			7,362
ATT REG CLEARWATER E	Rent			9,284
DRATIGHT	Rent			23,914
DRATIGHT OPERATIONS	Rent			18,220
DRO SERVICE & SUPPLY INC	Other Contracts			3,015
ER INDUSTRIES INC	Peak/Unplanned Contract Labor			12,552
SOUTHEASTERN PRECI	Other Contracts			6,324
CALIBRATION LABORATORIES INC	Turnkey Service Contract Labor			942
DEAL	Turnkey Service Contract Labor			41,800
GLLC	Baseload Contract Labor			6,430
LABS INC	Turnkey Service Contract Labor		·	2,055
NUCLEAR SERVICES	Turnkey Service Contract Labor		Ì	29,746
INOIS TOOL WORKS INC UMINATING TECHNOLOGIES INC	Turnkey Service Contract Labor			10,210
A	Other Contracts Turnkey Service Contract Labor			10,100
A POWER SERVICES	Other Contracts			4,200 2,158
AGEMARK BUSINESS QPS	Other Contracts Other Contracts			8,139
AGEMARK BUSINESS SERVICES INC	Turnkey Service Contract Labor			2,011
AGINE PARENT LLC	Other Contracts			4,612
AGING BUSINESS MACHINES LLC	Other Contracts			42,352
PERIA ENGINEERING PARTNERS LLC	Baseload Contract Labor			49,900
B. H. GRANING LAND	Other Contracts			856
BILLINGSLEY & BROO	Other Contracts			600
BURLESON PLUMBING	Other Contracts		1	4,151
CARROLL SIGNS	Other Contracts		1	7,362
D.A.E.S. SECURITY	Other Contracts		1	5,150
EDM	Other Contracts		1	3,770
ELSOHLY LABORATORI	Other Contracts		1	4,971
HST, INC.	Other Contracts			845
INTERACT AUTHENTIC JOHN GLEN ALEXANDE	Other Contracts Other Contracts			875
KUSZMAUL DESIGN &	Other Contracts Other Contracts]	717 5,369
LCG OF NC INC	Other Contracts			1,600
OLIVE HILL WELDING	Other Contracts		1	1,400
OPTIKA SCENICWORKS	Turnkey Service Contract Labor			1,122
PHYSICIANS' RECORD	Other Contracts		1	636
POINT SECURITY INC	Other Contracts			1,058
ROCHESTER'S PLUMBI	Other Contracts			900
S&M SPORT SHOP LLC	Other Contracts			1,002
S&S COATING SERVIC	Other Contracts			19,125
SNUBBER USERS GROU	Other Contracts		1	3,600
SOUTHLAND PAVEMENT	Other Contracts		1	600
SPIRACLE MEDIA, LL STROHMAN ENTERPRIS	Other Contracts Other Contracts			4,400 2,455
TOMMY CHRISTOPHER	Other Contracts Other Contracts		1	4,048
:			1	1 7,040

Name	Description of Services and Project	Basis of	Account Charged	Aggregate Payme
. (a) (Note 1)	or Case (b)	Charge (c)		(d)
WNC PORTABLE TOILE	Other Contracts	(6)	 	1,404
DOFF INCORPORATED	Other Contracts		1	10,180
DUSTRIAL ELECTROPLAT	Other Contracts			1,425.
DUSTRIAL HANDLING SO	Other Contracts			3,208.
DUSTRIAL SERVICE CO LTD	Baseload Contract Labor			13,650.
DVENTECH LLC	Other Contracts			1,100
FINITY CONTRACTORS INC	Staff Augmentation			6,000
FORMATION SYSTEMS LABORATORIES INC FOSIGHT CORPORATION	Staff Augmentation Baseload Contract Labor			5,000
NOVATIVE OFFICE SYSTEMS LLC	Other Contracts			27,977
OVIS ENERGY INC	Other Contracts			1,499
STITUTE OF NUCLEAR P	Rent		1	44,450 1,335
EGRAL ANALYTICS INC	Other Contracts			25,090
FERNATIONAL COOLING TOWER USA INC	Contract/Outside Services NLBR			7,000
FERTEK TECHNICAL SERVICES INC	Turnkey Service Contract Labor			8,395
TOXIMETERS INC	Other Contracts			16,121
/AIR SYSTEMS LLC	Turnkey Service Contract Labor			25,255
ACC .	Turnkey Service Contract Labor			7,013
RESSROOM INC	Other Contracts]	11,864
EDELL HEALTH SYSTEM	Other Contracts		1	4,800
ON MOUNTAIN	Other Contracts		1	2,026
ON MOUNTAIN INC	Turnkey Service Contract Labor		1	20,770
PAVIS CONSTRUCTION INC	Baseload Contract Labor			12,19
ROGERS & CALLCOTT ENGINEERS INC	Other Contracts Baseload Contract Labor		1	28,525
CKSON CORRUGATED LLC	Other Contracts		1	30,070
COBUS ENERGY LLC	Turnkey Service Contract Labor			33,53° 39,229
MES F SAMUEL	Baseload Contract Labor			27,783
MES RIVER EQUIPMENT VA LLC	Baseload Contract Labor			3,044
MES RODNEY HAMRICK	Baseload Contract Labor		1	1,710
MES VOYTKO JR	Staff Augmentation			3,425
NIS B LAZENBY	Baseload Contract Labor			5,000
SON L COONEY	Turnkey Service Contract Labor		<u> </u>	1,000
SON STROUPE	Baseload Contract Labor			1,170
FF L MICKEY	Baseload Contract Labor		i	6,639
FFREY DEAN THOMPSON	Baseload Contract Labor			810
HSEN HUGHES	Turnkey Service Contract Labor		1	25,178
REMIAH HANDY	Staff Augmentation			3,465
RRY CURTIS ARTHURS	Staff Augmentation		Ì	3,200
RRY DEAKLE & ASSOCIATES INC RRY S HONEYCUTT	Baseload Contract Labor		i	1,592
RRY SOLES JR	Turnkey Service Contract Labor Baseload Contract Labor			8,850
SS L JOHNSON	Other Contracts		ļ	650
SSE L CRISP	Turnkey Service Contract Labor		1	6,500
SSE W RUBINO	Baseload Contract Labor		1	600
TCLEAN AMERICA LLC	Turnkey Service Contract Labor			12,380
IS SOUTHEAST INC	Baseload Contract Labor		i	9,243
DY T LONG	Turnkey Service Contract Labor			5,450
HN A LEBAR	Other Contracts		1	9,67
HN KIMBRELL	Turnkey Service Contract Labor		1	29,22
HN MICHAEL DELANY	Staff Augmentation			800
HN R STEELY	Staff Augmentation		1	4,897
HN WHITESIDES	Baseload Contract Labor			900
HNSON CONTROLS	Turnkey Service Contract Labor		1	42,130
NATHAN LEMONS	Staff Augmentation		1	2,090
SEPH GUARINO SEPH M SELLS	Other Contracts		1	1,338
SEPH M SELLS SEPH MATTHEW PARKER	Staff Augmentation		1	2,090
SEPH P LUBERT	Turnkey Service Contract Labor Baseload Contract Labor			1 260
ULE POWER & TECH SVC	Other Contracts		I	1,260
W ASSOCIATES INC	Other Contracts		1	2,174
MACHINE LLC	Contract/Outside Services NLBR			5,026
LANDSCAPING AND LAWN MAINTENANCE	Baseload Contract Labor		1	2,750
LIANS PLUMBING LLC	Other Contracts		1	832
LITA	Other Contracts		1	1,560
L GATES LLP	Other Contracts		1	39,090
D ENVIRONMENTAL INC	Staff Augmentation			12,221
DANT UNAFLEX LLC	Other Contracts		1	14,310
NAWHA SCALES & SYSTEMS INC	Baseload Contract Labor		1	38,863
PLAN CATERING	Baseload Contract Labor			2,533
.RLA D DUNN : KIM CONSULTING GMBH	Rent Rassland Contract Labor		1	3,500
NIN CONSULTING GIVIDH	Baseload Contract Labor		I	4,482
	· 1			6

Name	Description of Services and Project or Case	Basis of Charge	Account Charged	Aggregate Paymen
(a) (Note 1)	(b)	(c)		(d)
ER AMERICA CORPORATION	Turnkey Service Contract Labor	\-\',		3,000.0
ELLER AND HECKMAN LLP	Other Contracts			3,995.1
ENDRICKS OF ROXBORO INC	Baseload Contract Labor			5,818.3
ENT M JEWETT	Other Contracts			36,609.1
EREK MCHAM	Staff Augmentation			3,575.0
ESSEL ENGINEERING GROUP PLLC	Turnkey Service Contract Labor			14,039.6
EVIN W LAIL EYSIGHT TECHNOLOGIES INC	Other Contracts			30,079.4
MPTON TYRON PARK HOT	Turnkey Service Contract Labor Rent			1,404.9 675.0
NECTRICS	Turnkey Service Contract Labor			9,333.0
NEMETRICS INC	Other Contracts			17,945.0
NG ELECTRIC CO INC	Baseload Contract Labor			2,339.0
NGS III OF AMERICA LLC	Baseload Contract Labor			3,086.
EEN LINE LTD	Turnkey Service Contract Labor			1,856.
NOWLEDGE SOURCE INC	Turnkey Service Contract Labor			16,678.
NOWLEDGE SOURCE, INC.	Other Contracts			4,185.
DNECRANES INC	Other Contracts			9,600.
DORSEN FIRE AND SECURITY INC	Baseload Contract Labor			47,950.
JCERA INTL INC	Baseload Contract Labor			17,773.
/A INC	Baseload Contract Labor			20,330
S STARRETT COMPANY	Turnkey Service Contract Labor			1,084
BELLA ASSOCIATES	Staff Augmentation			33,400
KE ELECTRIC CO., INC	Other Contracts			5,784
KE NORMAN SURVEYING & MAPPING PLLC NDIS CONSULTING LLC	Turnkey Service Contract Labor			26,678
NGLEY & BROMBERG LLC	Other Contracts			33,600
NGSTON	Other Contracts Turnkey Service Contract Labor			34,403
URA BRIDGES 0	Rent			5,466 22,275
S VACUUM PRODUCTS INC	Turnkey Service Contract Labor			3,910
SIINC	Turnkey Service Contract Labor			14,874
AP SERVICE PARTNERS LLC	Other Contracts			2,861
ARS WELDING FABRICAT	Other Contracts			7,580
FLER ELECTRONICS INC	Baseload Contract Labor			11,973
ONARD STANLEY JENKINS	Turnkey Service Contract Labor			27,500
WIS SYSTEMS & SERVICE CO INC	Turnkey Service Contract Labor			45,085
XISNEXIS RISK DATA MANAGEMENT INC	Contract/Outside Services NLBR			27,415
XNEX RISK DATA EOM	Other Contracts			1,632
BURDI DIMETRIC CORPORATION	Baseload Contract Labor			1,829
BURDI DIMETRICS CORPORATION	Turnkey Service Contract Labor			38,923
TING GEAR HIRE CORPORATION	Baseload Contract Labor			31,016
TONE GREENVILLE	Rent			13,953
TONE LLC	Turnkey Service Contract Labor			14,712
SHTBORNE COMMUNICATIONS INC	Other Contracts			3,639
SHTBOX PARENT L P	Turnkey Service Contract Labor			23,390
SHTHOUSE WORLDWIDE SOLUTIONS INC SHTING DIRECT & ENERGY CONSULTING LLC	Turnkey Service Contract Labor			2,127
SHTRIVER TECHNOLOGIES INC	Other Contracts Turnkey Service Contract Labor			3,688 38,760
NDE GAS & EQUIPMENT INC	Other Contracts			8,855
NES UP INC	Other Contracts			32,175
SENBY GRADING LLC	Turnkey Service Contract Labor			1,650
CHFIELD CAVO LLP	Other Contracts			6,475
TLEJOHN	Other Contracts		1	30,180
TLEJOHN PORTABLE TO	Rent			814
TLEJOHN PORTABLE TOILETS	Turnkey Service Contract Labor			22,655
É NATION WORLDWIDE	Other Contracts			12,000
S DEVELOPMENT INC	Other Contracts			10,214
H HEATING AND COOLING LLC	Other Contracts			22,733
CAL DUMPSTER RENTAL	Rent			4,608
C-DOC INC	Baseload Contract Labor			1,214
MAN GARRETT LLC NE STAR BLOWER INC	Other Contracts			2,219
UIS DEBRUHL	Baseload Contract Labor Baseload Contract Labor			38,662
WES COMPANIES INC	Other Contracts			900 8,811
WRY OIL CO	Baseload Contract Labor			28,323
YE GRADING AND TREE SERVICE INC	Baseload Contract Labor			3,750
OLOMON	Other Contracts			950
CAS TAX & ENERGY CONSULTING	Other Contracts			3,000
D BRIDGES ELECTRICAL SERVICES INC	Baseload Contract Labor			1,250
ACALJON SCL INC	Other Contracts		Į.	19,375
ACHINE PHOTOGRAPHY LLC	Other Contracts		1	7,747.
ACHINERY MAINTENANCE & REBUILDERS INC	Baseload Contract Labor		1	9,300
AILFINANCE	Other Contracts			983
AILF INAINCE	Other Contracts			

Case	Name	Description of Services and Project	Basis of	A	
INSTREAM DIVERS					
NO POWER LIC	IAINSTREAM DIVERS		(c)		
MOLINI HWAC & CONSTRUCTION LLC	IAKO POWER LLC				
N. MANUFACTURINS SERVICES INC RK D + HINCKE RK D + HINCK					
RKD FILE AS AFETY CO INC RRIOCITIC AS AFETY CO INC RRIOCITIC AS AFETY CO INC RRIOCITIC AS AFETY CO INC RRIOCITIC AS AFETY CO INC RRIOCITIC AS AFETY CO INC RRIOCITIC AS AFETY CO INC RRIOCITIC AS AFETY CO INC RRIOCITIC AS AFETY CO INC RRIOCITIC AS AFETY CO INC RRIV LIGHT ANTERIALS INC RRIV LIGHT ANTERIAL LIBOR RRIV LIGHT ANTERIALS INC RRIV LIGHT ANTERIALS INC RRIV LIGHT ANTERIALS INC RRIV LIGHT ANTERIALS INC RRIV LIGHT ANTERIALS INC RRIV LIGHT ANTERIALS INC RRIV LIGHT ANTERIALS INC RRIV LIGHT ANTERIALS INC RRIV LIGHT ANTERIALS INC RRIV LIGHT ANTERIALS INC RRIV LIGHT ANTERIALS INC RRIV LIGHT ANTERIALS INC RRIV LIGHT		•		1	
RIMIC FIRE & SAFETY CO INC RIGHT CATALON LAKE RIGHT CATALON LAKE RIGHT CATALON LAKE RIGHT CATALON LAKE RIGHT CATALON LAKE RIGHT CATALON RIGHT					
RRIOTT ORLANDO LAKE RISH USA INC RSHALL DENNEHEY WARNER COLEMAN AND RSHALL DENNEHEY WARNER COLEMAN AND RSHALL DENNEHEY WARNER COLEMAN AND RSHALL DENNEHEY WARNER COLEMAN AND RSHALL DENNEHEY WARNER COLEMAN AND RSHALL DENNEHEY WARNER COLEMAN AND RSHALL DENNEHEY WARNER COLEMAN AND RSHALL DENNEHEY WARNER COLEMAN AND RSHALL DENNEHEY WARNER COLEMAN AND RSHALL DENNEHEY WARNER COLEMAN AND RSHALL DENNEHEY WARNER COLEMAN AND RSHALL BOARD RY W SULLIVAN RSW IN BURRAY RSW SULLIVAN RSW BREEDOWN CONTROL LEDGE RSTER MACHINE WORKS I OHE CONTROL STER MACHINE WORKS I OHE CON					
RSH USA INC RSHALL DENNEHEY WARNER COLEMAN AND RSHALL DENNEHEY WARNER COLEMAN AND Other Contracts Baseload Contract Labor THE WARTERTA MATERIALS INC RT LUFFARM WARTERTA MATERIALS INC RT LUFFARM WAS ULLIVAN SIAF AUGMENTATION SON JAMES LIGHTING & SUPPLY LLC Other Contracts STER MACHINE WORKS I Other Contracts STER MACHINE WORKS I Other Contracts STER MACHINE WORKS I Other Contracts Other Contracts THESON TRI-CAS THE SON TRI-CAS THE SON TRI-CAS THE SON TRI-CAS Other Contracts Other Contracts Other Contracts Other Contracts THE WORKS I OTHER CONTROL HEALTH INC Other Contracts Other Contracts Other Contracts Other Contracts THE WORKS I OTHER CONTROL HEALTH INC Other Contracts Other Contracts Other Contracts Turkey Service Contract Labor Other Contracts Turkey Service Contract Labor Turkey Service Contract Labor Other Contracts Staff Augmentation Turkey Service Contract Labor Other Contracts Staff Augmentation Turkey Service Contract Labor Other Contract Turkey Service Contract Labor Other Contract Turkey Service Contract Labor Other Contract Turkey Service Contract Labor Other Contract Turkey Service Contract Labor Other Contract Other Contract Turkey Service Contract Labor Other Contract Other Contract Turkey Service Contract Labor Other Contract Other Contract Turkey Service Contract Labor Other Contract Other Contract Turkey Service Contract Labor Other Contract Other Contract Turkey Service Contract Labor Other Contract Other Contract Other Contract Other Contract Other Contract Turkey Service Contract Labor Other Contract Oth					
RSHALL DENNEHEY WARNER COLEMAN AND RITH AMERITA MATERIALS INC RITH AMERITA MATERIALS INC Baseload Contract Labor (R) (R) (R) (R) (R) (R) (R) (R) (R) (R)					
RTIN MARIETTA MATERIALS INC RTY LUFFHAN MATERIALS INC RTY LUFFHAN MATERIALS INC RTY LUFFHAN MATERIALS INC RTY LUFFHAN MATERIALS INC RTY LUFFHAN MATERIALS INC RTY LUFFHAN MATERIALS INC RTY LUFFHAN MATERIALS INC RTY LUFFHAN MATERIALS INC RTY W SULLIVAN RY					
RTIN MARIETTA MATERIALS INC RTY UJEPHAN RIVE SULLIVAN RIVE SULLIVAN SON JAMES LIGHTING & SUPPLY LLC STER MACHINE WORKS I THESON TINI-CAS STER MACHINE WORKS I THESON TINI-CAS CHECK CONTROL LIBOR STER MACHINE WORKS I THESON TINI-CAS CHECK CONTROL LIC OTHER CONTROL LIC CONTROL SOLL COLLUM WATER CONDITIONING INC CONNELL GOLF LLC OTHER CONTROL COLLUM WATER CONDITIONING INC CONNELL GOLF LLC OTHER CONTROL COLLUM WATER CONDITIONING INC CONNELL GOLF LLC OTHER CONTROL COLLUM WATER CONDITIONING INC CONNELL GOLF LLC OTHER CONTROL COLLUM WATER CONDITIONING INC GUILLA SOCIATES PA GUILLA SOCIATES PA GUILLA SOCIATES PA GUILLA WOOD & BISSETTE PA LEDO OCCUPATIONIAL HEALTH FLORENCE MARSTER CARR AUGUST COLLUM WATER CONDITIONIAL HEALTH FLORENCE MARSTER CARR AUGUST COLLUM WATER CONDITIONIAL HEALTH FLORENCE MARSTER CARR AUGUST COLLUM WATER CONDITIONIAL HEALTH FLORENCE MARSTER CARR AUGUST COLLUM WATER CONDITIONIAL HEALTH FLORENCE MARSTER CARR AUGUST COLLUM WATER CONDITIONIAL HEALTH FLORENCE MARSTER CARR AUGUST COLLUM WATER CONDITIONIAL HEALTH FLORENCE MARSTER CARR AUGUST CONTROL CONDITIONIAL HEALTH FLORENCE MARSTER CARR AUGUST CONTROL LIBOR CHARLES STORE & REMAY. COLLEMONERS TO COLLUM WATER CONTROL LIBOR CHARLES TO COLLUM WATER CONTROL					
RTY LUFMAN RIV W SULLIVAN Slaff Augmentation RIV W SULLIVAN Saseload Contract Labor SON JAMES LIGHTING & SUPPLY LLC Other Contracts Oth					
RVIN P MURRAY RV SULLIVAN Son JAMES LIGHTING & SUPPLY LLC Other Contracts STER MACHINE WORKS I Other Contracts					
STY W SULLIVAN Saseload Contract Labor Strick MacHine Works Other Contracts Strick MacHine Works Other Contracts Other Contr					
SON JAMES LIGHTING & SUPPLY LLC Other Contracts THESON TRI-GAS Other Contracts Other Co					
STER MACHINE WORKS I THESON TRI-10AS TRIX OCCUPATIONAL HEALTH INC Other Contracts Other Contracts Other Contracts Other Contracts Other Contracts Other Contracts Other Contracts Other Contracts Other Contracts Other Contracts Standard Contract Labor Sason Assoc. Turnkey Service Contract Labor Other Contracts Turnkey Service Contract Labor Other Contracts Turnkey Service Contract Labor Other Contracts Other Contracts Other Contracts Other Contract Labor Other Contracts Other Contracts Other Contracts Other Contract Other Contracts Other Contract Other Cont					
THESON TRI-GAS Other Contracts THEWS GATEWAY PROJECT LLC Other Contracts THEWS GATEWAY PROJECT LLC Other Contracts TIMEWS GATEWAY PROJECT LLC Other Contracts TIMEWS SAVING ASSOC. COLLUM WATER CONDITIONING INC CONNELL GOLF LLC OTHER CONNELL GOLF LLC OTHER CONTRACTS PA GRATH RENTCORP GRATH RENTCORP GRATH RENTCORP GRATH RENTCORP GRATH RENTCORP TURKEY Service Contract Labor Other Contracts Other Contracts Turkey Service Contract Labor Turkey Service Contract Labor Turkey Service Contract Labor Other Contracts Other Contracts Turkey Service Contract Labor Other Contracts Turkey Service Contract Labor Other Contracts Turkey Service Contract Labor Other Contracts Turkey Service Contract Labor Other Contracts Turkey Service Contract Labor Other Contracts Turkey Service Contract Labor Other Contracts Turkey Service Contract Labor Other Contracts Turkey Service Contract Labor Other Contracts Turkey Service Contract Labor Other Contracts Turkey Service Contract Labor Other Contracts Other Cont		•			
TRIK OCCUPATIONAL HEALTH INC		1 1 1 1 1 1 1 1 1 1 1 1 1 1 1 1 1 1 1 1			
14,756 SON ASSOC Turnkey Service Contract Labor 3,825 COLLUM WATER CONDITIONING INC Baseload Contract Labor 3,825 CONNELL GOLF LLC Other Contracts 7,737 CONNELL GOLF LLC Other Contracts 7,737 CONNELL GOLF LLC Other Contracts 7,737 CONNELL GOLF LLC Other Contracts 7,737 CONNELL GOLF LLC Other Contracts 7,737 CONNELL GOLF LLC Other Contract Labor 7,700 GRATH RENTCORP Turnkey Service Contract Labor 4,722 GIRL ASSOCIATION AL HEALTH FLORENCE 6,844 LEAN CONTRACTING COMPANY Baseload Contract Labor 0,844 LEAN CONTRACTING COMPANY Baseload Contract Labor 0,844 LEAN CONTRACTING COMPANY Baseload Contract Labor 0,844 LEAN CONTRACTING COMPANY 0,844 LEAN CONTRACTORS 0,844 LEAN CONTRACTORS 0,844 CONTRACTORS 0,844 CONTRACTORS 0,844 CONTRACTORS 0,844 CONTRACTORS 0,844 CONTRACTORS 0,844 CONTRACTORS 0,844 COLENBURG CO REV COL 0,844 COLENBURG COLENBURG COLENBURG REV COLENBURG REV COLENBURG REV COLENBURG REV COLENBURG REV COLENBURG REV COLENBURG REV COLENBURG REV COLENBURG REV COLENBURG REV COLENBURG REV COLENBURG REV COLENBURG REV C					
SASON ASSOC. Turnkey Service Contract Labor 3.322					
COLLUM MATER CONDITIONING INC CONNELL GOLF LLC OTHER CONNELL GOLF LLC OTHER CONNELL GOLF LLC OTHER CONNELL GOLF LLC OTHER CONNELL GOLF LLC OTHER CONTEXTES PA GILL ASSOCIATES PA GILL ASSOCIATES PA GILL ASSOCIATION BISSETTE PA UNIT OTHER CONTEXT STATE AND CONTEXT ST					1
CONNELL GOLF LLC					
19.00					1
GILL ASSOCIATES PA GIRTH RENTOORP GI					
GRATH RENTCORP GUIRE WOOD & BISSETTE PA LEAN CONTRACTING COMPANY LEAN CONTRACTING COMPANY LEAN CONTRACTING COMPANY Baseload Contract Labor Company Baseload Contract Labor Company Baseload Contract Labor Company Baseload Contract Labor MASTER-CARR MASTER-CARR MASTER-CARR MASTER-CARR Baseload Contract Labor MASTER-CARR Baseload Contract Labor MASTER-CARR Baseload Contract Labor MASTER-CARR Baseload Contract Labor MASTER-CARR Baseload Contract Labor MASTER-CARR Baseload Contract Labor MASTER-CARR MASTER-CARR Baseload Contract Labor MASTER-CARR MASTER-CARR MASTER-CARR Baseload Contract Labor MASTER-CARR MASTER-CARR MASTER-CARR MASTER-CARR Baseload Contract Labor More Contract Labor More Contract Contract Cabor More Contr					
Column C					
LEAN CONTRACTING COMPANY					4,72
LEOD OCCUPATIONAL HEALTH FLORENCE Other Contracts MasTERCARR Baseload Contract Labor 1,08					
MASTER-CARR Baseload Contract Labor 1,08	LEAN CONTRACTING COMPANY				17,49
Second Contract Labor Seco		Other Contracts			610
SAUGHTON-MCKAY ELECTRIC CO Baseload Contract Labor 5,55	MASTER-CARR	Baseload Contract Labor			1,08
ASUREMENTS INTERNATIONAL (CHANICAL CONTRACTORS CHTELL INC CKLENBURG CO REV COL CKLENBURG COUNTY Other Contracts Other Contract Labor Other Contracts Other Contract Labor	NAUGHTON-MCKAY ELECTRIC CO	Baseload Contract Labor			5,55
ASUREMENTS INTERNATIONAL (CHANICAL CONTRACTORS CHANICAL CONTRACTORS CHELL INC CHANICAL CONTRACTORS CHELL INC CONTRACTORS Other Contracts CONTRACTORS Other Contracts Other Contract Labor Other Contract Labor Other Contract Labor Other Contract Labor Other Contract Labor Other Contract Labor Other Contract Labor Other Contract Labor Other Contract Labor Other Contract Labor Other Contracts Other Contract Labor Other Contract Labor Other Contract Labor Other Contracts Other Contract Other Contr	NEELYS STORE & RENTA	Rent			5,36
CHANICAL CONTRACTORS	ASUREMENTS INTERNATIONAL	Turnkey Service Contract Labor			
CHTELL INC CKLENBURG CO REV COL CKLENBURG COUNTY Other Contracts Other Contract Labor Other Contract Labor Other Contract Labor Other Contract Labor Other Contract Labor Other Contract Labor Other Contract Labor Other Contract Labor Other Contract Labor Other Contract Labor Other Contract Labor Other Contract Labor Other Contract Labor Other Contract Labor Other Contract Labor Other Contract Labor Other Contract Labor Other Contract Labor Other Contracts Other Contract Labor Other Contracts Other Contract Labor Other Contracts Other Contract Labor Other Contracts Other Contract Labor Other Contracts Other Contracts Other Contracts Other Contract Other Contract Labor Other Contract Labor Other Contracts Other Contract Other Contract Labor Other Contracts Other Contract Other Con	CHANICAL CONTRACTORS	Other Contracts			
CKLENBURG CO REV COL COLLEMBURG COUNTY COLLEMBURG COUNTY COLLEMBURG COUNTY COLLEMSONEYE CCFS D CLEMSONEYE CCFS Other Contracts D CLEMSONEYE CCFS Other Contracts D CLEMSONEYE CCFS Other Contracts D CHEATTH SERVICES PA Other Contracts D CHEATTH SERVICES PA Other Contracts D CHEATTH SERVICES PA Other Contracts D CHEATTH SERVICES PA Other Contracts D CHEATTH SERVICES PA Other Contracts D CHEATTH SERVICES PA Other Contracts D CHEATTH SERVICES PA Other Contracts D CHEATTH SERVICES PA Other Contracts D CHEATTH SERVICES PA Other Contracts Other Contracts Other Contracts Other Contracts Other Contracts Other Contracts Other Contracts Other Contracts Other Contracts Other Contracts Other Contracts Other Contracts Other Contracts Other Contracts Other Contracts Other Contract Labor Turnkey Service Contract Labor Turnkey Service Contract Labor Turnkey Service Contract Labor Turnkey Service Contract Labor Staff Augmentation Staff Augmentation Staff Augmentation Staff Augmentation Staff Augmentation Staff Augmentation Staff Augmentation Staff Augmentation Staff Augmentation Staff Augmentation Other Contracts Other Contract Labor Turnkey Service Contract Labor Turnkey Service Contract Labor Turnkey Service Contract Labor Turnkey Service Contract Labor Turnkey Service Contract Labor Turnkey Service Contract Labor Turnkey Service Contract Labor Turnkey Service Contract	CHTELL INC	Contract/Outside Services NLBR			
CKLENBURG COUNTY Other Contracts 7,85 D CENTRAL HEALTH RESOURCES Other Contracts 2,83 D CLEMSONEYE CCFS Other Contracts 79 DAC HEALTH SERVICES PA Other Contracts 2,05 DAF OWER INC Baseload Contract Labor 64 DSTAT OF GOLDSBORD INC Other Contracts 1,40 DENAN PA Other Contracts 8,94 TO NE INSTRUMENTS IN Other Contracts 8,94 TAL GOODS MANUFACTURING COMPANY Turnkey Service Contract Labor 11,02 TRO OUTOTEC USA INC Turnkey Service Contract Labor 17,33 THER. TOLDEO INTERNATIONAL INC Turnkey Service Contract Labor 17,33 THELE AUDIO COLLINS Staff Augmentation 99 CHAEL LUDAK Staff Augmentation 3,19 CHAEL WILLIAMS Baseload Contract Labor 2,10 CHAEL WILLIAMS Baseload Contract Labor 1,15 CHAEL WILLIAMS Baseload Contract Labor 1,16 CHAEL WILLIAMS Baseload Contract Labor 1,16 CHAEL WILLIAMS Baseload Contract Labor	CKLENBURG CO REV COL	Other Contracts			
D CENTRAL HEALTH RESOURCES Other Contracts 2,830 D CLEMSONEYE CCFS Other Contracts 79 DAC HEALTH SERVICES PA Other Contracts 2,055 DIA POWER INC Baseload Contract Labor 64 DSTAT OF GOLDSBORD INC Other Contracts 1,40 DENAN PA Other Contracts 6,04 TONE INSTRUMENTS IN Other Contracts 8,89 TAL GOODS MANUFACTURING COMPANY Turnkey Service Contract Labor 11,02 TARLIAN ASSOCIATION FOR THE BLIND Other Contracts 11,02 TROLINA ASSOCIATION FOR THE BLIND Other Contracts 11,02 THEAL SUTTON Turnkey Service Contract Labor 17,33 THAEL DAVID COLLINS Staff Augmentation 9,91 SHAEL ALLEN SUTTON Staff Augmentation 9,91 SHAEL HUDAK Staff Augmentation 2,31 SHAEL WILLIAMS Baseload Contract Labor 1,35 CROBLIT CORPORATION Other Contracts 2,20 AMERICAS ASTETY SOLUTIONS LLC Baseload Contract Labor 1,16 DAALANTIC CRANE AND EQUIPMENT CO <t< td=""><td></td><td></td><td></td><td></td><td></td></t<>					
D CLEMSONEYE CCFS Other Contracts DAC HEALTH SERVICES PA Other Contracts DIA POWER INC Baseload Contract Labor Other Contracts (A) Other Contracts Other Contracts (Baseload Contract Labor Other Contracts (Baseload Contract Labor Other Contracts (Baseload Contract Labor Other Contracts (Baseload Contract Labor Other Contracts (Baseload Contract Labor Other Contracts (Baseload Contract Labor Other Contracts (Baseload Contract Labor Other Contracts (Baseload Contract Labor TACLINA ASSOCIATION FOR THE BLIND Other Contracts (Baseload Contract Labor Turnkey Service Contract Labor Turnkey Service Contract Labor Turnkey Service Contract Labor Turnkey Service Contract Labor Turnkey Service Contract Labor Turnkey Service Contract Labor Turnkey Service Contract Labor Turnkey Service Contract Labor Turnkey Service Contract Labor Turnkey Service Contract Labor Staff Augmentation Staff Au					
DAC HEALTH SERVICES PA Other Contracts 2,05 DIA POWER INC Baseload Contract Labor 64 DSTAT OF GOLDSBORO INC Other Contracts 1,400 ENAN PA Other Contracts 9,89 TAU GOODS MANUFACTURING COMPANY Turnkey Service Contract Labor 11,02 TROLINA ASSOCIATION FOR THE BLIND Other Contracts 11,02 TSO OUTOTEC USA INC Turnkey Service Contract Labor 17,33 TILER-TOLEDO INTERNATIONAL INC Turnkey Service Contract Labor 20,13 THAEL BUSTTON Staff Augmentation 99 CHAEL HUDAK Staff Augmentation 3,190 CHAEL HUDAK Staff Augmentation 2,31 CHAEL HUDAK Staff Augmentation 1,35 CHAEL HUDAK Staff Augmentation 1,35 CHAEL HUDAK Staff Augmentation 2,31 CHAEL HUDAK Staff Augmentation 2,31 CHAEL HUDAK Staff Augmentation 2,31 CHAEL HUDAK Staff Augmentation 2,31 CHAEL MUDAK Staff Augmentation 2,32					
DIA POWER INC					
DSTAT OF GOLDSBORO INC		I			
ENAN PA					1
TONE INSTRUMENTS IN					
TAL GOODS MANUFACTURING COMPANY TURKEY Service Contract Labor Other Contracts 11,02 TSO OUTOTEC USA INC TURKEY Service Contract Labor TSO OUTOTEC USA INC TURKEY Service Contract Labor TURKEY Service Contract Labor TURKEY Service Contract Labor Staff Augmentation Staff Augmentati					
TROLINA ASSOCIATION FOR THE BLIND					
Turnkey Service Contract Labor					
TTLER-TOLEDO INTERNATIONAL INC Turnkey Service Contract Labor Staff Augmentation Staff A					
CHAEL ALLEN SUTTON CHAEL DAVID COLLINS Staff Augmentation Staff		1 -			
CHAEL DAVID COLLINS CHAEL HUDAK CHAEL HUDAK CHAEL WILLIAMS CHAEL WILLIAMS CHAEL WILLIAMS CHAEL WILLIAMS CHAEL WILLIAMS CHAEL WILLIAMS CHAEL WILLIAMS CHAEL WILLIAMS CHAEL WILLIAMS CHAEL WILLIAMS CHAEL WILLIAMS CHAEL WILLIAMS CHAEL CHAPPORATION CHAPTOR CONTROL CHAPPORATION CHAPTOR CHAPPORATION CHAPTOR CHAPPORATION CHAPTOR CHAPPORATION CHAPTOR CHAPTOR CHAPPORATION CHAPTOR CH					
CHAEL HUDAK CHAEL WILLIAMS CHAEL WIL					
CHAEL WILLIAMS ROBILT CORPORATION Other Contracts Other Contracts D-ATLANTIC CRANE AND EQUIPMENT CO Other Contracts LIPORE AMERICAS ITURKEY Service Contract Labor Other Contracts ITURKEY Service Contract Labor Other Contracts ITURKEY Service Contract Labor Other Contracts ITURKEY Service Contract Labor Other Contracts ITURKEY Service Contract Labor Other Contracts ITURKEY Service Contract Labor Other Contracts Other Contracts ITURKEY Service Contract Labor Other Contracts Other Contracts ITURKEY Service Contract Labor Other Contracts Other Contracts ITURKEY Service Contract Labor Other Contracts ITURKEY Service Contract Labor Other Contracts ITURKEY Service Contract Labor ITURKEY SERVICE CONTRACT LABOR ITURKEY SERVICE CONTRACT LABOR ITURKEY SERVICE CONTRACT LABOR ITURKEY SERVICE CONTRACT LABOR ITURKEY SERVICE CONTRACT LABOR ITURKEY SERVICE CONTRA					
CROBILT CORPORATION Other Contracts DAMERICA SAFETY SOLUTIONS LLC DAMERICA SAFETY SOLUTIONS LLC D-ATLANTIC CRANE AND EQUIPMENT CO LIPORE AMERICAS ULPORE AMERICAS VERROS SEVICE Contract Labor VERROS SEVICE CONTRACT LABOR VERROS SEVICE CONTRACT LABOR VERROS SEVICE CONTRACT LABOR VERROS SEVICE CONTRACT LABOR VERROS SEVICE CONTRACT LABOR VERROS SEVICE CONTRACT LABOR VERROS SEVICE CONTRACT LABOR VERROS SEVICE CONTRACT LABOR VERROS SEVICE CONTRACT LABOR VERROS SEVICE CONTRACT LABOR VERROS SEVICE SEVICE SEVICE SEVICE SEVICE CONTRACT LABOR VERROS SEVICE SEVICE SEVICE SEVICE SEVICE SEVICE CONTRACT LABOR VERROS SEVICE SEVICE SEVICE SEVICE SEVICE SEVICE CONTRACT LABOR VERROS SEVICE SEVICE SEVICE SEVICE SEVICE SEVICE CONTRACT LABOR VERROS SEVICE SEVICE SEVICE SEVICE SEVICE SEVICE CONTRACT LABOR VERROS SEVICE SEVICE SEVICE SEVICE SEVICE SEVICE CONTRACT LABOR VERROS SEVICE SEVICE SEVICE SEVICE SEVICE SEVICE CONTRACT LABOR VERROS SEVICE SEVICE SEVICE SEVICE SEVICE SEVICE CONTRACT LABOR VERROS SEVICE SEVICE SEVICE SEVICE SEVICE SEVICE CONTRACT LABOR VERROS SEVICE SEVICE SEVICE SEVICE SEVICE SEVICE CONTRACT LABOR VERROS SEVICE S					
DAMERICA SAFETY SOLUTIONS LLC D-ATLANTIC CRANE AND EQUIPMENT CO Other Contracts LIPORE AMERICAS LIPORE AMERICAS REARC SYSTEMS AMERICA LLC RION TECHNOLOGIES (C RION TECHNOLOGIES (C RION TECHNOLOGIES -CONAX NUCLEAR INC TUrnkey Service Contract Labor TUrnkey Service Contract Labor Other Contracts COTHER CONTRACTS COTHER CONTRACTS COTHER CONTRACTS COTHER CONTRACTS COTHER CONTRACTS COTHER CONTRACTS COTHER CONTRACTS COTHER CONTRACTS COTHER CONTRACTS COTHER CONTRACTS COTHER CONTRACTS COTHER CONTRACTS COTHER CONTRACTS COTHER CONTRACTS COTHER CONTRACTS COTHER CONTRACTS COTHER CONTRACT LABOR COTHE					
D-ATLANTIC CRANE AND EQUIPMENT CO LIPORE AMERICAS LIPORE AMERICAS LIPORE AMERICAS Turnkey Service Contract Labor Baseload Contract Labor CONTRECHNOLOGIES (C RION TECHNOLOGIES-CONAX NUCLEAR INC Turnkey Service Contract Labor CSUBISHI ELECTRIC POWER PRODUCTS INC CSUBISHI ELECTRICS CSUBISHI ELECTRIC ELABOR CSUBISHI ELECTRIC ELABOR CSUBISHI ELECTRIC ELABOR CSUBISHI ELECTRIC ELABOR CSUBISHI ELECTRIC ELABOR CSUBISHI ELECTRIC ELABOR CONTRACT LABOR CSUBISHI ELECTRIC ELABOR CONTRACT LABOR CSUBISHI ELECTRIC ELABOR CONTRACT LABOR CSUBISHI ELECTRIC ELABOR CSUBISHI ELECTRIC				1	
LIPORE AMERICAS IEARC SYSTEMS AMERICA LLC Baseload Contract Labor Other Contracts CION TECHNOLOGIES (C SUBISHI ELECTRIC POWER PRODUCTS INC SUBISHI ELECTRICS Bille MINI INC Baseload Contract Labor Other Contracts Other Contracts Other Contracts Discussion of the Contract Labor Turnkey Service Contract Lab					
Baseload Contract Labor		1			•
RION TECHNOLOGIES (C Other Contracts 16,19 RION TECHNOLOGIES-CONAX NUCLEAR INC Turnkey Service Contract Labor 25,91 SUBISHI ELECTRIC POWER PRODUCTS INC Other Contracts 25,91 SUBISHI ELECTRICS Other Contracts 25,91 BILE MINI INC Baseload Contract Labor 36,77 BILE SERVICES INC Turnkey Service Contract Labor 7,70 HR TEST AND MEASUREMENT LLC Turnkey Service Contract Labor 8,20 NGODB INC Staff Augmentation 2,17 OSE HOLDING COMPANY INC Turnkey Service Contract Labor 1,00 REDIRECT INC Turnkey Service Contract Labor 24,38 REHOUSE INSTRUMENT COMPANY Turnkey Service Contract Labor 15,72 RETECH Other Contracts 2,70 TOR RACING NETWORK LLC Turnkey Service Contract Labor 44,44 TOR RACING NETWORK LLC Turnkey Service Contract Labor 39,47					
RION TECHNOLOGIES-CONAX NUCLEAR INC TURKEY Service Contract Labor Other Contracts Other Contracts Other Contracts Other Contracts Other Contracts Other Contracts Other Contracts 16,19 25,91 25,91 25,91 36,77 36,77 36,77 37 37 38,77 38 38,77 38 38,77 38 38,77 38 38,77 38 38,77 38 38,77 38 38,77 38 38,77 38 38,77 38 38 38,77 38 38 38,77 38 38 38 38 38 38 38 38 38 38 38 38 38					
SUBISHI ELECTRIC POWER PRODUCTS INC Other Contracts 25,91					
SUBISHI ELECTRICS					
BILE MINI INC Baseload Contract Labor 36,77:					25,91
BILE SERVICES INC				1	
HR TEST AND MEASUREMENT LLC				[
Staff Augmentation 2,170					1
Turnkey Service Contract Labor 1,000	HR TEST AND MEASUREMENT LLC				8,206
REDIRECT INC Turnkey Service Contract Labor 24,38 REHOUSE INSTRUMENT COMPANY Turnkey Service Contract Labor 15,72 RETECH Other Contracts 4,23 SES H CONE MEMORIAL HOSPITAL Other Contracts 2,70 TOR RACING NETWORK LLC Turnkey Service Contract Labor 44,44 TOROLA SOLUTIONS INC Other Contracts 39,47					2,179
REDIRECT INC Turnkey Service Contract Labor 24,381 15,722				1	1,000
REHOUSE INSTRUMENT COMPANY RETECH Other Contracts SES H CONE MEMORIAL HOSPITAL Other Contracts Other Contracts Other Contracts Other Contracts Other Contracts Turnkey Service Contract Labor Turnkey Service Contract Labor Other Contracts Other Contracts Other Contracts 39,479	REDIRECT INC			ĺ	
RETECH Other Contracts 4,23 SES H CONE MEMORIAL HOSPITAL Other Contracts 2,700 TOR RACING NETWORK LLC Turnkey Service Contract Labor Other Contracts 39,470 TOROLA SOLUTIONS INC Other Contracts 39,470	REHOUSE INSTRUMENT COMPANY				
SES H CONE MEMORIAL HOSPITAL Other Contracts 2,700 TOR RACING NETWORK LLC Turnkey Service Contract Labor Other Contracts 39,470	RETECH				
TOR RACING NETWORK LLC Turnkey Service Contract Labor Other Contracts Other Contracts 39,479	SES H CONE MEMORIAL HOSPITAL	Other Contracts			
TOROLA SOLUTIONS INC Other Contracts 39,476	TOR RACING NETWORK LLC	Turnkey Service Contract Labor		ĺ	
	OTOROLA SOLUTIONS INC				39,479
	DTOROLA SOLUTIONS ONL	Other Contracts			
					[
				1	l
ı ı ı ı ı ı ı ı ı ı ı ı ı ı ı ı ı ı ı					

Name .	Description of Services and Project	Basis of	Account Charged	Aggregate Payment
(a) (Note 1)	or Case (b)	Charge (c)		(d)
IPM FOOD EQUIPMENT GROUP INC	Other Contracts	(0)	· · · · · · · · · · · · · · · · · · ·	9,800.00
MPW INDUSTRIAL WATER SERVICES INC	Baseload Contract Labor			18,989.87
MR CONCRETE OF THE FOOTHILLS	Baseload Contract Labor			15,800.00
ASI-VIKING GAGE LLC	Turnkey Service Contract Labor			3,870.77
MULTI DISTRIBUTING LLC	Turnkey Service Contract Labor			38,600.00
MURRAY & TRETTEL INC MWP CONTRACTORS LLC	Contract/Outside Services NLBR Turnkey Service Contract Labor			8,000.00
MYLDR COM	Turnkey Service Contract Labor			27,483.06 4,890.20
IAATBATT INTERNATIONAL	Other Contracts			7,500.00
IALCO	Turnkey Service Contract Labor			18,000.00
IANTAHALA TALC & LIMESTONE	Baseload Contract Labor			2,012.20
IANTAHALA TALC LIMESTO	Other Contracts			18,597.37
IATIONAL COMPLIANCE MANAGEMENT SERVICE	Other Contracts			12,500.00
IATIONAL CONTAINER GRO	Other Contracts			4,475.00
IATIONAL DATA GRAPHICS CORP IATIONAL ENERGY & UTILITY AFFORDABILITY	Baseload Contract Labor Other Contracts			2,837.69
IATIONAL GYPSUM SERVICES COMPANY	Other Contracts			16,000.00 1,665.00
IATIONAL TRENCH SAFETY	Rent			1,106.19
IATL BOARD OF B & PV I	Other Contracts			2,239.14
ATURES WAY LANDSCAPE OF GREENSBORO	Turnkey Service Contract Labor			900.00
IAVEX GLOBAL INC	Other Contracts			6,473.75
IC BOARD OF EXAMINERS	Other Contracts			4,989.1
IC DEPARTMENT OF LABOR	Baseload Contract Labor			35,400.00
IC DEQ HAZARDOUS WASTE	Turnkey Service Contract Labor			2,625.00
IC DEQ STORMWATER IC DOL BOILER	Other Contracts Other Contracts			739.08
ICC SERVICES LIMITED	Other Contracts			4,268.00 1,446.94
ICDA&CS-MTN TRAINING	Other Contracts			5,250.00
ICHHS	Other Contracts			5,927.90
ICHLDGS NEWS-ADV	Other Contracts			1,483.40
IEI	Turnkey Service Contract Labor			26,967.00
IESTLE WATERS NORTH AMERICA	Contract/Outside Services NLBR			9,379.67
IEW GREEN LEGACY SERVICES INC	Peak/Unplanned Contract Labor			4,000.00
IEWPARK MATS & INTEGRATED SERVICES LLC IEWSPAPER SERVICES 1	Baseload Contract Labor Other Contracts			12,840.75
IEWTON MACHINE CO INC	Baseload Contract Labor			5,547.78
IEXT LEVEL PIPE LINING INC	Other Contracts			6,750.00 27,310.00
IEXT SPORTS & ENTERTAINMENT LLC	Other Contracts			10,947.09
IICKELSTON INDUSTRIES INC	Baseload Contract Labor .			2,350.00
IISC UBP LLC	Other Contracts			13,503.31
IIXON POWER SERVICES LLC	Turnkey Service Contract Labor			9,777.61
IOR NORTHERN TOOL	Turnkey Service Contract Labor			2,426.99
IORFOLK SOUTHERN RAILWAY COMPANY IORTH CAROLINA DEPARTMENT OF COMMERCE	Other Contracts Baseload Contract Labor			48,114.99
IORTH CAROLINA DEPARTMENT OF COMMERCE	Other Contracts			7,277.80
IORTH CAROLINA RESTAURANT AND LODGING	Other Contracts			3,700.00 14,230.33
IORTH INDUSTRIAL MACHI	Other Contracts			2,750.00
IORTHERN TOOL EQUIP-SC	Baseload Contract Labor		}	984.37
ORTHPOINTE LEASING LLC	Rent]	1,501.52
ORTHSTATE UTILITY LOCATING INC	Turnkey Service Contract Labor			31,970.40
IOVA ANALYTICAL SYSTEMS INC	Baseload Contract Labor		1	2,535.50
IOVA OFFICE STRATEGIES INC ITS LABS LLC	Baseload Contract Labor		}	31,992.89
IUAIRE INC	Turnkey Service Contract Labor Other Contracts			8,708.00 800.00
IUANCE COMMUNICATIONS INC	Other Contracts Other Contracts			10,359.30
IUCON INTERNATIONAL INC	Turnkey Service Contract Labor			6,209.3
IUTRIEN AG SOLUTION 23	Other Contracts			831.00
ZUSA OF UPSTATE	Other Contracts			30,589.46
DBRIEN ATKINS ASSOCIATES PA	Staff Augmentation			3,250.00
CEAN CHARLOTTE LLC	Baseload Contract Labor			11,850.69
OCONEE COUNTY	Baseload Contract Labor			35,105.00
CONEE COUNTY QUARRY CONEE FENCE	Other Contracts Other Contracts			1,465.30
CONEE JOINT REGIONAL SEWER AUTHORITY	Other Contracts			10,500.00 19,244.27
DELL OIL CO INC	Baseload Contract Labor			17,585.2
DERLIKON METCO US INC .	Baseload Contract Labor			33,662.13
DLAV & CO INC	Contract/Outside Services NLBR		1	1,200.00
DLD NORTH STATE MAGAZINES LLC	Other Contracts			8,587.50
DLDCASTLE INFRASTRUCTURE INC	Baseload Contract Labor		1	1,065.7
DLIVE HILL WELDING & FABRICATION INC OM LIGHTING INC	Turnkey Service Contract Labor			35,660.00
ONE CALL PLUMBING INC	Other Contracts Baseload Contract Labor			4,600.00 2,225.00
	Sassing Colling Labor			2,225.00

Name	Description of Services and Project	Basis of	Account Charged	Aggregate Payme
(a) (Note 1)	or Case (b)	Charge (c)		d)
PC GASTON COLLEGE T&F	Other Contracts	(6)	· · · ·	31,679
PTO-CAL	Turnkey Service Contract Labor			2,450
RR PROTECTION SYSTEMS	Turnkey Service Contract Labor			1,203
SPINSIGHT INTERNATIONAL INC	Turnkey Service Contract Labor			4,756
KBLUE CORPORATION KFORD INSTRUMENTS AMERICA INC	Turnkey Service Contract Labor			37,301
AC LIGHTING INC	Turnkey Service Contract Labor Other Contracts			26,901
CE ANALYTICAL	Other Contracts			48,935 1,980
ACER SERVICE CENTER	Contract/Outside Services NLBR			649
LMERS LLC	Turnkey Service Contract Labor			2,804
LMETTO AIR & WATER BALANCE LLC	Turnkey Service Contract Labor			2,97
LMETTO ROCK SERVICES INC	Turnkey Service Contract Labor			21,59
NNIER CORPORATION	Turnkey Service Contract Labor			2,00
ARKSIDE PROPERTIES LLC	Other Contracts			7,37
ARTY REFLECTIONS INC	Other Contracts			7,81
RTY TIME RENTALS INC	Other Contracts			7,00
TEWOOD HOLDINGS LLC	Other Contracts			11,32
TRICIA BRUCE DAVIS	Baseload Contract Labor			_ 99
TRIOT CONCRETE CUTTING	Turnkey Service Contract Labor			7,13
YNTER SECURITY CONSULTING GROUP INC YPAL ROBUSTDATAC	Baseload Contract Labor			3,94
CB PIEZOTRONICS INC	Turnkey Service Contract Labor Turnkey Service Contract Labor			2,16
DA LEASING INC	Baseload Contract Labor			8,17
BLOWERS INC	Turnkey Service Contract Labor			1,71 33,60
MA CORP	Turnkey Service Contract Labor			33,60
MA CORPORATION	Other Contracts			3,88
AK LEASING LLC	Turnkey Service Contract Labor			6,74
AK PLUMBING OF HICKORY LLC	Other Contracts			3,68
ELER ENVIRONMENTAL	Turnkey Service Contract Labor			2,60
NN TOOL SALES & SERVICE INC	Turnkey Service Contract Labor			10,62
RFORMANCE CONTRACTIN	Other Contracts			5,20
RFORMANCE FIRE PROTECTION LLC	Other Contracts			8,04
RKINELMER US LLC	Other Contracts			7,97
TER D ALMIRALL	Other Contracts			28,98
IC CORPORATION OF NORTH AMERICA	Other Contracts			15,20
CKENS COUNTY	Staff Augmentation			12,85
CKENS COUNTY SHERIFFS OFFICE EDMONT DISPOSAL INC	Baseload Contract Labor Other Contracts			4,02
EDMONT PHYSICIAN NETWORK LLC	Other Contracts			5,18
EDMONT PIPE CONSTRUCTION INC	Other Contracts			4,53 7,18
NK PORTABLES LLC	Baseload Contract Labor			1,47
TNEY BOWES GLOBAL FINANCIAL SVC LLC	Rent			5,27
AYRACE INC	Turnkey Service Contract Labor			7,41
UFF MUD VENTURES INC	Turnkey Service Contract Labor			20,08
UMBING & AIR EXPERTS	Other Contracts			85
UMBING AND AIR EXPERTS LLC	Baseload Contract Labor			11,39
DINT SECURITY INC	Baseload Contract Labor			30,76
DLARIS LABORATORIES	Other Contracts			1,94
OND & COMPANY	Baseload Contract Labor			8,10
ORDIS LLC	Turnkey Service Contract Labor			11,78
ORTER AND CRESS BUILDERS LLC	Turnkey Service Contract Labor			8,98
ORTER SCALES OST GLOVER RESISTORS INC	Other Contracts			68
OTOMAC ECONOMICS LTD	Turnkey Service Contract Labor Contract/Outside Services NLBR			21,14
OWER COSTS INC	Contract/Outside Services NLBR			41,11 29,70
OWER COSTS INC	Baseload Contract Labor			5,25
WER GENERATION CONSULTANTS INC	Baseload Contract Labor			25,67
WER PRODUCTS AND SOLUTIONS LLC	Turnkey Service Contract Labor			3,60
OWER SYSTEMS MFG LLC	Baseload Contract Labor			32,51
WER VISION INC	Contract/Outside Services NLBR			33,78
OWERCOMM SOLUTIONS LLC	Turnkey Service Contract Labor			1,90
AXAIR DISTRIBUTION INC	Other Contracts			10,53
AYOSHA 3 LLC	Other Contracts			22,30
RECISELY SOFTWARE INCORPORATED	Other Contracts			1,33
ECISION ELECTRONIC	Other Contracts			4,80
RECISION MACHINE PRODUCTS INC	Peak/Unplanned Contract Labor			9,02
REFERRED METAL TECHNOLOGIES INC REFERRED PRIMARY CARE PLLC	Turnkey Service Contract Labor			36,51
REMIER INDOOR COMFORT SYSTEMS LLC	Other Contracts Other Contracts			3,16
REMIER TRAILERS LEASI	Rent			96
RESTON WILSON	Turnkey Service Contract Labor			5,21 1,00
RICE POWER EQUIPMENT	Rent			61
				1

Name	Description of Services and Project	Basis of	Account Charged	Aggregate Payment
(a) (Note 1)	or Case	Charge		
ROCORE TECHNOLOGIES INC	(b) Other Contracts	(c)	((d) 6,500.01
ROGRESSIVE LLC	Turnkey Service Contract Labor			31,412.53
ROJECT HOSTS INC	Baseload Contract Labor			22,959.52
ROJECTLINK LLC	Turnkey Service Contract Labor			8,400.00
ROLEC-GE WAUKESHA INC	Baseload Contract Labor			10,600.00
ROMED HEALTHCARE PLLC	Other Contracts			2,620.00
ROTECH FIRE INC ROTECTIVE RESOURCES INC	Baseload Contract Labor Other Contracts			19,590.00
RO-VIGIL INC	Baseload Contract Labor			1,084.60 11,645.55
SI CONTROL SOLUTIONS LLC	Other Contracts			8,650.00
TK ENTERPRISES LLC	Turnkey Service Contract Labor			2,710.12
WC HOLDINGS NO 21 LLC	Other Contracts			42,101.14
DI QUEST DIAGNOSTICS	Other Contracts			3,893.60
EMS INC	Other Contracts			625.00
UADIENT LEASING USA INC UALITECH SOLUTIONS INC	Other Contracts Contract/Outside Services NLBR			1,035.08 13,788.53
UALITROL COMPANY LLC	Baseload Contract Labor			1,431.81
UALITY PEST CONTROL	Other Contracts			1,854.00
UANTA TECHNOLOGY LLC	Baseload Contract Labor			34,482.00
UESTLINE DIGITAL INC	Other Contracts		ľ	26,856.89
UORUM ANALYTICS INC	Other Contracts			22,172.30
L KUNZ INC	Other Contracts		ŀ	8,800.0
&G LABORATORIES INC &S SPORTING GOODS CEN	Turnkey Service Contract Labor			48,090.0
3 CONTINUUM LLC	Baseload Contract Labor Other Contracts			731.90 11,951.00
ADECO INC	Turnkey Service Contract Labor			792.00
ADIAN RESEARCH INC	Turnkey Service Contract Labor			13,026.52
ADWELL INTERNATIONAL INC	Turnkey Service Contract Labor			12,855.00
ADWELL INTERNATIONAL LLC	Turnkey Service Contract Labor			10,349.07
AIN FOR RENT AINER MCGEE	Turnkey Service Contract Labor			14,996.72
AINY DAY HOLDING CORPORATION	Other Contracts Other Contracts			11,000.00
ALEIGH WINELECTRIC CO	Other Contracts Other Contracts			8,863.94 5,766.00
AMCO MANUFACTURING COMPANY	Turnkey Service Contract Labor			12,118.57
AME INVESTMENTS INC	Turnkey Service Contract Labor			27,781.71
ANDALL ENTERPRISES INC	Baseload Contract Labor			27,284.00
ANDOLPH DAVIS BROOME	Turnkey Service Contract Labor			15,268.76
ANDY COBB GRADING APID SIGNS LLC	Turnkey Service Contract Labor			11,751.00
APTOR REALTY INVESTMENTS 6 LLC	Baseload Contract Labor Other Contracts		İ	13,457.50
AW MATERIALS COMPANY	Baseload Contract Labor			7,065.82 3,025.45
CS SERVICES SOUTHEAST LLC	Other Contracts			850.00
DI TECHNOLOGIES INC	Contract/Outside Services NLBR			3,135.00
EADYREFRESH/WATERSERV	Other Contracts			1,547.23
EBECCA MARISELA GOMEZ	Baseload Contract Labor			1,620.00
EDBLUE LIGHTING SOLUTIONS LLC ED-D-ARC WELDERENTALS INC	Other Contracts			25,213.80
EDGUARD LLC	Turnkey Service Contract Labor Rent			31,346.65
EEL COH INC	Baseload Contract Labor			2,862.00 5,119.95
 ≣l	Tumkey Service Contract Labor			30,609.00
ELX INC	Contract/Outside Services NLBR			31,122.07
ENFROW BROTHERS INC	Baseload Contract Labor			44,586.57
ENTOKIL NORTH AMERICA INC	Baseload Contract Labor			16,674.00
EP HOLDINGS INC EPUBLIC SERVICES INC	Other Contracts			3,320.00
EPUBLIC WASTE SERVICES OF NC LLC	Turnkey Service Contract Labor Turnkey Service Contract Labor			10,252,43 944.1
ESCUE EXTRICATION DELIVERY SPECIALISTS	Baseload Contract Labor			4,550.30
ESEARCH TRIANGLE FOUNDATION OF	Other Contracts			25,010.33
ESIDENTIAL GRADING	Turnkey Service Contract Labor			10,000.00
EXNORD INDUSTRIES LLC	Other Contracts			5,969.92
EYNOLDS CONTROL SYSTEMS INC	Turnkey Service Contract Labor			18,579.00
H SYSTEMS LLC HINEHART	Turnkey Service Contract Labor Other Contracts			6,375.00
HINEHART FIRE SERVICE	Other Contracts Other Contracts			3,503.50 1,794.50
HINEHART FIRE SERVICES	Other Contracts			28,663.75
HODES GRADING	Baseload Contract Labor			29,915.00
CE LAKE WEIGHING SYSTEMS	Turnkey Service Contract Labor			3,345.00
CHARD CASEY COGDILL	Staff Augmentation			1,800.00
CHARD JOEL PROCTOR	Staff Augmentation			1,710.0
CHARD M COTTON CHARD W MCCOY	Baseload Contract Labor Turnkey Service Contract Labor			600.00 14,000.00
CK SMOAK PHOTOGRAPHY INC	Other Contracts			1,865.00
			ı	1 .,000.00

	Description of Services and Project	Basis of	1	
Name (a) (Note 1)	or Case	Charge	Account Charged	Aggregate Payments
ROBERT E. MASON & ASSO	(b) Baseload Contract Labor	(c)		d) 3,136.54
ROCKINGHAM COUNTY	Baseload Contract Labor			32,153.51
ROCKY MOUNT FAMILY MEDICAL CENTER	Other Contracts			1,108.00
ROGERS WELL AND PUMP	Other Contracts			16,163.00
ROLLING ENERGY RESOURCES	Other Contracts			3,500.00
RON WHITES AIR COMPRESSOR SALES INC IROSEMOUNT INC	Turnkey Service Contract Labor Baseload Contract Labor			8,860.60
ROSS ENGINEERING CORPORATION	Turnkey Service Contract Labor			12,169.34 3,500.00
ROSS MARKETING SOLUTIONS	Other Contracts			33,236.61
ROTORK CONTROLS INC	Other Contracts			7,225.00
ROWBOAT DOCK & DREDGE INC	Other Contracts			15,366.10
RUBEN TODD CALHOUN RUDY STARR ELECTRIC COMPANY INC	Staff Augmentation		1	4,400.00
RVP PHOTOGRAPHY LLC	Turnkey Service Contract Labor Other Contracts			3,334.79 1,400.00
S&G SMITH CORPORATION	Baseload Contract Labor			28,848.71
S&ME	Other Contracts			5,400.00
S&P GLOBAL ·	Other Contracts			20,000.00
S&R ENTERPRISES LLC OF THE CAROLINAS	Turnkey Service Contract Labor			42,700.00
S2O DESIGN AND ENGINEERING SAFE AIR SYSTEMS	Turnkey Service Contract Labor Other Contracts		1	44,000.03
SAFEARTH AMERICAS CORP	Baseload Contract Labor			6,734.70 38,600.00
SAFETY AND HEALTH COUNCIL OF NC	Staff Augmentation			4,545.00
SAFETY TEST & EQUIPMENT CO INC	Baseload Contract Labor			3,897.54
SALEM AUTOMATION	Turnkey Service Contract Labor			38,500.00
SALEM AUTOMATION INC SALES FOCUS INC	Turnkey Service Contract Labor			13,000.00
SALESFORCECOM INC	Other Contracts Turnkey Service Contract Labor]	12,450.00 2,132.32
SALISBURY POST	Other Contracts			5,846.73
SAMS CLUB #4917	Rent			823.66
SAMUEL DALE PARSONS	Other Contracts			5,436.86
SANDLAPPER CONCRETE LL	Baseload Contract Labor			2,332.00
SAP INDUSTRIES INC SBA SITES LLC	Other Contracts Turnkey Service Contract Labor			4,512.60
SC OFFICE ELEV AMUSE	Turnkey Service Contract Labor			9,500.00 1,000.00
SCHENCK USA CORPORATION	Baseload Contract Labor			5,846.48
SCHNEIDER ELECTRIC BUILDINGS	Turnkey Service Contract Labor			39,785.95
SCHNEIDER ELECTRIC USA INC	Turnkey Service Contract Labor		1	45,360.00
SCHWEITZER ENGINEERING SCHWEITZER ENGINEERING LABS INC	Baseload Contract Labor Other Contracts			6,871.38 2,150.00
SCIH ICE HOLDINGS INC	Other Contracts			607.15
SCOTT RYAN LOWDER	Staff Augmentation			8,500.00
SCOTTY ALLEN DAVES	Baseload Contract Labor		Ì	3,510.00
SE SYSTEMS INC	Other Contracts			39,490.00
SEAMON WHITESIDE & ASSOCIATES INC SECRETARIAT ECONOMISTS LLC	Staff Augmentation Other Contracts			22,225.00
SECURADYNE SYSTEMS INTERMEDIATE LLC	Baseload Contract Labor		ì	2,450.00 28,789.36
SECURADYNE SYSTEMS TEXAS LLC	Baseload Contract Labor			2,615.57
SECURITY CENTRAL	Other Contracts			1,251.30
SECURITY HOLDINGS LLC	Turnkey Service Contract Labor			3,993.97
SECURITY THRU DESIGN LLC	Turnkey Service Contract Labor		ļ	4,200.00
SEDGWICK CLAIMS MANAGEMENT SERVICES INC SELF MEDICAL GROUP	Baseload Contract Labor Other Contracts			8,500.00 1,810.00
SENECA LIGHT & WATER PLANT	Turnkey Service Contract Labor		<u> </u>	38,714.66
SENECA LIGHT AND WATER	Turnkey Service Contract Labor			27,517.00
SENSIA LLC	Turnkey Service Contract Labor			38,497.41
SENTRY ELECTRIC AND CONTROLS INC	Baseload Contract Labor			15,795.76
SERVCO EQUIPMENT & SUPPLY SEVEN OAKS SUPPLY HARDWARE DIVISION INC	Other Contracts Turnkey Service Contract Labor			1,255.00
SEXTON & PEAKE INC	Other Contracts			6,662.10 25,000.00
SFI ELECTRONICS LLC	Baseload Contract Labor			10,270.56
SGA NARMOUR WRIGHT DESIGN	Turnkey Service Contract Labor			44,000.00
SHAMROCK ENVIRONMENTAL CORPORATION	Baseload Contract Labor			24,055.47
SHERATON CHARLOTTE SHERRILL FURNITURE COMPANY	Rent Other Contracts			22,120.55
SHI INTERNATIONAL CORP	Turnkey Service Contract Labor			4,495.40 1,915.17
SHON JOHNSON	Baseload Contract Labor			1,845.00
SHORTRIDGE INSTRUMENTS INC	Turnkey Service Contract Labor			11,646.00
SHROPSHIRE ELECTRICAL SERVICES LLC SHUTTERSTOCK INC	Baseload Contract Labor			3,275.00
SIB ENERGY LLC	Other Contracts Other Contracts			1,115.18 12,822.00
SIGN SYSTEMS INC	Other Contracts			3,354.45
SIGN TECHNIQUES	Baseload Contract Labor			1,036.57
	I I			
	1			

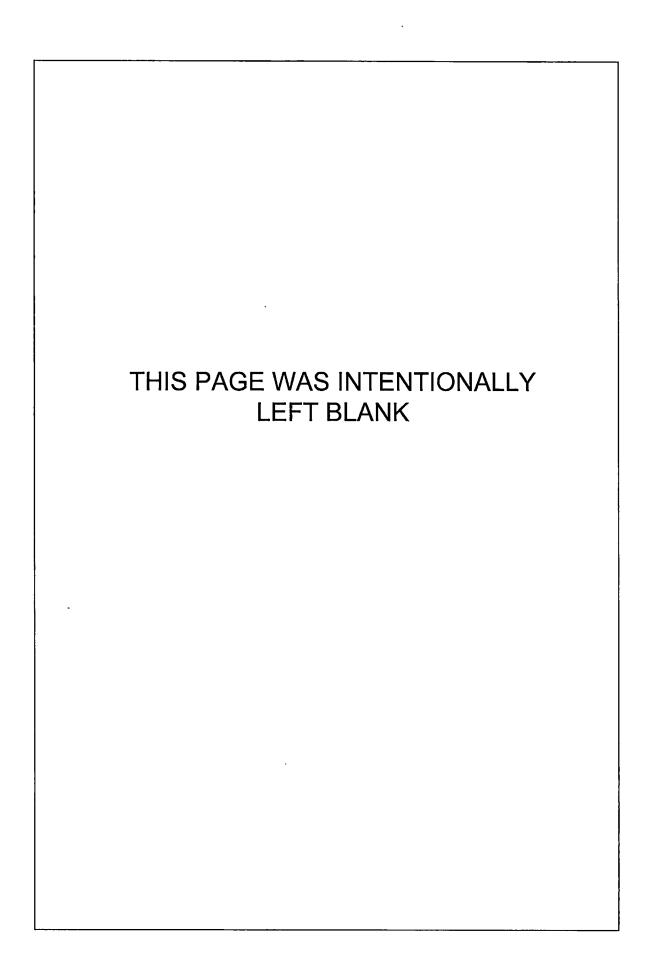
CHARGES FOR OUTSIDE	PROFESSIONAL AND OTHER CONS	ULTATIVE SE	RVICES	
Name	Description of Services and Project or Case	Basis of Charge	Account Charged	Aggregate Payments
(a) (Note 1)	(b)	(c)	(d)
SIMS CRANE & EQUIP CO	Baseload Contract Labor			1,583.60
SISTERS OF MERCY URGENT CARE	Other Contracts		ľ	1,092.00
SITE ONE	Baseload Contract Labor			1,835.00
SITE SELECTION GROUP LLC	Staff Augmentation		ļ	38,750.00
SITEIMPROVE INC	Contract/Outside Services NLBR		1	40,721.11
SITEONE LANDSCAPE SUPPLY HOLDING LLC SITEWORKS LLC	Turnkey Service Contract Labor		1	1,088.88
SJ SEABROOK INC	Baseload Contract Labor Other Contracts		ľ	34,349.51 25,284.00
SKADDEN ARPS SLATE MEAGHER & FLOM LLP	Other Contracts		<u> </u>	16,844.50
SKC COMMUNICATIONS PRODUCTS LLC	Turnkey Service Contract Labor			36,743.36
SKUMATZ ECONOMIC RESEARCH ASSOCIATES INC	Other Contracts			26,997.00
SLOPE CARE LLC	Baseload Contract Labor			11,420.79
SMA SOLAR TECHOLOGY AMERICA LLC	Turnkey Service Contract Labor			37,565.57
SMAR INTERNATIONAL	Turnkey Service Contract Labor			27,860.00
SMART ELECTRIC POWER ALLIANCE	Other Contracts			18,244.75
SMART ENERGY SOLUTIONS	Other Contracts			17,214.50
SME INC	Other Contracts	·	1	6,177.30
SMITH ROOT INC SMITHS HAULING AND GRADING	Other Contracts Baseload Contract Labor		,	3,871.45
ISMOKE PIT GASTONIA	Rent		1	3,850.00 882.79
SOLAR AND STORAGE MODELLING PTY LTD	Other Contracts		1	650.19
SOLAR LIGHTING INTERNATIONAL INC	Turnkey Service Contract Labor		ĺ	10,650.00
SOLAR SUPPORT LLC	Baseload Contract Labor			22,764.82
SOLIDIFICATION PRODUCT	Other Contracts			3,731.69
SOLO COMMERCIAL LED LIGHTING INC	Other Contracts		1	2,651.20
SONIC	Staff Augmentation	}		1,096.86
SONIC SYSTEMS	Staff Augmentation	ļ		4,436.05
SORBENT RECYCLERS INC	Baseload Contract Labor			25,010.00
SOUTH CAROLINA ASSOCIATION OF	Other Contracts			26,000.00
SOUTH CAROLINA TEL-CON INC	Turnkey Service Contract Labor			32,200.00
SOUTH CAROLINA WILDLIFE FEDERATION SOUTH MCDOWELL QUARRY	Staff Augmentation			10,000.00
SOUTH MICDOWELL QUARKY SOUTHEASTERN ARCHAEOLOGICAL	Baseload Contract Labor Baseload Contract Labor			2,165.65
SOUTHEASTERN DOCK AND DOOR	Other Contracts			20,000.00 44,585.00
SOUTHEASTERN WIND COALITION INC	Other Contracts			5,000.00
SOUTHERN CATHODIC PROTECTION COMPANY	Baseload Contract Labor			32,879.67
SOUTHERN COMPANY SERVICES INC	Staff Augmentation			39,145.56
SOUTHERN ELECTRICAL EQUIPMENT CO INC	Baseload Contract Labor			692.10
SOUTHERN EXPRESS INC	Baseload Contract Labor			41,400.00
SOUTHERN FASTENERS & SUPPLY LLC	Baseload Contract Labor			14,653.14
SOUTHERN INDUSTRIAL AUTOMATION	Baseload Contract Labor			10,867.72
SOUTHERN LIGHTING SERVICES	Other Contracts			37,225.00
SOUTHERN PALMETTO PRIMARY CARE SOUTHERN PARTS & ENGINEERING COMPANY LLC	Other Contracts			985.00
SOUTHERN PROCTION AGENCY	Turnkey Service Contract Labor			8,610.00
SOUTHERN PROCTION AGENCY	Baseload Contract Labor Other Contracts			742.00
ISOUTHERNREP	Other Contracts			1,328.26 3,674.02
ISOUTHLAND TRANSPORTATION	Baseload Contract Labor			5,015.00
SOUTHPOINT SOLUTIONS LLC	Other Contracts			11,056.17
SOUTHWOOD CORPORATION	Contract/Outside Services NLBR	:		12,927.42
SP ALLPADLOCKS.COM	Turnkey Service Contract Labor			3,808.63
SPARTANBURG REGIONAL	Other Contracts			4,410.00
SPATCO ENERGY SOLUTIONS LLC	Baseload Contract Labor			1,244.31
SPIDER DEVELOPMENT	Other Contracts			24,000.00
SQ 828 APPLIANCE REPA	Other Contracts			2,942.82
SQ A SANI-CAN SERVICE	Rent			1,432.46
SQ AIKEN RIDGE LANDWO SQ AR MAINTENANCE INC	Other Contracts			2,935.00
ISQ BID YOU ANEW LLC	Other Contracts Other Contracts			1,988.75 2,625.00
ISQ BLANTON ENTERPRISE	Other Contracts		Į.	2,525.00 2,569.71
SQ BROOKS WOODLIEF	Other Contracts		1	2,850.00
SQ CASSTEVENS LAWNCAR	Other Contracts			18,700.00
SQ CATAWBA FALLS EVEN	Rent			903.00
SQ CC THE LOCKSMITH	Other Contracts			19,356.10
SQ CJ SOLUTIONS	Other Contracts		Í	35,620.61
SQ ELEVATOR INSPECTIO	Other Contracts			2,200.00
SQ EXPONENTIAL TALENT	Other Contracts			1,003.07
SQ GREENVILLE HEADSHO	Other Contracts			900.00
SQ JEFF JEFFCOAT SQ JEFF W. JORDAN JR.	Other Contracts Rent			2,250.00
SQ JODY BLACKWELL	Other Contracts			1,578.90 1,270.00
SQ MACHINERY MAINTENA	Other Contracts			13,250.00

	IDE PROFESSIONAL AND OTHER CONSU			
Name (a) (Note 1)	Description of Services and Project or Case (b)	Basis of Charge (c)	Account Charged	Aggregate Payment
STANTEC	Turnkey Service Contract Labor			d) 10,000.00
STAT TRANSPORTATION LL	Other Contracts			4,000.00
STATE CONSTRUCTION INC	Baseload Contract Labor			1,350.00
STATE OF NORTH CAROLINA	Baseload Contract Labor			39,265.00
STATE OF SOUTH CAROLINA	Other Contracts			15,793.25
STEEL-FAB INC	Turnkey Service Contract Labor			11,655.00
STEIN SERVICE & SUPPLY LLC STELLA-JONES CORPORATION	Turnkey Service Contract Labor			12,488.00
STEPHEN L LANKFORD	Baseload Contract Labor Baseload Contract Labor			2,679.28
STERICYCLE INC/SHRED-I	Other Contracts			2,250.00 612.40
STERLING CONTRACTING INC	Baseload Contract Labor			2,190.00
STEVEN M FETTER	Other Contracts			15,312.5
STIMMEL ASSOCIATES PA	Staff Augmentation			7,720.0
STOKES COUNTY	Staff Augmentation			38,400.00
STORM TECHNOLOGIES INC	Baseload Contract Labor			10,369.47
STORR OFFICE ENVIRONMENTS STRADER FARMS	Turnkey Service Contract Labor			5,302.80
STRATEGEN CONSULTING LLC	Baseload Contract Labor Other Contracts		i	1,525.00
STRATEGIC SECURITY SOLUTIONS LLC	Baseload Contract Labor			31,638.00 7,434.00
STRESS ENGINEERING SERVICES INC	Turnkey Service Contract Labor			8,950.00
STRUERS INC	Other Contracts			6,607.00
STURGILL ENGINEERING PA	Other Contracts		ļ	3,891.79
SUBCARRIER COMMUNICATIONS INC	Turnkey Service Contract Labor			4,654.50
SUBPIXEL CREATIVE LLC	Other Contracts			2,729.2
SUBURBAN PROPANE LP	Other Contracts			21,304.43
SUNBELT RENTALS # 610 SUNBELT RENTALS #0088	Rent Rent			735.47
SUNBELT RENTALS #0006	Rent			2,390.17 855.00
SUNBELT RENTALS #052	Rent			1,030.24
SUNBELT RENTALS #056	Rent			1,708.57
SUNBELT RENTALS #0582	Rent			4,310.15
SUNBELT RENTALS #1059	Rent			997.20
SUNCOAST ELEVATOR	Turnkey Service Contract Labor			3,000.00
SUNCOAST ELEVATOR INSP	Other Contracts			983.00
SUNSHINE UNIFORM SERVICE INC	Turnkey Service Contract Labor			6,451.22
SUPERIOR CRANES SUPERIOR SOUND AND CON	Rent Turnkey Service Contract Labor			869.06
SURRY PORT A JOHN	Baseload Contract Labor		1	16,839.00 1,778.00
SURVEYING AND MAPPING LLC	Turnkey Service Contract Labor		ì	11,471.05
SW PROMOTIONS LLC	Other Contracts			1,624.72
SWAFFORD PLUMBING LLC	Other Contracts			995.00
SWAN ANALYTICAL USA INC	Turnkey Service Contract Labor			9,630.00
SYCAMORE LANDSCAPE SOLUTIONS LLC	Baseload Contract Labor			3,957.00
SYMBIANT ANALYTICS LLC SYNERGY CATALYST	Staff Augmentation Baseload Contract Labor			43,383.01
L & S FIRE & SECURITY INC	Turnkey Service Contract Labor			8,142.55 26,703.00
TALX CORPORATION	Other Contracts		Ì	10,743.03
TANNER W DRUM	Baseload Contract Labor			810.00
TAPAROGGE	Turnkey Service Contract Labor			20,000.00
TAPROGGE AMERICA CORPORATION	Turnkey Service Contract Labor			15,000.00
FARMES, PARES AND CURRINGS	Peak/Unplanned Contract Labor			15,500.00
FARHEEL PAPER AND SUPPLY CO	Other Contracts			29,037.80
FEAM INDUSTRIAL SERVICES FECHNICAL ASSOCIATES	Turnkey Service Contract Labor Other Contracts			39,000.00
FECHNICAL ASSOCIATES FECHNICAL ASSOCIATES OF CHARLOTTE PC	Turnkey Service Contract Labor			2,449.00 3,600.00
TEKSCOM INC	Turnkey Service Contract Labor			3,293.0
TEKTRONIX INC	Baseload Contract Labor			17,121.1
TENNANT SALES AND SERVICE CO	Turnkey Service Contract Labor			30,391.5
FENNESSEE DRH	Other Contracts			850.00
FENNESSEE MACHINE TOOL	Rent			1,236.00
FEQUIPMENT FERRACON CONSULTANTS I	Baseload Contract Labor			6,521.2
TESTEX INC	Other Contracts Baseload Contract Labor			5,600.00
FS THERMOEBERLINELLC	Other Contracts			21,429.19 19,895.40
THE ARLINGTON RESIDENTIAL ASSOCIATION OF	Turnkey Service Contract Labor			5,000.0
THE ATLANTIC GROUP	Staff Augmentation			2,901.4
THE BIG SALAD	Other Contracts			12,000.0
THE BLOSSMAN COMPANIES	Other Contracts			681.92
THE BOARD OF TRUSTEES OF THE UNIVERSITY	Staff Augmentation			14,550.00
THE CHARLOTTE-MECKLENBURG HOSPITAL THE DODD STUDIO LLC	Other Contracts			6,250.0
THE EI GROUP INC	Baseload Contract Labor Baseload Contract Labor			9,027.50

CHARGES FOR OUTS	IDE PROFESSIONAL AND OTHER CONSU	JLIAIIVE SE	RVICES		
Name (a) (Note 1)	Description of Services and Project or Case	Basis of Charge	Account Charged	Aggregate Payments	
	(b)	(c)		(d)	
THE FOUNTAINS CONDOMINIUM OWNERS	Other Contracts			13,200.00	
THE GREAT PLAINS INSTITUTE FOR	Other Contracts			26,751.27	
THE HARTFORD STEAM BOILER INSPECTION	Baseload Contract Labor			3,865.31	
FHE HOME DEPOT #1105 FHE JOURNAL	Baseload Contract Labor Other Contracts			1,470.79	
THE MILLENNIUM GROUP OF DELAWARE INC	Turnkey Service Contract Labor			6,282.00 20,293.01	
THE SCHNEIDER CORPORATION	Turnkey Service Contract Labor			18,375.50	
THE STITCH PALETTE INC	Other Contracts			1,189.04	
THEOREM GEO ASSOCIATES INC	Turnkey Service Contract Labor			3,331.36	
THERMALTECH ENGINEERING INC	Other Contracts			13,209.00	
THERMO FISHER SCIENTIFIC ASHEVILLE LLC	Other Contracts			24,800.00	
THOMAS C STEWART II	Baseload Contract Labor			10,750.00	
THOMAS CONCRETE INC SO	Baseload Contract Labor			1,241.20	
THOMAS E HALL JR INC THOMAS EUGENE BELL II	Baseload Contract Labor			32,810.4	
THOMAS EGGENE BELL II	Staff Augmentation Other Contracts			3,200.00	
THOMAS QUINN SERVICES	Other Contracts			10,045.00 17,250.00	
THOMPSON CONSTRUCTION GROUP INC	Baseload Contract Labor		İ	22,886.28	
THOMPSON INDUSTRIAL CLEANING	Baseload Contract Labor			44,731.00	
THOMPSON INDUSTRIAL SERVICES LLC	Turnkey Service Contract Labor			25,577.90	
THUNDER SCIENTIFIC CORPORATION	Turnkey Service Contract Labor			21,900.0	
TIERRA RESOURCE CONSULTANTS LLC	Staff Augmentation			5,713.64	
TIGER CONTROLS INC	Turnkey Service Contract Labor			21,289.83	
TIM CONNER ENTERPRISES	Turnkey Service Contract Labor		İ	23,862.50	
TIME WARNER CABLE LLC	Baseload Contract Labor			1,452.39	
TKS ELECTRICAL CONTRACTORS INC TMC TAYLOR CONSTRUCTION INC	Baseload Contract Labor			7,668.77	
TMEIC CORPORATION AMERICAS	Turnkey Service Contract Labor Baseload Contract Labor			38,493.00 8,866.78	
TN AMERICAS LLC	Staff Augmentation			28,289.20	
TNV INC	Baseload Contract Labor			47,473.17	
TODD BURLEW	Staff Augmentation		,	5,000.00	
TOI TOI USA	Rent			5,154.30	
TOMCO2 SYSTEMS COMPANY	Turnkey Service Contract Labor			14,779.44	
TONY WALKER	Staff Augmentation			3,200.00	
TOPPAN VINTAGE INC	Other Contracts			12,687.00	
TOWER ELEVATOR SYSTEMS INC TOWER SYSTEMS INC	Baseload Contract Labor			11,553.98	
TOWN OF WILKESBORO	Other Contracts Baseload Contract Labor			43,257.00	
TOWNLEY ENGINEERING & MANUFACTURING CO	Baseload Contract Labor			9,600.00 25,739.67	
TOWNLEY FOUNDRY & MACHINE CO INC	Turnkey Service Contract Labor			16,350.00	
TOWNSEND TREE SERVICE COMPANY INC	Baseload Contract Labor			15,428.49	
TRADETECH	Other Contracts			19,090.32	
TRADITIONS ON THE LAKE	Rent			616.28	
TRANSCANADA TURBINES INC	Baseload Contract Labor			20,461.98	
TRANSCAT INC	Baseload Contract Labor			17,046.98	
FRANSFORMER MAINTENANCE & SERVICE INC	Baseload Contract Labor			6,900.00	
FRANTECH RADIATOR PRODUCTS INC FRC ENGINEERS LLC	Baseload Contract Labor			10,725.00	
TREE DIMENSIONS	Turnkey Service Contract Labor Other Contracts			32,644.50 617.70	
FRI COUNTY HOSE & HYDR	Other Contracts			3,358.64	
TRIAD PROPERTY ENHANCEMENT	Baseload Contract Labor			9,328.38	
FRIAD TRASH LLC	Baseload Contract Labor			2,887.23	
TRIANGLE CONSULTING GROUP LLC	Staff Augmentation			2,767.50	
FRIANGULATION INC	Turnkey Service Contract Labor			13,250.00	
TRI-CITIES DOOR CORPORATION	Baseload Contract Labor			11,122.00	
FRI-CITY CONCRETE LLC	Baseload Contract Labor			4,709.45	
TRIDENT TRIDENT NEXT GEN SERVI	Turnkey Service Contract Labor Other Contracts			30,770.00	
FRI-LIFT NO INC	Baseload Contract Labor			13,740.78	
rrillium	Peak/Unplanned Contract Labor			1,560.83 7,723.48	
FRIMBLE INC	Staff Augmentation			4,350.00	
TRIPLE T PORTA-JONS INC	Baseload Contract Labor			1,479.94	
TROY MOSELEY 0	Other Contracts			2,070.00	
TRUSTY CARE LAWN SERVICE LLC	Baseload Contract Labor			928.70	
rsi	Other Contracts			2,675.62	
TURBINE MASTER INC	Turnkey Service Contract Labor			20,072.20	
FURBO AIR INC	Other Contracts			4,815.00	
FURBO RESEARCH INC JECOMPRESSION INC	Baseload Contract Labor			48,041.81	
JLINE SUPPLY INC	Baseload Contract Labor Baseload Contract Labor			12,269.00 7,633.30	
JNEX	Turnkey Service Contract Labor			3,157.53	
JNIFIRST CORPORATION	Other Contracts			6,890.27	

	IDE PROFESSIONAL AND OTHER CONSU	JETATIVE SE	RVICES	
Name (a) (Note 1)	Description of Services and Project or Case (b)	Basis of Charge (c)	Account Charged	Aggregate Paymer
NITECH	Turnkey Service Contract Labor			(d) 10,850,0
NITECH SERVICES GROUP	Other Contracts			37,174.6
NITED BEHAVIORAL HEALTH	Contract/Outside Services NLBR			
NITED RENTALS #005876	Rent			31,080.0
NITED RENTALS #15388	Rent			890.0
NITED RENTALS #10000	Rent			5,802.2
NITED RENTALS 1307 NITED RENTALS 3386	Rent		•	741.0
NIVAR USA INC			1	9,195.5
NIVERSAL AIR PRODUCTS CORPORATION	Baseload Contract Labor			16,504.2
	Other Contracts			6,659.1
NIVERSAL ENGINEERING SCIENCES HOLDINGS	Turnkey Service Contract Labor			4,250.0
NIVERSAL PROTECTION SERVICE LP	Other Contracts			8,650.0
NIVERSAL PUMP AND CONTROL	Baseload Contract Labor			5,850.0
NIVERSE TECHNICAL TRANSLATION	Other Contracts			44,120.0
NIVERSITY OF GEORGIA FOUNDATION	Other Contracts			3,120.0
NTD RNTLS 180214	Rent			1,538.0
PSTATE MEDICAL ASSOCIATES PA	Other Contracts			2,195.0
PSTATE WELDING AND FABRICATION	Turnkey Service Contract Labor			24,580.0
S DEPARTMENT OF HOMELAND SECURITY	Other Contracts		1	2,960.0
S FISH & WILDLIFE SERVICE	Other Contracts		1	2,500.0
S FITNESS PRODUCTS INC	Baseload Contract Labor		1	44,264.3
S NATIONAL WHITEWATER	Rent			2,363.3
SA LAMP & BALLAST RECYCLING INC	Turnkey Service Contract Labor		1	7,161.7
SDA APHIS ACT HLDR	Other Contracts			36,063.6
SDA FOREST SERVICE	Other Contracts			606.6
TILITIES SERVICE ALLIANCE INC	Other Contracts			26,197.5
TILITIES TELECOM COUNCIL	Baseload Contract Labor			2,760.0
TILITY INNOVATION HOLDINGS INC	Other Contracts			18,475.0
TILITY RELAY COMPANY	Baseload Contract Labor			10,543.1
AISALA INC	Baseload Contract Labor			953.0
ALMONT COMPOSITE STRUCTURES	Baseload Contract Labor			700.0
ALMONT INDUSTRIES INC	Baseload Contract Labor			700.0
ALVE & PUMP SPECIALTIES INC	Turnkey Service Contract Labor			3,253.0
AUGHN AND MELTON CONSULTING ENGINEERS	Turnkey Service Contract Labor			4,415.0
ECELLIO & GROGAN INC	Turnkey Service Contract Labor			41,500.0
ENABLE LLP	Other Contracts			1,297.0
ERITIV OPERATING COMPANY	Turnkey Service Contract Labor			901.3
ERTICAL BRIDGE ENGINEERING LLC	Turnkey Service Contract Labor			1,550.0
ERTICAL STRUCTURES INC	Turnkey Service Contract Labor			1,400.0
BRATION MONITORING	Turnkey Service Contract Labor			16,960.0
CTORY LIGHTS INC	Other Contracts			34,992.9
DEORAY LLC	Baseload Contract Labor			32,465.
LLAGE OF ALAMANCE	Baseload Contract Labor			7,417.
SION SQUARE EYE CARE	Other Contracts			1,753.
OGT POWER INTERNATIONAL INC	Baseload Contract Labor			32,800.0
OITH US INC	Turnkey Service Contract Labor			39,609.3
OLT DOCTORS	Baseload Contract Labor		ŀ	889.
OSS ELECTRIC CO	Other Contracts			l
RBO HAC6Q709	Rent			45,403. 7,600.
RBO HAMWDHBF	Rent			1,706.
RBO HAVG819C	Rent			671.
RBO HAX4RWVX	Rent			735.
JLCAN MATERIALS COMPANY	Baseload Contract Labor			3,069.
ALLACE C GAITHER SR	Baseload Contract Labor		1	1,667.
ASTE CONNECTIONS LONE STAR INC	Staff Augmentation			3,762.
ASTE MANAGEMENT	Other Contracts			14,100.
ASTE MGMT	Turnkey Service Contract Labor			4,252.
ASTEAWAY INDUSTRIES L	Rent			5,640.
ATER CHEMISTRY INC	Turnkey Service Contract Labor		1	1,485.
ATERFALL SECURITY SOLUTIONS LTD	Turnkey Service Contract Labor			44,348.
AVE - AV UPSTATE	Other Contracts		1	44,348. 600.
CRINC	Turnkey Service Contract Labor			22,104.
CU KIMMEL SCHOOL WEB	. Other Contracts			3,500.
EIR SLURRY GROUP INC	Baseload Contract Labor		1	28,772.
ELDORS SUPPLY HOUSE I	Other Contracts			2,038.
ESTERN ENERGY SUPPORT & TECHNOLOGY	Turnkey Service Contract Labor			
ESTERN SERVICES CORPORATION	Baseload Contract Labor		İ	20,409.
ESTIN CHARLOTTE	Rent			28,720.
HEEL HOUSE MEDIA LLC	Other Contracts			9,877.
HITE CAP #003	Baseload Contract Labor			21,895.
HITE CAP #003	· · · · · · · · · · · · · · · · · · ·			847.
HITE CAP #074	Baseload Contract Labor Baseload Contract Labor			980.
	TOASEIDAG CODUACT LADOR			4,187.

CHARGES FOR OUTSIDE PROFESSIONAL AND OTHER CONSULTATIVE SERVICES						
Name (a) (Note 1)	Description of Services and Project or Case	Basis of Charge	Account Charged	Aggregate Payments		
				Aggregate Payments d) 16,109.50 7,388.72 3,096.24 8,000.00 5,980.55 787.82 2,390.00 1,596.00 2,632.20 5,647.50 1,107.83 5,650.47 35,097.00 15,261.70 3,328.80 20,241.29 2,889.00 49,730.00 11,144.72 4,445.00		
NOTE 1: SPECIFIC ADDRESSES AVAILABLE UPON REQUEST						



PLANT ACQUISITION ADJUSTMENTS AND ACCUMULATED PROVISION FOR AMORTIZATION OF PLANT ACQUISITION ADJUSTMENTS (Accounts 114, 115)

- 1. Report the particulars called for concerning acquisition adjustments.
- 2. Provide a subheading for each account and list there under the information called for, observing the instructions below.
- 3. Explain each debit and credit during the year, give reference to any Commission orders or other authorizations concerning such amounts, and show contra account debited or credited.
- 4. For acquisition adjustments arising during the year state the name of the company from which the property was acquired, date of transaction, and date journal entries clearing Account 102, plant

purchased or sold, were accepted for filing by the Commission. 5. In the blank space at the bottom of the schedule explain the

- plan of disposition of any acquisition adjustments not currently
- 6. Give date Commission authorized use of account 115.

Line	DESCRIPTION	BALANCE BEGINNING	DEBITS	C	REDITS	BALANCE
No.	(a)	OF YEAR (b)	(c)	CONTRA ACCOUNT (d)	AMOUNT (e)	END OF YEAR (f)
1 2 3	Account 114 There have been no new acquisitions or acquisition adjustments in the year ended December 31, 2023.	284,106				284,106
4 5 6 7	Entry to clear fully amortized plant acquisition adjustments and accumulated provision from accounts 114/115				284,106	(284,106)
8 9 10 11						
12 13 14 15						
16 17	TOTAL ACCOUNT 114	284,106			284,106	[ه
18 19 20	Account 115					
21 22 23	Annual amortization of acquisition adjustment arising from purchase on May 9, 1989 from Johnson C. Smith University as approved by Commission letter dated August 7, 1991.	194,221				194,221
24 25 26 27 28	Annual amortization of acquisition adjustment arising from purchase on November 26, 1991, from Doran Textiles Systems approved by Commission letter dated August 11, 1992.	64,281				64,281
29 30 31	Annual amortization of acquisition adjustment arising from purchase on August 19,1992, from the Board of Public Works in Gaffney, SC as approved by Commission letter dated February 11, 1993.	25,604				25,604
32 33 34 35 36	Entry to clear fully amortized plant acquisition adjustments and accumulated provision from accounts 114/115		284,106			(284,106)
37 38 39 40						
41 42 43 44						
45 46 47						
48 49 50						
51 52 53 54						
55 56 57						
58 59 60 61						
62 63	TOTAL ACCOUNT 115	284,106	284,106			0

LEASE RENTALS CHARGED

- 1. For purposes of this schedule a "lease" is defined as a contract or other agreement by which one party (lessor) conveys an intangible right or land or other tangible property and equipment to another (lessee) for a specified period of one year or more for rent.
- 2. Report below for leases with annual charges of \$25,000 or more, but less than \$250,000 the data called for in

columns a, b (description only), f, g, and j.

- 3. For leases having annual charges of \$250,000 or more, report the data called for in all the columns below.
- 4. The annual charges referred to in Instruction 1 and 2 include the basic lease payment and other payments to or in behalf of the lessor such as taxes, depreciation, assumed interest or dividends on the lessor's securities,

cost of property replacements and other expenditures with respect to leased property except the expenses of operating and maintaining such leased property. Expenses paid by lessee are to be itemized in column f below.

5. Leases of construction equipment in connection with construction work in progress are not required to be reported herein. Continuous, master or open-end leases for EDP or office equipment, automobile fleets and other equipment that is short-lived and replaced under terms of the lease or for pole rentals shall report only the data called for in columns a, b (description only), f, g and j, unless the lessee has the option to purchase the property. cost of property replacements and other expenditures with respect to leased property except the expenses of operating and maintaining such leased property. Expenses paid by lessee are to be itemized in column f below.

Line No.	Name of Lessor (a)	Basic Details of Lease (b)	Terminal Dates of Lease, Primary (P) or Renewal (R) (c)
1	American Tower Corporation, LLC	Tower Space Leases	(A)
2	Broad Street Hospitality, LLC	Office Space - Greenville, SC	09/30/24 (P)
3	Burke Solar, LLC	Solar Lease	08/31/41 (P)
4	Cambridge Acquisitions, LLC	Office Space - Charlotte, NC	06/30/26 (R)
5	CIP Charlotte Portfolio LLC	Tower Space Leases	
6	City of Charlotte	Hangar Leases - Airport - Charlotte, NC	
7	CK Cato Industrial 1, LLC	Solar Lease	
8	Communications Properties, LLC	Tower Space Leases	
9	Crown Atlantic Co, LLC	Tower Space Leases	
10	Crown Castle Corporation	Tower Space Leases	(A)
11	Franklin W. Howey, Jr, Trustee and Alison S. Howey	Solar Lease	02/28/37 (P)
12	Freedom Plaza, LLC	Office Space - Washington, DC	
13	Global Signal Acquisitions, LLC	Tower Space Leases	
14	Global Tower, LLC	Tower Space Leases	
15	Hawthorn Associates	Office Space - Raleigh, NC	11/30/23 (R)
16	Hamilton Capitol Center LLC	Office Space - Columbia, SC	1/31/2024
17	Hibriten Mountain, LLC	Tower Space Leases	
18	Hoosier Energy Rural Electric Cooperative, Inc.	Tower Space Leases	
19	Norfolk Southern Railway Company	Rail Space Leases	
20	Pinnacle Towers, LLC	Tower Space Leases	(A)
21	Roger P. Spillman	Solar Lease	''
22	SBA Towers, Inc.	Tower Space Leases	
23	Tribune Broadcasting Indianapolis, LLC	Tower Space Leases	
24	Tryon Property Owner, LLC - 400 South Tryon	Office Space - Charlotte, NC	12/31/24 (R)
25	White Point Paces Partners, LLC	Office Space - Charlotte, NC	· (F)
26			''
27	Key Equipment Finance & Wilmington Trust Co.	Railcars	Various
28	Trinity Rail (Trinity Industries)	Railcars	Various
29	GATX Corp	Railcars	
30	Progress Rail	Railcars	
31	Residco	Railcars	Various
32	Wells Fargo	Railcars	Various
33		•	
34			
	ALTEC Capital	Automobile fleets	ļ
	Bank of America & Leasing Capital	Automobile fleets	1
37	BB&T Equipment Finance	Automobile fleets	12/31/26 (P)
38	The CIT Group	Automobile fleets	5/31/21 (P)
39	Global Rentals	Automobile fleets	''
40	PNC Equipment Finance, LLC	Automobile fleets	5/31/25 (P)
	US Bancorp Equipment Finance, Inc.	Automobile fleets	''
42			
43			
44			
45			
46			
47			
48			

LEASE RENTALS CHARGED

- 6. In column (a) report the name of the lessor, List lessors which are associated companies (describing association) first, followed by non-associated lessors.
- 7. In column (b) for each leasing arrangement, report in order, classified by generating station, trans-

mission line, distribution system, large substation, or other operating unit or system, followed by any other

leasing arrangements not covered under the preceding classifications:

Description of the property, whether lease is a sale and leaseback, whether lessee has option to purchase and conditions of purchase, whether lease is cancellable by either party and the cancellation conditions, state the tax treatment used, the accounting treatment of the lease payments (levelized charges to expense or other treatment), the basis of any charges apportioned between the lessor and lessee, and the responsibility

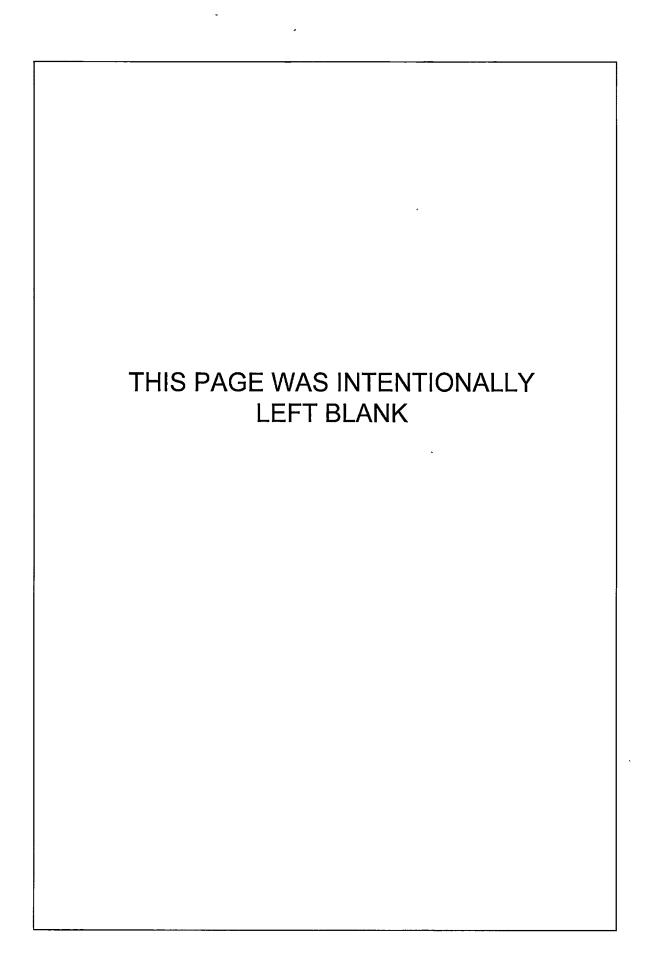
of the respondent for operation and maintenance expense and replacement of property. The above information is to be reported with initiation of the lease and thereafter when changed or every five years whichever occurs first.

Report in column (d), as of the date of the current lease term, the original cost of the property leased, estimated

if not known, or the fair market value of the property if greater than the original cost and indicate as shown If leased property is part of a larger unit, such as part of a building, indicate without associating any cost or

Report in column (k) below the estimated remaining annual charges under the current term of the lease. Do not apply a present value factor to the estimate. Assume that cancellable leases will not be cancelled when estimating the

	Total of the least and least, and the least limit to possible limity				the remaining ch			
Line	Original Cost(O) or Fair Market Value	Expenses to be Paid By Lessee -	Current \	/ear	Accumulate	Accumulated to Date		Remaining Annual Charges Under Lease
No.	(F) of Property (d)	Itemize (e)	Lessor \$ (f)	Other \$ (g)	Lessor \$ (h)	Other \$ (g)	` Charged (j)	Est. if Not Known \$ (k)
1	(B)	(C)	813,846		(A)		931	(A)
3	(B)	(c)	376,417 405,875		3,349,721 1,453,174		931 549	650,149
4	(B)	(C)	258,574		2,886,866		931	9,148,076 926,838
5	, ,	(-/	80,320		,,		912	020,000
6		1	58,220				931	
7 8			35,896				550	
9			82,370 65,401				931 931	
10	(B)	(C)	1,733,076		(A)		931	(A)
11	(B)	(c)	438,257		2,571,653		549	7,493,349
12			150,633				426	
14			105,670 331,602				931 931	
15			180,030		937,589		931	4,657,613
16			22,652		77,575		931	376,423
17			29,923		1 1		931	
18 19			40,593 44,050		1 1		931 931	
20	(B)	(C)	181,352		748,063		931	90,873
21			84,805		1		549	,
22			220,246		1 1		931	
23 24	(B)	(C)	10,075 1,886,278		90,177,953		931 Various	5,747,251
25	(B)	(E)	1,631,561		6,614,143		931	12,630,623
26					1 ' ' 1			
27	(B) (B)	(C)	6,019,994		104,509,069		Various	24,079,975
29	(B)	(C) (C)	1,164,400 384,910		12,953,855 4,733,194		Various Various	2,916,520 392,230
30	·	1	120,600		4,700,104		Various	332,230
31	(B)	(C) (C)	399,000		2,654,425		Various	432,250
32 33	(B)	(C)	4,161,600		16,326,555		Various	12,592,800
34								
35	(B)	(C) (C)	8,688,107		1 1		Various	6,259,006
36 37	(B)	(C) (C)	7,560,871		1		Various	4,102,369
38	(B)	(0)	723,123 86,682		1 1		Various Various	163,427
39			247,170				Various	
40	(B) (B)	(C) (C)	2,579,726				Various	2,672
41 42	(B)	(C)	190,340				Various	(G)
42]	
44							}	
45					1]	
46 47	l						(
48			1					
							·	



Report the information specified below, in the order given for the respective income deduction and interest charges accounts. Provide a subheading for each account and a total for the account. Additional columns may be added if deemed appropriate with respect to any account.

(a) Miscellaneous Amortization (Account 425) - Describe the nature of items included in this account, the contra account charged, the total of amortization charges for the year, and the period of amortization.

(b) Miscellaneous Income Deductions - Report the nature, payee, and amount of other income deductions for the year as required by Accounts 426.1, Donations; 426.2, Life Insurance; 426.3, Penalties; 426.4, Expenditures for Certain Civic, Political and Related Activities; and 426.5, Other Deductions, of the Uniform System of Accounts. Amounts of less than

\$1,000, may be grouped by classes within the above accounts if the number of items so grouped is shown. (c) Interest on Debt to Associated Companies (Account 430) - For each associated company to which interest on debt was incurred during the year, indicate the amount and interest rate respectively for (a) advances on notes, (b) advances on open account, (c) notes payable, (d) accounts payable, and (e) other debt, and total interest. Explain the nature of other debt on which interest was incurred during the year. (d) Other Interest Expense (Account 431) - Report particulars (details) including the amount and interest

rate for other interest charges incurred during the

Line Item Amount No. (a) (b) Account 425 - Miscellaneous Amortization 2 3 4 \$ 5 6 7 8 9 10 11 **Total Account 425** 12 S 13 14 Account 426 - Miscellaneous Income Deductions 15 426.1 - Donations 16 Morehead Title Company 1,394,947 17 Duke Energy Foundation 388,026 Panthers Football LLC 18 213,324 South Carolina I-77 Alliance 19 190,000 20 United States Golf Association Inc 179,185 21 Charlotte Hornets Foundation Inc 156,000 22 Benevity Inc. 150,178 23 Cit Joules 150,000 24 Piedmont Triad Charitable Foundation 145,230 Gale Force Sports & Entertainment LLC 25 128,651 26 Champions For Education Inc 109,543 27 Knights Baseball LLC 100,000 28 Tepper Sports Holding Inc 91,474 29 Charlotte Motor Speedway LLC 90,000 Nuclear Energy Institute 30 89,467 Foundation For The Carolinas 31 87,917 32 Charlotte Regional Business Alliance 85,000 The Business Roundtable Inc 33 72,317 34 Greenville Drive 70,000 35 Greensboro Chamber Of Commerce 60,000 36 Greenville Arena District 60,000 37 Levy Premium Foodservice LP 51,920 Share Charlotte 38 51,300 39 Charlotte Sports Foundation 50,220 40 A-L Tier LLC 50,000 41 Charlotte Motor Speedway 43,623 42 World Business Council For 42,415 Spectrum Arena Events 43 40,270 44 Alliance For Transportation 38,525 45 National Association For The Advancement of Colored People 39,300 46 Apparo Solutions Inc 37,486 47 PGA Tournament Corp Inc. 37,125 48 Carolina Panthers 27,927 49 American Nuclear Society 26,076 50 Conservatives For Clean Energy Inc 25,000 51 Greenville Pro Soccer LLC 25,000 52 Kenan-Flagler Business School Foundation 25,000 Miracle Hill Ministries Inc 53 25,000 54 South Carolina National Heritage Corridor 25,000 55 Charlotte Hornets 24,739 Johnson C Smith University 23,532

Report the information specified below, in the order given for the respective income deduction and interest charges accounts. Provide a subheading for each account and a total for the account. Additional columns may be added if deemed appropriate with respect to any account.

(a) Miscellaneous Amortization (Account 425) - Describe the nature of items included in this account, the contra account charged, the total of amortization charges for the year, and the period of amortization.

(b) Miscellaneous Income Deductions - Report the nature. payee, and amount of other income deductions for the year as required by Accounts 426.1, Donations; 426.2, Life Insurance; 426.3, Penalties; 426.4, Expenditures for Certain Civic, Political and Related Activities; and 426.5, Other Deductions. of the Uniform System of Accounts. Amounts of less than

\$1,000, may be grouped by classes within the above accounts if the number of items so grouped is shown. (c) Interest on Debt to Associated Companies (Account 430) - For each associated company to which interest on debt was incurred during the year, indicate the amount and interest rate respectively for (a) advances on notes, (b) advances on open account, (c) notes payable, (d) accounts payable, and (e) other debt, and total interest. Explain the nature of other debt on which interest was incurred during the year. (d) Other Interest Expense (Account 431) - Report particulars (details) including the amount and interest

rate for other interest charges incurred during the

Line Item Amount No. (a) (b) Wells Fargo Golf 57 23,248 58 Edison Electric Institute Inc 22,623 Piedmont Triad Partnership 20,000 20,000 60 United Service Organizations Inc. 61 City Of Anderson 18,500 62 North Carolina Department Of Environment and Natural Resources 18,095 63 Greenville Arts Festival 17,500 64 Mill Community Ministries 17,023 65 Catawba County Economic Development 17,000 66 Conservative Climate Foundation Inc. 16,740 The Lynnwood Foundation Inc 67 16,740 68 South Carolina Charities Inc. 16,625 Charlotte Center City Partners 69 16,364 70 Colliers Engineering & Design Ct Pc 15,473 Catawba Lands Conservancy 71 15,000 72 City Of Greenville 15,000 73 Classroom Central Inc 15,000 74 North Carolina Center For Non-Profit 15,000 75 Research Triangle Regional Partnership 15,000 76 Sustain Charlotte 15,000 77 One Spartanburg Inc. 14,727 78 American National Red Cross 14,000 79 Ceci Events Inc 13,577 Second Harvest Food Bank Of Metrolina 80 13,016 81 Clemson University Foundation 12,500 82 North Carolina Agricultural & Technical State University 12,500 North Carolina State University 83 12,500 84 Renaissance West Community Initiative 12,500 85 Research Triangle Foundation Of North Carolina 12,500 86 South Carolina State University 12,500 87 United Way Of The Greater Triangle 12,500 Anderson Interfaith Ministries Inc 88 12,000 89 North American Young Generation In Nuclear 11,000 90 National Minority Supplier Development 10,741 91 Duke Energy Share The Light Fund 10,500 92 Corporate Imaging Concepts LLC 10,356 Carolinas-Virginia Minority Supplier 93 10,000 94 Coalition For A Better 2050 10,000 95 Development Corporation Of Anderson County 10,000 96 Family First Inc 10,000 97 Gardhouse Limited 10,000 Greenville Area Development Corporation 98 10,000 99 Greenwood Community Improvement 10,000 Heritage Classic Foundation 100 10,000 101 Junior Achievement 10,000 102 Leadership Charlotte 10,000 103 Our Upstate-SC 10,000 104 Rain Inc 10,000 105 United Way Of Greenville County 10,000 106 The Conference Board Inc. 9,944 107 Roosevelt Institute 8,974 108 Nat Energy & Util Afford Co 8,667 109 Afro-American Cultural Center 8,370 110 American Association Of Blacks In Energy 8,370 Congressional Black Caucus Foundation 111 8,370 Prevent Cancer Foundation 112 8,370 113 The Artists And Athletes Alliance Inc 8,370

Report the information specified below, in the order given for the respective income deduction and interest charges accounts. Provide a subheading for each account and a total for the account. Additional columns may be added if deemed appropriate with respect to any account.

(a) Miscellaneous Amortization (Account 425) - Describe the nature of items included in this account, the contra account charged, the total of amortization charges for the year, and the period of amortization.

(b) Miscellaneous Income Deductions - Report the nature, payee, and amount of other income deductions for the year as required by Accounts 426.1, Donations; 426.2, Life Insurance; 426.3, Penalties; 426.4, Expenditures for Certain Civic, Political and Related Activities; and 426.5, Other Deductions, of the Uniform System of Accounts. Amounts of less than

\$1,000, may be grouped by classes within the above accounts if the number of items so grouped is shown. (c) Interest on Debt to Associated Companies (Account 430) - For each associated company to which interest on debt was incurred during the year, indicate the amount and interest rate respectively for (a) advances on notes, (b) advances on open account, (c) notes payable. (d) accounts payable, and (e) other debt, and total interest. Explain the nature of other debt on which interest was incurred during the year.

(d) Other Interest Expense (Account 431) - Report particulars (details) including the amount and interest rate for other interest charges incurred during the

Line Ño.	ltem (a)	Amount (b)
114	The Lagrant Foundation	8,370
115	US Chamber Of Commerce Foundation	8,370
116	Furman University	8,300
117	Union County	8,250
118	City Of Mauldin	8,000
119	Economic Development Alliance Of Pickens	8,000
120	Triune Mercy Center	8,000
121	Anmed Health Foundation	7,500
122	Duke University	7,500
123	Event 2023 North Carolina	7,500
124	Fall For Greenville	7,500
125	National Institute Of Minority Economic Development	7,500
	North Carolina Wildlife Federation Inc	7,500
127	The American Council Of Young Political Leaders	7,500
128	United Way Of Piedmont Inc	7,500
129	Young Women's Christian Association Of Charlotte NC Inc	7,500
130	Association Of Edison Illuminating	7,430
131	FedEx Office 15100015198	7,296
132	American City Business Journals Inc	7,261
133	Women's Business Enterprise National Council	7,104
134	Cabarrus Economic Development Inc	7,000
135	City Of Simpsonville	7,000
136	Holy Angels Foundation Inc	7,000
137	Winston-Salem Professional Tennis Inc	6,800
138	Cybergrants LLC	6,649
139	Cleveland County Economic Development	6,500
140	North Carolina Black Alliance	6,000
141	South Carolina Emergency Management	6,000
142	Rebuilding Together Inc	5,524
143	Downtown Greensboro Foundation	5,500
144	Western Carolina University Foundation	5,500
145	Amy Fairchild	5,266
146	North Carolina Independent Colleges & Universities	5,250
147	Leadership South Carolina	5,200
148	Ceres Inc	5,022
149	Alamance County Economic Development	5,000
150	Alexander County	5,000
151	Camp Blue Skies Foundation	5,000
152	Carolina Farm Credit ACA	5,000
153	Carolina Raptor Center Inc	5,000
154	Chapman Cultural Center Inc	5,000
155	Charlotte Mecklenburg Library Foundation	5,000
156	Chatham County Economic	5,000
157	Chester Development Association	5,000
158	Child Care Resources Inc	5,000
159	Citizens Economic Development	5,000
160	City Of Lancaster	5,000
161	Daily Bread Ministries Inc	5,000
62	Davidson County Economic Development	5,000
163	Ducks Unlimited Inc	5,000
164	Freedom School Partners Inc	5,000
165	Gaston County Development Board	5,000
166	Good Fellows Club Inc	5,000
167	Greater Greer Development Corporation	5,000
168	Greater Winston-Salem Development Corp	5,000
169	Greer Relief & Resources Agency	5,000
70	Habitat For Humanity Of The Charlotte	5,000

Report the information specified below, in the order given for the respective income deduction and interest charges accounts. Provide a subheading for each account and a total for the account. Additional columns may be added if deemed appropriate with respect to any account.

- (a) Miscellaneous Amortization (Account 425) Describe the nature of items included in this account, the contra account charged, the total of amortization charges for the year, and the period of amortization.
- (b) Miscellaneous Income Deductions Report the nature, payee, and amount of other income deductions for the year as required by Accounts 426.1, Donations; 426.2, Life Insurance; 426.3, Penalties; 426.4, Expenditures for Certain Civic, Political and Related Activities; and 426.5, Other Deductions, of the Uniform System of Accounts. Amounts of less than
- \$1,000, may be grouped by classes within the above accounts if the number of items so grouped is shown. (c) Interest on Debt to Associated Companies (Account 430) - For each associated company to which interest on debt was incurred during the year, indicate the amount and interest rate respectively for (a) advances on notes, (b) advances on open account, (c) notes payable, (d) accounts payable, and (e) other debt, and total interest. Explain the nature of other debt on which interest was incurred during the year.
- (d) Other Interest Expense (Account 431) Report particulars (details) including the amount and interest rate for other interest charges incurred during the уеаг.

Line No.	Item (a)	Amount (b)
171	Henderson County Partnership For Economic Development	5,000
172	ICEDC Statesville Foundation	5,000
173	Kershaw County Committee Of 100	5,000
174	Latin Americans Working For Achievement	5,000
175	North Carolina Museum Of Life & Science	5,000
176	North Carolina State University College	5,000
177	Salisbury-Rowan Edc	5,000
178	SC Women's Leadership Network	5,000
179	South Carolina Appalachian Council Of Governments	5,000
180	Town Of Fort Mill	5,000
181	Union County Community Arts Council Inc	5,000
82	University City Foundation	5,000
183	Urban League Of Central Carolinas Inc	5,000
184	Veterans Bridge Home	5,000
185	Western Piedmont Council Of Governments	5,000
186	DBH Hickory LLC	4,800
187	Environmental Resources Management Inc	4,500
188	Greater Durham Chamber Of Commerce	4,500
189	Tryon Equestrian Properties LLC	4,500
190 191	Lancaster County Cystic Fibrosis Foundation	4,450
192	Guilford Merchants Association	4,162
193	North Carolina Business Committee	4,000
94	Carolina Small Business Development Fund	4,000
95	North Carolina Department Of Agriculture	3,750
196	University Of North Carolina	3,750
97	Tempo Holding Company LLC	3,750 3,609
98	Arts Council Of York County	3,600
99	Economic Development Partnership Of North Carolina	3,600
200	Friends Of Lake James State Park	3,500
201	Kathy G Hawkins	3,500
202	Lincoln Economic Development Association	3,500
203	New Mexico State University Foundation	3,500
204	Pilot Club Of Seneca	3,500
205	Environmental Council Of The States Inc	3,348
206	Foundation For Public Relations Research	3,348
207	Leadership Council On Legal Diversity	3,348
208	Washingtonian Media Inc	3,348
209	World Affairs Council Of Charlotte	3,348
210	Imagine An Answer To Kids Brain Cancer	3,348
211	University Of Georgia	3,120
12	Oconee Medical Hospital Foundation	3,100
213	Together SC	3,100
14	Andersons Emergency Kitchen Inc	3,000
215	Catawba Riverkeeper Foundation Inc	3,000
16	Chronicle Media Group LLC Metrolina Nativa American Affiliata	3,000
217 218	Metrolina Native American Affiliate Mesais Master Owners Association Inc.	3,000
19	Mosaic Master Owners Association Inc Oconee Alliance Inc	3,000
20	Pops At The Post Inc	3,000
21	Rowan-Cabarrus Community College	3,000 3,000
22	The Foundation For Fort Mill Schools Inc	3,000
23	North Carolina Community Foundation Inc	2,933
24	Moore County Partners in Progress	2,625
25	Ecompanystore	2,602
26	Environmental Federation Of NC	2,595
27	National Veteran Business Development	2,537

Report the information specified below, in the order given for the respective income deduction and interest charges accounts. Provide a subheading for each account and a total for the account. Additional columns may be added if deemed appropriate with respect to any account.

- (a) Miscellaneous Amortization (Account 425) Describe the nature of items included in this account, the contra account charged, the total of amortization charges for the year, and the period of amortization.
- (b) Miscellaneous Income Deductions Report the nature, payee, and amount of other income deductions for the year as required by Accounts 426.1, Donations; 426.2, Life Insurance; 426.3, Penalties; 426.4, Expenditures for Certain Civic, Political and Related Activities; and 426.5, Other Deductions, of the Uniform System of Accounts. Amounts of less than
- \$1,000, may be grouped by classes within the above accounts if the number of items so grouped is shown. (c) Interest on Debt to Associated Companies (Account 430) - For each associated company to which interest on debt was incurred during the year, indicate the amount and interest rate respectively for (a) advances on notes, (b) advances on open account, (c) notes payable, (d) accounts payable, and (e) other debt, and total interest. Explain the nature of other debt on which interest was incurred during the year.
- (d) Other Interest Expense (Account 431) Report particulars (details) including the amount and interest rate for other interest charges incurred during the

Line No.	Item (a)	Amount (b)
228	Clean Hydrogen Future Coalition	2,511
229	Abbeville County Economic Development	2,500
230	Anderson County	2,500
231	Artspace Inc	2,500
232 233	Asheboro Randolph County Area Association For The Preservation Of The Eno River Valley, Inc	2,500
234	Burke Partnership For Economic Development	2,500
235	Central SC Alliance	2,500
236	Charlotte Meckenburg NAACP Branch	2,500 2,500
237	City Of York	2,500
238	Communities In Schools Of Charlotte-	2,500
239	Connect Powdersville	2,500
240	Durham Parks Foundation	2,500
241	Ebenezer Volunteer Fire Dept	2,500
242	Evening Post Publishing Newspaper Group	2,500
243	Friends Of The Nc State Museum Of Natural	2,500
244	Good Friends Charlotte	2,500
245	Greater Oconee Chamber Of Commerce	2,500
246	Haywood Electric Membership Corp	2,500
247	Hope Of Lancaster Inc	2,500
248	Lindsay Pettus Greenway	2,500
249	McDowell Economic Development	2,500
250	Meals On Wheels Of Greenville Inc	2,500
251	National Conference For Community And Justice	2,500
252	Natural Science Center Of Greensboro Inc	2,500
253	North Carolina Central University	2,500
254	North Carolina Literary And Historical Association	2,500
255	Our Daily Bread Inc	2,500
256 257	Pathways Community Center Inc	2,500
258	Right Moves For Youth Inc Robeson Community College Foundation	2,500
259	Rural Economic Development Center Inc	2,500
260	Rutherford County Economic Development	2,500
261	Sit-In Movement Inc	2,500 2,500
262	South Carolina Association Of Regional Councils	2,500
263	South Carolina State Conference NAACP	2,500
264	Spencer Partnership Inc	2,500
265	State Capitol Foundation Inc	2,500
266	Surry County Economic Development	2,500
267	Teach For America Inc	2,500
268	Town Of Kershaw	2,500
269	Transylvania Partnership Inc	2,500
270	Treescharlotte	2,500
271	Upstate SC Alliance	2,500
272	Wilkes Community College Foundation Inc	2,500
273	Wilkes County Economic Development	2,500
274	Greensboro Baseball LLC	2,400
275 276	McDowell County	2,350
276 277	Leadership North Carolina Professional Engineers Of North Carolina	2,338
277 278	Froressional Engineers Of North Carolina Family Promise Of Pickens County	2,250
278 279	Dominion Energy Services Inc	2,206
279 280	Henderson County Education Foundation	2,030
281	American Society Of Corporate Executives	2,025
282	Cherokee County Development Board	2,009 2,000
283	Cleveland County Alws Inc	2,000
284	Communities In Schools Of NC Inc	2,000

Report the information specified below, in the order given for the respective income deduction and interest charges accounts. Provide a subheading for each account and a total for the account. Additional columns may be added if deemed appropriate with respect to any account.

(a) Miscellaneous Amortization (Account 425) - Describe the nature of items included in this account, the contra account charged, the total of amortization charges for the year, and the period of amortization.

(b) Miscellaneous Income Deductions - Report the nature. payee, and amount of other income deductions for the year as required by Accounts 426.1, Donations; 426.2, Life Insurance; 426.3, Penalties; 426.4, Expenditures for Certain Civic, Political and Related Activities; and 426.5, Other Deductions. of the Uniform System of Accounts. Amounts of less than

\$1,000, may be grouped by classes within the above accounts if the number of items so grouped is shown. (c) Interest on Debt to Associated Companies (Account 430) - For each associated company to which interest on debt was incurred during the year, indicate the amount and interest rate respectively for (a) advances on notes, (b) advances on open account, (c) notes payable, (d) accounts payable, and (e) other debt, and total interest. Explain the nature of other debt on which interest was incurred during the year. (d) Other Interest Expense (Account 431) - Report

particulars (details) including the amount and interest rate for other interest charges incurred during the

	Line No.	ltem (a)	Amount (b)
t	285	Hodges-Cokesbury Fire And Rescue	2,000
ı	286	Livingstone College	2,000
		Macon County Heritage Center	2,000
١	288	Mountain Bizcapital Inc	2,000
ı	289	Nantahala Gorge Association	2,000
ł	290	Piedmont Emergency Relief Center	2,000
1	291	Roper Mountain Science Center Association	2,000
١	292	Rotary Of Bryson City	2,000
ı	293	Stokes County Arts Council Inc	2,000
1	294	The Cove Group	2,000
ı		Town Of Wingate	2,000
ı		Transylvania Community Arts Council	2,000
ı		Utility Economic Development Association	2,000
ı		Indiana Latino Expo	1,916
ı		South Carolina Council On Competitiveness	1,875
ı		The Dunstan Group	1,872
L		Durham Bulls Baseball Club Inc	1,872
ı		Cherry Bekaert And Holland LLP Trees SC	1,754
ı		Cushman & Wakefield Us Inc	1,750
ı		Utility Broadband Alliance Inc	1,700
ı		Hortons Kids Inc	1,700
ı		Mayo Clinic	1,674
		Motisco Limited	1,674
	309	The Keystone Center	1,674
		Megs House	1,674
1	311	Charlotte Pride Inc	1,640 1,552
		Mecklenburg County Bar	1,523
ı	313	Artsplus	1,500
ı		Cleveland County Schools	1,500
ı	315	East Stokes Outreach Ministry	1,500
ı	316	El Centro Hispano Inc	1,500
ı		Foundation For Carolinas	1,500
ı	318	Fort Mill Economic Partners Inc	1,500
ı	319	Graham Revitalization Economic	1,500
ı	320	Greenwood Performing Arts Inc	1,500
ı	321	Hubert Smith	1,500
ı	322	Latin American Chamber Of Commerce Of Charlotte	1,500
1	323	Lenoir Rhyne University	1,500
ı		Mountain Projects Inc	1,500
		Nc Urban Forest Council	1,500
1		North Carolina A & T S	1,500
1		Oconee County Habitat For Humanity	1,500
1		River Hills Lake Wylie Lions Charities	1,500
1		South Carolina Farm Bureau Land Trust	1,500
ı		Southwestern Community College Spartanburg Community College Foundation	1,500
ı		Stecoah Valley Arts Crafts Educational	1,500
ı		The Echo Foundation	1,500 1,500
ı		The Open Door House	1,500
ı		Dan River Basin Association	1,485
ı		Charlotte Dragon Boat Association	1,475
ı		American Legion Auxiliary	1,360
ı		India Association Of Charlotte	1,341
ı		United Tribes Of North Carolina	1,339
ı		South Carolina Farm Bureau Federation	1,325
L		Abstract Designs LLC	1,297

Report the information specified below, in the order given for the respective income deduction and interest charges accounts. Provide a subheading for each account and a total for the account. Additional columns may be added if deemed appropriate with respect to any account.

- (a) Miscellaneous Amortization (Account 425) Describe the nature of items included in this account, the contra account charged, the total of amortization charges for the year, and the period of amortization.
- (b) Miscellaneous Income Deductions Report the nature, payee, and amount of other income deductions for the year as required by Accounts 426.1, Donations; 426.2, Life Insurance; 426.3, Penalties; 426.4, Expenditures for Certain Civic, Political and Related Activities; and 426.5, Other Deductions. of the Uniform System of Accounts. Amounts of less than
- \$1,000, may be grouped by classes within the above accounts if the number of items so grouped is shown. (c) Interest on Debt to Associated Companies (Account 430) - For each associated company to which interest on debt was incurred during the year, indicate the amount and interest rate respectively for (a) advances on notes, (b) advances on open account, (c) notes payable, (d) accounts payable, and (e) other debt, and total interest. Explain the nature of other debt on which interest was incurred during the year.
- (d) Other Interest Expense (Account 431) Report particulars (details) including the amount and interest rate for other interest charges incurred during the vear.

Line No.	Item (a)	Amount (b)
342	Land Of Sky Regional Council	1,250
343	Leadership Triangle Inc	1,250
344	North Carolina General Assembly	1,250
345	North Carolina Museum Of History Foundation	1,250
346	Caldwell County Chamber Of Commerce	1,200
347	Friends Of Great Smoky Mountains	1,200
348	Town Of Highlands	1,200
349	United States Power Squadron	1,200
350	Next Sports & Entertainment LLC	1,125
351	North Carolina Department Of Commerce	1,064
352	Fishmaster Guide Service Inc	1,037
353	The Leadership Council On Legal	1,004
354	Alexander County Economic Development	1,000
355	Anderson Free Clinic Inc	1,000
356	Anderson Lights Of Hope	1,000
357 358	Anderson-Oconee-Pickens Business Barbara Black	1,000
359		1,000
360	Big Brothers Big Sisters Of Central Carolinas Blue Ridge Community College Educational	1,000
361	Boys & Girls Clubs Of Greater Gaston Inc	1,000
362	Cabarrus County NAACP	1,000
363	Carolina Show Ski Team	1,000
364	Carolinas Air Pollution Control Association	1,000
365	Central Carolina Tech College Foundation	1,000
366	Children & Family Resource Center	1,000 1,000
367	City Of Archdale	1,000
368	City Of Reidsville	1,000
369	Connect Lake Greenwood Inc	1,000
370	Connie Maxwell Childrens Home	1,000
371	Conserving Carolina	1,000
372	Daniel-Edwards Band Boosters	1,000
373	Dixie High School Foundation Inc	1,000
374	Durham Literacy Center Inc	1,000
375	Durham Public Schools Foundation	1,000
376	First Flight Alliance	1,000
377	Fort Mill School District #4 Of York County South Carolina	1,000
378	Fresh Start Transitional Project	1,000
379	Friends Of The Anderson County Museum	1,000
380	Friends Of The Reedy River Inc	1,000
381	Guilford Education Alliance	1,000
382	Heart Math Tutoring	1,000
383	Historic Preservation Society Of Durham	1,000
384	Humane Society Of Greenwood	1,000
385 386	Isothermal Community College	1,000
387	Leadership Winston-Salem Oconee Humane Society	1,000
388	Oconee numane Society Orange County Arts Alliance	1,000
389	Our Communities Of Northwest Stokes	1,000 1,000
390	Our Minds Our Voices	1,000
391	Palmetto Council Inc Boy Scouts Of America	1,000
392	Pickens County Branch NAACP	1,000
393	Piedmont Environmental Alliance Inc	1,000
394	Piedmont Technical College Foundation	1,000
395	Roosevelt Community Watch	1,000
396	Rutherford County Arts Council Inc	1,000
397	Rutherford County Schools Education	1,000
398	Senior Services Inc	1,000

Report the information specified below, in the order given for the respective income deduction and interest charges accounts. Provide a subheading for each account and a total for the account. Additional columns may be added if deemed appropriate with respect to any account.

(a) Miscellaneous Amortization (Account 425) - Describe the nature of items included in this account, the contra account charged, the total of amortization charges for the year, and the period of amortization.

(b) Miscellaneous Income Deductions - Report the nature. payee, and amount of other income deductions for the year as required by Accounts 426.1, Donations; 426.2, Life Insurance; 426.3, Penalties; 426.4, Expenditures for Certain Civic, Political and Related Activities; and 426.5, Other Deductions, of the Uniform System of Accounts. Amounts of less than

\$1,000, may be grouped by classes within the above accounts if the number of items so grouped is shown. (c) Interest on Debt to Associated Companies (Account 430) - For each associated company to which interest on debt was incurred during the year, indicate the amount and interest rate respectively for (a) advances on notes, (b) advances on open account, (c) notes payable, (d) accounts payable, and (e) other debt, and total interest. Explain the nature of other debt on which interest was incurred during the year. (d) Other Interest Expense (Account 431) - Report

particulars (details) including the amount and interest rate for other interest charges incurred during the vear.

Line No.	Item (a)	Amount (b)		
	outh Carolina Peach Festival Inc	\$	1,000	
	outhwestern NC Planning & Econ Development Commission		1,000	
401 St	tanly County		1,000	
402 St	tokes Partnership For Children		1,000	
	unsystem Development Corporation		1,000	
	he Arras Foundation		1,000	
	he Arts Center		1,000	
	he Dream Center Of Pickens County		1,000	
	he Emily Krzyzewski Family Life Center		1,000	
	he Salvation Army		1,000	
	he Winston-Salem Foundation		1,000	
	own Of Cleveland		1,000	
	ranquility Point		1,000	
	riangle Land Conservancy		1,000	
	ri-County Community College Foundation		1,000	
	nited Way Of Lancaster County		1,000	
	nited Way Of Pickens County		1,000	
	pper Palmetto YMCA		1,000	
	/ebb Squared		1,000	
	adkin Valley Broadcasting Corporation		1,000	
419				
420				
421				
422				
423				
424				
425				
426				
427				
428	1 A4 AAA (1992 Y)			
	ems under \$1,000 (232 items)		71,569	
	iscellaneous (6 items)		134,930	
	hareholder Contributions (1 item)		8,000,000	
432 BF 433	PM Sharing - SC		569,119	
	otal Account 426.1		45 404 500	
435	otal Account 420.1	\$	15,124,500	
	26.2 - Life Insurance Expense			
437 Lif	fe Insurance Benefits	\$		
438	is instrained benefits	Ψ	•	
	otal Account 426.2	\$	-	
440				
	26.3 - Penalties			
	ERC Reliability Corporation	\$	12,110	
443	,	Ť	12,110	
	otal Account 426.3	\$	12,110	
445		т.		
446 <u>42</u>	26.4 - Expenditures for Certain Civic, Political & Related Activities			
447 Mi	iscellaneous Legislative Matters			
448	Governmental Affairs .	\$	1,170,998	
449	Corporate Public Affairs	•	1,022,951	
450	Allocated		3,569,528	
451	Facilities Leases		299,319	
452	Stock Compensation		791,767	
453			. 0 1,1 01	
700				

1. Report particulars (details) of regulatory commission expenses incurred 2. Report in columns (b) and (c) only the current year's expenses that are not during the current year (or incurred in previous years, if being amortized) relating deferred and the current year's amortization of amounts deferred in previous to formal cases before a regulatory body, or cases in which such a body was a years.

—							
Line No.	Description (Furnish name of regulatory commission or body, the docket or case number, and a description of the case.) (a)	1	ssessed by Regulatory Commission (b)	Expenses of Uti (c)		otal Expenses for Current Year (b) + (c) (d)	Deferred in Account 182.3 at Beg. Of Year (e)
3 4 5 6 7 8 9	North Carolina Utilities Commission; NCUC Regulatory Fee- Electric Docket E-7, Sub 989 (2011 rate case amort) Docket E-7, Sub 1029 (2013 rate case amort) Docket E-7, Sub 1146 (2016 rate case) Docket M-100, Sub 142 (Deferral) / Docket E-7, Sub 1146 (Amort) Docket E-7, Sub 1214 (2018 rate case amort) Docket E-7 Sub 1214 2019 / Docket E-7 Sub 1276 2021 (Rate Case Expe	s nses)	7,579,988	829,8 555,4 801,0	12	7,579,988 - - 829,826 555,412 801,000	(31,161 31,162 3,641,712 959,601 2,118,774
12 13	Subtotal-North Carolina Utilities Commission	 \$	7,579,988	\$ 2,186,2	38 \$	9,766,226	\$ 6,720,088
14		† -	1,010,000	2,100,2	~ 	, 3,100,220	Ψ 0,720,000
18 19 20 21 22 23 24 25 26	The Public Service Commission Of South Carolina; SC PSC Fees Docket 2009-226-E Docket 2011-271-E Docket 2013-59-E Docket 2018-319-E	\$	3,685,221	10,1 15,9 5,0 267,7	45 00	3,685,221 10,133 15,945 5,000 267,795	120,106 291,483 633,331 379,377
27 28		İ					
29	Subtotal - The Public Service Commission of South Carolina	\$	3,685,221	\$ 298,8	73 \$	3,984,094	\$ 1,424,297
30 31 32 33 34 35 36 37 38 39 40 41 42 43	Federal Energy Regulatory Commission: FERC Order 472 Annual Charges	\$	4,366,604	\$ -	\$	4,366,604	-
44	Subtotal - Federal Energy Regulatory Commission	\$	4,366,604	\$	- \$	4,366,604	
53 54 55 56	Misc, Legal Expenses; Transmission Distribution Production Other	\$	140 12,722 167,657 (92,710)		\$	12,722 167,657 (92,710)	
57 58		\$	87,809	\$	- \$	87,809	
59 60 61 62 63	TOTAL	\$	16 740 622	2.405.4	44 8	40 204 700	0.443.00
04	IOIAL	<u>φ</u>	15,719,622	\$ 2,485,1	11 \$	18,204,733	\$ 8,144,385

ACCEPTED FOR PROCESSING - 2024 May 1 3:28 PM - SCPSC - ND-2021-5-EG - Page 115 of 118

REGULATORY COMMISSION EXPENSES (Continued)

- Show in column (k) any expenses incurred in prior years which are being amortized. List in column (a) the period of amortization.
- 5. Minor items (less than \$25,000) may be grouped.
- 4. List in columns (f),(g),and(h) expenses incurred during year which were charged currently to income, plant or Elect.

	EXPENSES INCURR	ED DURING YEAR		AMORTIZED D			
Department (f)	CHARGED CURRENT Account No. (g)	Amount (h)	Deferred to Account 182.3 (i)	Contra Account	Amount (k)	Deferred in Account 182.3, End of Year (I)	Line No.
Electric Electric Electric Electric Electric Electric	928 182 182 182 182 928 182	\$ 7,579,988 - - - - -	- - - 118,958 18,038,153	928 928 928	- 829,826 555,412 801,000 -	(31,161) 31,162 2,811,886 523,147 1,317,774 18,038,153	4 5 6 7 8 9 10
		\$ 7,579,988	\$ 18,157,111			\$ 22,690,961	12 13 14
Electric Electric Electric Electric Electric	928 182 182 182 182	\$ 3,685,221 - - - -	- - - -	928 928 928 928	10,133 15,945 5,000 267,795	109,973 275,538 628,331 111,582	15 16 17 18 19 20 21 22 23 24 25 26 27
		\$ 3,685,221	\$ -			\$ 1,125,424	28 29
Electric	928	\$ 4,366,604					30 31 32 33 34 35 36 37 38 39 40 41 42 43
		\$ 4,366,604	\$ -			-	44 45
Electric Electric Electric Electric	928 928 928 928	\$ 140 12,722 167,657 (92,710) \$ 87,809	\$ -				46 47 48 49 50 51 52 53 54 55 56 57 58
·				,			59 60 61 62
	-	\$ 15,719,622	\$ 18,157,111		\$ 2,485,111	\$_ 23,816,385	63 64

ACCEPTED FOR PROCESSING - 2024 May 1 3:28 PM - SCPSC - ND-2021-5-EG - Page 116 of 118

